# DAILY ACCOUNTS

THE REAL CONCENTRATION OF THE REAL STREET

# 1881.

# DEPUTY GOVERNOR.

Permanent Investments.

	Vermanent Investments						
	Rate.	Purchased	Renewed	•			Paid off, a Sold.
February	b Rotherham & Local Board of Health 4 Driningham Corporation Stock 19 31/2 10 Treasway Bills 3	486 365	87000	Janary 1	East Indian Railway City Bonds de	41/4	250 000
	nt'+ i golls 3	1476 000		1	City Bonds	31/2	70400
	" Victoria Worlds (220.000) @ 100/4 6	21275				4/2	1000
	15 India 31/2 % stock (£100.000) @ 1025/ 31/2	102 313			Metropolitan Board of Works	2+1/2	3333
	Lucensland Bonds 10.000 @ 105/4 b	10 537			Rotherham to Board of Health	41/2	8000
	16 Indra 31/2 % Stock 200.000 @ 102/4 31/2	204 500			Instrees of Country of Leicester	12/2	383
	25 India Infaced Paper @ 90% to 91 4/2	190 697		\$	Marchester Corporation	1+/4	7500
11 0	28 Do. 7 Treasury Bills 23/8	18 497			Swansea Corporation	4-1/4+	5270
March	7 Jreasny Bills 2%	1075 000		February 10	Canada Government Bonds (£104.000)	4	107348
	12 Ransgate improvement Domm's 4/4	26 000		19	Exchequer Bonds	2 1/2	1000000
	16 Victoria 6% Bonds, 1883 (\$15.000) 100 4	16066		2.5	banada 4% Gov. Bonds ( 80 000)	4	82 500
April	5 Canada Guard Bonds (250.000)20 113 4	56 306	:	28	bity bonds		18 000
	8 Metropolitan 3% Scrip @ 95% to 95% 3	20 719		March 5	Thames Embankment Bonds	33/4	43 900
	2 India 31/2 70 Scrip (fully paid) @ 1027/2 31/2	205 750		2.5	City Bonds	41/2	1250
	3 Consols (\$220.000) @ 100% 3	221725		28	Bristol Local Board of Health	.,	2 2 3 3
	. Canada Guar? Bonds (2,100.000) ampto 4	113262		29	Lincoln Local Board of Health	11	643
	19 Consols (transferred from Issue Dept) 3	899373		30	Exchequer Bonds	21/2	500 000
	21 Nottingham Corporation Stock (£ 250.000) 3	211 352		April 5	City Bonds	31/2	277 000
	25 New 3% (£75.000) @995/2 3	74 766			Metropolitan Board of Works	1+1/2	3333
1.	" Reduced 3% (£20.000) (2 " 3	19937		16	Cape of Good Hope Debentives (drawn)	4-1/2	1900
	26 d. (\$ 30.000) @ " 3	29906			City Bonds, Ja Comments of Servers	4/2	1875
	" New 3% (£125.000) @ " 3	124 859			New 3% transferred to Issue Defet (£895.000 @ 99)	3	886050
	" Canada Guard Bonds (\$55.000)@114/ @115 4	b3159			Reduced 3% (L'171. 033 e 99)		763323
-	27 New 3% (\$100.000) \$50 000@ Mar 3	100125			Southampton Local Board of Health	1+1/2	1555
	28 d? (\$ 50.000) @ par .3	50031		May 10	Treasury Bills	3 1	416 000
	29 d° (\$ 50.000) @ 100/4 3	50156					//
E	" Reduced 3% (£100.000) @ " 3	100 313					
May	3 do ( 86 000) @ " 3	86269		4	the second se		/
1	1 Cast Mest India Docks 33/4		100 000		and the second sec		/
	5 New 3% (\$ 100 000) (25000 100 1/2 3	100 531					/
E. I.I.	" Metropolitan Scrip ( Instalment) "						
	10 Treasury Bills 13/4						
	" Birmingham borporation Stockstory's 3/2	30 656					/
	. India Infaced Paper (At 300 000@ 913/4 4/2					/	
1110		2 1 1 1 1 1	187 000				5 515 506
1		7 710 215	101000		The second se		5 512 796
Ser and			and the second second				-
							March 1 and

Permanent

Investments

				man			V NOCSTMENTS					
		Securities	Securities Rate Purchased Renewed Securities					Securities	Rale	Paid off or Sold		
1881		The set of a		1000				180.	Be Co C			
. 1		Biningh forward	5.1	1 710	215	187 0	000	1881	Fristol borporation	,	5 512 796	
study	15	Bruingham borp " Itock ( £ 20 000) Do. 01021/8 ( 50 000)	5/2	20	438			May 16	Mistol Dorporation	4/2		
	• -	Victoria Gov! Bonds 01087/ (100 000)		51	-			1	nor a ne		1.50	
							•		Treasury Bells	2.3/8		
	13	De @ 104/14 ( 100 000)	4	104	1				Touthampton Local Board of Health	.5	686	
		India Sufaced Japer (Regoooo)		20	825				Bristol Urban Samtary Authority	4/4		
		India 3/2% Stock (2 25 000)	2/2	83	117			30	Dambian quaranteed Bonds	4	6 600	
		Victoria Gov! Bonds ( 10000)	0/2	20	031			J. D. ".	Metropolitan Board of Works	4/2	3 3 3 3 3	
		Metropolitan 3% Scrip ( 100 000)	-		275			J	Main Dramage Bonds	33/4	311 000	
	14	India Surfaced Take (Reve and and	11%	44	615				Huddersfield Corporation	4 1/4	20 000	
	16	India Infaced Paper (\$10 00 000) D. 29134 ( 100 000)	-1/2	92	239			1	bety Bonds	3/2	10 000	
	17	New £ 2/2 perbeuts (£ 100 000)	2%		313			9	Ristol Corporation	41/4	75 000 630	
-	18	Bonness Harbour Delo (273008@104)	4		928			1	in the start of the carrier	4/4	000	
lune		Nothingham borp Scrip @ 903/8 (25.000-15% to pay)			859						/	
		De payment in full			606						/	
		Leeds borp Stock @ 110/2 (5000)	4		528							
	3	India 3/2% Stock (@ 103 exdert! (200 000)	3/2					X-			/	
		Treasury Bills (3 months @ Eqq. 12 ):			000						/	
		Metropolitan 3% Scrip @ 44/4 (200 000-55% topa			500		1			-/		
	10	beylow Bonds @ 1047/4 (25000)	4	2.6	219							
		Victoria Gort Bonds @ 1093/4 (100 000)		109	875							
	11	Exchequer Bills				49 5	100	10				
		beylon Bonds @ 1043/4 (bo 000)		62	925						-	
		Victoria Gov! Bonds @ 1093/4 (40 000)	4/2	43	950							
		heeds borp Stock @ 110 1/2 (31 900)		35	209		- 1					
		India 3/2 0 Stock @ 1023/4 (200 000)		205	500							
	29	South Australian Bonds @ In 3.9 (54 000)	6	68								
	"	Jurkich Guard Bonds @ 106 (1200)	4		273							
		India 3/2 % Stock @ 103/2 nett (100 000)		103			-	A				
0		Leeds Corpu Stock @ 100 esdiv! (20 000)		20	012							
July		Bristol Sanitary Authority for 30 years	4	20	000							
			3	80	000							
	8	Treasury Bills (3 months @ £99.12.7) &	1.9.8	357	000							
	11	D. (6 " @ 99"2"7)	13/4	525	000			the second second				
				10 597	418	236 2	00				1017 827	
	- 1	and the second se			and the state	and the second of		and the second s	and the second se		and the second s	

Bank of England Archive (C1/29)

		pern	rament		2	Investments.		
	Securities	Rate	Purchased	Renewed		Securities	Rate	Paid off or sold!
1881	Prot forward		10 597 418	236 200	1881	Pro! forward		7 017 829
	+ India mfaced Paper @ 95 (AP 12 00 000)	-				Bristol Weban Samitary Authority	4	
	Non 1 2 @ 94 18 ( 1 00 000)				20	Aletropolitan Board of Norks	4/2	
	8 Now 2/2 % @ 87 5/8 (£ 130 000)					Liverpool Corporation	2	20 000
7	9 Prinidad Gov" Bondo @ 1015/8 (£100.000) 8 City Bondo @ 98 .5/- (£22.000)	31/4	26 625			Bristol Urban Sanitary Authority	1+1/4	
		~ *		1		Bristol Corporation	41/2	
August 5	9 Jouth Australian Bonds @ 1193/8 (\$41 bos 2 Do: @ @ 102:18/- (100.00	14	103025			Dreasury Bills	13/4	1476000
	" Trinidad you" Bonds 75% on \$100.000 -					Liverport Corporation 31/2 % Stock (\$ 20.000 @ 103%)	31/2	20 125
							4/4.	11 387
1	3 Ceylon 4 To Scrip fully paid @ 1035/8 O Treaswry Bills 3 months @ £ 99 "]"	6 21/2	556000		Septe: 7	Swansea Corporation Treaswry Bills	1:12/-	106000
2 2	2 Birmincham Corporation Stock	31/2	20125		. 9	mistol borporation	41/2	
September	2 Brinningham Corporation Stock £20.000 @ 100 %/16 15 D. (@ 99 %/16 (10 000)	.,	9915		15	Liverpool borporation (£10000 @1023/4)	3/2	10 275
3	20 2: @qq <sup>3</sup> /4 (8000)		7980			Sevansea Corporation	4-1/4	20000
October 1	6 Metrop" Board of Works (Instalm" on Scrip)	3	80000	1	23	Thames Embarkment Bonds	33/4	45100
	1 0				30	Liverpool Corporation (£4000 @ 102 1/8 }	31/2	8220
				/	. "	Liverpool Corporation (£4000 @ 102 1/8) City Bonds	1+1/2	1250
					och.	mehrop" Board of Works	7	4800
				/	3	The of Man Harbour	4	10000
				/		- City Bonds	4/4	27100
				/		Treasury Bells	1/2	357 000
			/		13	Consols (£50.000 @ 98 1/4)	3	49344
			/		14	$d! (\pounds 100.000 \odot q 8^{3/4})$		98688
		-	. /			Comments of Servers	41/2	1875
					19	diverpool borp. (20 000 @ 102/2)	3/2	20 487
					7	n. do. (10 000 @ 102/2)	.,	10 244
			/			Bernungham borp. (10 000@ 99.5/8)	**	9 956
						Son Brightonde Ry Deb. Stock (10.000 @ 122)	41/2	12175
						Lancashire & yorkshire Ry Deb Stock (10.000 @ 112/2)	4	11225
		1				Great Western Ry Deb. Stock (20.000 @ 113)	"	22 550
						Midland Ry Deb. Stock (10.000@1123/4)	к.	11 250
		-	1 100 -			Lon. North Western Ry, Deb. Stock (20.000 @ 1131/2)		22 650
						De (10.000 @ 113 <sup>3</sup> /4)	"	11 3 50
		-				South Australian you! Bonds (10.000 @ 991/4)	"	9912
		-	11890 683	236 200	A	De (3.000 @ 99/8)	17	2970
					Serie			9466563
		-	and the second second				-	

a have a	Germanent	Investments	
Rad			Rate Paid off or Sold.
1881. Brought forward Decr. 29 Birmingham Corporation Stock, £15,000099 37		1881. Octr. 28 Victoria Gov! Bonds (± 5.000 @ par) " d? (20.000 " 100/4)	q 466 563 4 4 qq4 " 20025 " 13016
		"New South Wales Bonds (13.000 " 1001/4) Nov. 3 Consols (£ 100.000 @ 99.78) 10 Treasway Bills 14 Bristol Corporation	$\begin{array}{cccccccccccccccccccccccccccccccccccc$
		15 Straits Settlements Bonds 17 Bristol Urban Sanitary Authority 30 East India Bonds Deck 2 Metropolitan Board of Works	41/4 500 4 259 000 41/2 2000 5 703
		12 Southampton Local Board 20 Belfast Corporation 21 Bristol Urban Sanitary Authority 23 Metropolitan Board of Works	$\begin{array}{cccccccccccccccccccccccccccccccccccc$
		29 Liverpool Corporation Stock ± 15000 @ 101.18.9 31 Danubian Guaranteed Bonds . Metropolitan Board of Works	4 6 200 41/2 3 3 3 3 10 5 6 1 6 6 5
	11 9 0 5 5 3 3 2 3 6 200		

	1881	1882	1883	1884	1885	1886	Jotal	Railway Bonds	Rate
East Indian		5 1 1	157				668	East Indian Railway	41/1
Eastern Bengal				158		250	408		-
Great Eastern		100	100	190			390	·	
Kelvin Valley			30				30		
London South Western					100	,	100		
Madras		20					20.		
Met" + J. John's Wood		23	48				71	Metropolitan St John's Wood	4
South Eastern			75	120			195	Metropolitan St. John's Wood Great Eastern East Indian	ŀ, 11
Jaff Vale				4.9		•	49	Madras	11
					~				
							-		-
			151						
		654	410	517	100	250	1931		

1881. due Amount 1/4 250 000 1 January Paid 1/1/81. 1882. 22 820 15 January 100 000 13 March 511 400 12 July 20 000 1 " 654 220

		1883			1885.						
Railway Bonds	Rate.	Amount	due	a stand and a stand and a	Railway Bonds.		Amount.				
Metropolitan * St. John's Wood East Indian South Eastern Kelvin Valley Great Eastern	4 " 3 <sup>3</sup> /4 /4	47 780 157 000 75 000 30 000	19 March 25 April 11 Nov	409 780	London & South Western	3 3/4	100 000	30 June			
Great Eastern Jaff Vale Great Eastern de South Eastern Great Eastern de Eastern Bengal de	4	49 400 70 000 10 000 120 000 70 000 30 000 150 000	3 " 10 " 1 March	517 400	Eastern Bengal	4	<u>1886.</u> 250000	reduly			

				-	A second a	Summary of Railwa	n S
					1		du
				·			189
							18
							180
					· // ·	A	189
							180
							180
Railway Debenture Stocks (irredeemable)							
Caledonian	4	40	000				-1
Cormvall	4/2	10			and the state of the	Debenture Stocks	
Furness	4	100					
Glasgow & South Western	4	115					
Great Eastern	4	10					-
dº.	4/2	. 35					
Great Western	4	210			a sugar of the second second		na
Lourcashire + Yorkshire	4	75					
London, Brighton & Coast	4/2	-			and a second and a second second	Debenturies	-
London & Blackwall	4 1/4	120					33
London "North Western	4	290					4
London & South Western	4	180					4
Manchester Sheff & Lincolnske	4 1/2	200		and the second second			
Metropolitan	4	190		and the second second	and a second as here	Debenture Stocks	4
Midland	4	160		2	-		4
North British	4	145					4
d.	41/4	10					
North Eastern	4	250				Y	
North Staffordshire	4 1/4	402			2.548.000		
Other Birmingham Canal Navig"	4	150	000				

Securities. Lue. 881 882 654 220 883 409 780 884 517 400 885 100 000 886 250 000 2548000 4,499 400 ate. 33/4 175 000 4 1756 400 41/4 4 1771000 41/4 532000 41/2 245000 4 479 400

				Ň.	•			
		1881					1882	
Redeemable Securities excepting Railway.	Rate	Amount	Due			Rate.	Amount.	Due.
Borough of Manchester	4 1/4	7500	1 January	paid 8/1/81	Canada Gov! Bonds	6	1 100	1 January
City Bonds 2.	41/2	+ 000	1 4	Chaid Vila.	City Bonds	4	4 500	
	31/2	70 400	1 "	fraid 1/1/81.	East West India Docks	£1.15	100 000	4 "
Rotherham & Local B. f Health	2 41/2	95 000	5 "	€ 8000 paid 6/1/81 37000 renewed for 5years @ 4+%.	London D' Katharine Docks	33/4	100 000 525 000 50 000	12 "
Iwansea Corporation	41/4			paid 20/1/81.	Swansea Corporation	41/4	5 270	
Eschequer Bonds	21/2	+ 000 000	19 February	paid 19/2/81.	City Bonds	31/2	76 000	25 "
Cety Bonds	4		-28 "	Jaid 28/2/81.	City Bonds d?	"	24 000	30 "
Exchequer Bonds		-500 000		Jaid 30/3/81	Exchequer Bills	21/2	665000	11 March
City Bonds	31/2	-277 000	5 April	Jaid 5/4/81.	So Staffordshire Mines Drainage	5	10 000	
East West India Docks Exchequer Bills Treasury Bills	41/4	100 000	1 May	Revewed for 5 years (2) 33/4.	Ceylon Govt Bonds		2 500	
Eachequer Bills	21/2	-49 200	- 11 June	Revended for 5 years		4	500	25 ,
Commissioners of Servers (advance	4	50 000	26 Deer	Part 1/0/80 off	Bonningham Canal Navy	"), 11	50 000	30 June
Huddersfield Corporation	41/4		- i July	Aqueiv 6 months & 4%	City Bonds Severs (Idvance) Birmingham Canal Navy" City Bonds	"	50000	1 July
City Bonds	31/2	10 000	1 .	Jaid 2/1/81	Huddersfield Corporation	41/4	20 000	
de.	"	- 75 000	- 5 "	Paid 5/1/81		41/2	2100	
d°.		-22 000		Paid 28/7/81.	City Bonds de	31/2	200000	
Liverpool Corporation	1 3/4	-20 000	1 August	Paid 3/8/81. Paid 10/ 8/81.	Swansea Corporation	4 1/4		22 August
Juansea Corporation	41/4	-11 387	22 September	Said 23/8/81. Paid 7/9/81.	do.	"		8 September
Swansea Corporation Swansed & borporation	4 /4	-20 000	- 8 September	Paid 20/9/81	Gas Light + Coke Co:	4	60 000	11 "
City Bonds East India Bonds	£1"10."	-24 100	5 October	Said 5/10/81. Jaid 8/10/81	sle of Man Harbour	" -		15 November
East India Bonds	1.		30 November	Said 30/11/81	Belfast Corporation	41/2	11 000	21 December
Belfast Corporation	21/2 /2	-11 000	21 December	Paid 20/12/81.	Danubian Guard Bonds	4	11 700	final drawing 31 December
			to Opin president	The first the	Ø			(31 December
			and the second sec	50.000				
			-					
		151						
				1				
				1				
		1						
				1				
				10				

Paid 3/10/81

2 010 057


	18	83.	1			
Rate.	Amoi	mt.	Due.			Rat
41/4	5	270	16 January	and an and and and and and and and and a	Swansea Corporation	4%
"1	50	000	15 February		River Type Commissioners	"
4				and and and and and and and and	Borough of Liverpool	4
				Pard 3/10/81		4
n			0			"
4/4						3
					do.	"
				in the second second	India Debentivies	4
				and the second sec	Swansea Corporation	4
		-	0		Victoria Gov! Bonds	6
			0	1	East "West India Docks	33
	1					"
				488 857	0	4
						4
						6
	4 1/4 " " " " " " " " " " " " " " " " " "	Rate. Amor 4/4 5 50 4 30 4 30 4 30 4 30 4 30 4 30 4 30 4 50 4 50 4 50 6 59 3 <sup>3</sup> /4 100	$\begin{array}{cccccccccccccccccccccccccccccccccccc$	Rate. Amount. Due. 4/4 5 270 Ibdanuary 50000 15 February 4 30000 bMarch 4 30000 bMarch 12b000 1 July 4/4 20000 1 4/4 20000 1 4 50000 12 4 50000 12 4 50000 12 4 11 387 22 August 4/4 11 387 22 August 59 200 1 October 33/4 100 000 5	Rate. Amount. Due. 4/4 5 270 Ibdonuary 50 000 15 February 4 30 000 b March 4 30 000 b March 12b 000 1 Inly 4/4 20 000 1 " 4 50 000 12 " 4 50 000 12 " 4 50 000 12 " 5 2 July 1 2 b 000 5 "	Pate. Amount. Due. 4/4 5 270 16 danuary 50 000 15 February 4 30 000 6 March 4 323 18 May 12b 000 1 July 4 50 000 1 . 4 50 000 5 . 6 59 200 1 October 3 % 100 000 5 . A 20 000 0 5 . A 20 0 0 0 0 0 0 0 0 0 0 0 0 0 0 0 0 0 0

· de


1884. Due. Amount. rte. 1/4 5 270 50 000 L+ L+/4+ 20 000 20 000 200 000 " 33/4 50 000 75 000 1 100 000 41/4 20 000 30 000 6 3<sup>3</sup>/4+ 25 000 15 000 Jaid 3/10/81 1 626 270 3 000 t 41/2 11 000 5 000 6

Repayable after 1885. 1885 Due. Rate. Amount. Due. Rate. Amount. Svy H. C. Lippincott's Montgage Skotherham higuberworth B. of Vedeth Swamse a Corporation East fleet India Docks City Bonds 3 000 1 January Canada Yout Bonds 16 000 87 678 5 Jan: 1886 15 678 12 April 1886 5 4 4/4 33/4 31/2 Iwansea Corporation 4/4 5 270 16 . 50 000 1 April River Inne Commissioners 9 000 11 May 11 Sheffield Corporation 16 800 1 mil de. Excheques Bills 50 000 17 4 Isle of Man Harbow Part 3/10/81 4 333 18 May 24 500 1 July " Belfast Corporation Jamaica Gran Debentures 11 600 1 June 41/2 11 000 21 Decr East West India Docks Isle of Man Harbow 33/4 30 000 10 4 4 333 18 May 1887 Said 3/10/81 City Bonds Burningham Canal Nowig" 31/2 50 000 30 " 17 000 1 July Iwansea Corporation 4 322 8 Jeht. de 4/4 " 55 200.5 " Blackbron Corporation Victoria Gov! Bonds b 15 800 1 Oct 4/4 100 000 29 Dec. Belfast Corporation Belfast Corporation 4/2 11 000 21 Dect. 4/2 11 000 21 New yealand guar? Bonds Queensland Gov! Bondo 6 235992 5 000 4 149 200 1 Vanuary 1888 Ramsgate Local Board 4/4 190 000 23 " New Brunswick Bonds Belfast Corporation 6 22 000 28 mly 4/2 11 000 21 Deet New Brunswick Bonds 6 1 500 1January 1889 New South Wales you! Bonds 5 500 1 mly Belfast Corporation 4/2 11 000 21 Dech 11 000 21 " "1 1890 Bowness Farbour Dille. New Jorth Wales Jov! Bonds Belfast Corporation Jouth Australian Bonds Snalia, Engaced Saper Fouth Australian Bonds Belfast Corporation 11 000 21 73 008 15 illay 1891 1 500 Ivanuel 1892 2 000 Ivanuel 1892 450 4/2 11 000 21 Alch 4 1/2 R+ 2 500 1 Jauly 1893 54000 6 500 1 July 11 000 21 dec. 4/2£ Victoria Govt Bonds South Australia Bonds & Bonds 30 000 1 Janvil 1894 5 5 806 4 6 1/2 10 000 Exchequer Bonds Jouth Mistralian Bonds + Bonds New South Wales Sov " Bonds Jouth Australian Bonds July Deet 600 6 1 Jan 500 1895 1 July 1895 5 2 200 1 500 1 July 1896 South Australian Book 3 000 de 4 000 1 mly South Australian Gov! Bonds 6 1 0 00 1 January 1897. 156 900 1 " 1897 Jamaica Guart Bonds 4 South Anstralian Gov! Donds 6 1500 1 " Straits Settlements Bonds New South Wales Sov! Bonds 174 500 Grawingsto 1897 500 Pagementy 1898 41/2 5 South Anstralian Bont 3100

	Rate.	Amount.	Dire.	
New South Wales Gov! Bonds	65	2000	1 Jan 1899.	
South Australian Gov! Bonds	4	14 600	0	
de.	6	2 300		
Source Gov! Bonds New South Wales boy! Bonds	41/2 5	98 900	dyaningo to 1899	
South Anstralian bort Bonds	6	700		
New South Wales Gov! Bonds	5		1 , 1901	
Victoria Gov! Bonds	4	250000	1 "	
New South Wales Gov! Bonds	4	10 700	1 . 1903	
Canada Grave Bonds	11	224 600	1 Octre .	
d º	4		1 April 1904	
Canada Gov! Bonds	"	-114 600	- 1 May "	Jold 10/2/81 + 25/2/81.
New South Wales bort Bonds		89 300	1 July 1905	
Comada Yor! Bonds	"	27 400	· 1 Nov. "	Sold 10/2/81.
d.	4	42 000	1 " 1906	Sold 10/2/87.
South Australian You Bondo	"	130 000	1 Jan 1907	•
New Zealand Grand Bonds	4	194 500	1 June "	
Canada Guard Bonds			1 April 1908	
South Australian Got Bonds	1 "	51h 12 mm	1 Jawil 1909	
Carrada Guard Bonds	"		1 Oct 1910	
South Australian Gov! Bonds	5	1000	1 Jan 1 1911	
Canada Grave Bonds	4	493 000	1000. 1913	
New yealand Guard Bonds	"		1 Nov. 1915	
South Australian Gov. Bonds	4 11 11	45 400	1 Inly 1920	
Marvitins Gov! Bonds			drawings from 1881	
Ceylon Gov! Bonds	"		, 1882	
d.	4		// 1883	
Twikish Guard Bonds	"	2116000		
Cape of Good Hope Gov! Bonds	14/2	239 800	0	



Summary of City Bonds. Due. Rate. Amount. Thames Navigation Bonds 31/2 11 100 6 months notice City Improvements, Holborn Valley 4 1/2 + 000 1 January 1881 paid 1/1/81. do. 31/2 do 704001 " Metropolitan Meat Market 4 18 000 28 February . Jaid 28/2/81. London Central Markets 31/2 277 000 5 April " Said 5/4/81 " Pail 2/1/81 10 000 1 July 45000 5 " " Jaid 5/1/81 " Said 57/81 30 000 5 " 4 22 000 28 " " Jaid 28/7/81 City Improvements, Holborn Valley 27 100 5 October 4/4 -" Paid 5/10/81 do. 4 500 1 January 1882 4 Foreign Cattle Market 31/2 70 000 25 " Metropolitan Market Act, 1865 ~ 24 000 30 " Metropolitan Cattle Market 4 500 25 May 10 000 1 July " City Improvements, Holborn Valley 4/2 2100 5 . de Blackfriars Bridge 31/2 200 000.28 " Billingsgate Market 4 1883 28 Central London Market 32 400 1 . " Metage on Grain 571001, City Improvements, Holbour Valley 8 500 1 . 4 Metropolitan Cattle Market 0 000 25 " 4 Blackfrious & Southwork Bridges 16 800 1 June 1886 31/2 Gresham Estates 9 000 11 May . 19 400 1 July . Billingsgate Market City Improvements, Holborn Valley 5 100 •, do. 1887 17 000 1 " 4 Central Meat & Poultry Market 55 200 5 " 1888 17 500 28 " 1888 17 500 21250 1/2 yearly 4 1888 4/2 Commissioners of Servers do " 37 500 . 1875 .. d: Temporary Nowances 4 50 000 18 Dect 1881 50 000 26 " " 100 000 31 May 1882 859700




Corporatio	n Debe	ntures repa	yable by ins	talments.	born	Corporation Stocks						
	Rate. Amount. In		Instalments. Final instalments.			Rate Stock		bost.				
Belfast Corporation	4/2	132 000	£11 000 yearly	21 December 1893.	4							
Bristol Corporation		3 6 5 0		6 September 1891.	Birmingham borporation	31/2	643 00	6 631 505				
d.	"		365 "	16 May 1892.					1			
d.	4 1/4	13 000		11 November 1894.	Liverpool Corporation	31/2	305 200	301 913				
d:	"		750 "	11 May 1895.								
d:	4			8 Inly "	Metropolitan Board of Morks	3	400 000	333 281	15 % to be paid			
dº.	4	1		V								
dº.	41/2	10 266	467 "	6 August 1903.	Nottingham Corporation	3	275 000	2 233 81-	top 1			
Bristol Local Board of Health	"	25 3 3 3	1333 "	29 March 1900.								
d?	"	18 000		25 , 1901.		4	36 000	40 075				
Bristol Weban Sanitary Author	4 1/4	5 8 3 3	233 "	15 October 1905.				40 0 10				
d•.	г,	13 000.	500 "	15 November 1907.								
d°.	4	43 333	1667 "	21 December "								
do	"	45 000	1667 "	24 June 1908.	•							
d°.	4	43 333	1667 "	17 July "								
d°.	4	41 113	1468 "	15 October "								
do.	*	14 120	504 " 667 " 20 000 "	1 August 1909								
Huddorsfield Corporation	4/4	60 000	20 000 "	1 July 1884	. [		:					
Leicester, County of	41/2	2250	250 "	31 December 1891								
d°.	"	1 3 3 4	133 .	31 " 1892								
Lincoln Local Board	"	66321	534 (1881)	29 March 1903								
d°.	"	14326	109 ( . )	29 " 1904								
Manchester Corporation	41/4			1 January 1881								
Southampton Local Board	41/2	5096	/									
d:	5		9091									
Swansea Corporation	1+1/4		bq25 yearly	22 August 1883								
d.	"	13 3.88	4462 "	22 " "		-						
d.	4			16 January 1885								
d°.	"	60 000	20 000 "	8 September 1884		-						
						1						
	-			134. 18 2 B	*							
			Land in the second	and the second sec			and the second					

Bank of England Archive (C1/29)

# Advances agreed to be made.

lefinitely.
elds' report.
77/81
31/5/81.
all's report



Metropolitan Board of Works. 1881 Rate. Advanced. Jaid. Outstanding Repayable. probable repayments. From proceeds of Surplus 33/4 4 200 000 3 50 000 bq4.000 Drainage Rate. or earlier. 5 July 1888 4 1 250 000 950,000 300 000 or earlier by Sale of lands. annually.

Main Drainage. \$3000 000 Act 21/2 Vie, c 104 0/0 16 Dec. 1858 Act 26/7 Vie, cb8 1 200 000 ofe & April 1864 \$4 200 000 Thames Embankment. £1000 000 Act 25/6 Vie, eg3 0/222 June 1865 33/4 1 000 000 962 000 38 0001 July 1882 extended to £ 2,480,000 per Act 26/y Vic, c 45+75 Thames Embankent Mansion House St. £ 1 850 000 Act 31/2 Vie, 043 1 250 000 % 23 July 1868 £ 600 000 released of q May 1872 Board of Works. £616 000. 9c 10 August 1865 4/2 616 000 309 333 306 667 £20,533

Weekly Imports

of Bullion.

													Weekly	Imp	orts	1	of Bu	ullion.									
1881								IMPOR	RTED.											I.	MPOR	TED.		1111	TOTAL	IMPORTS.	
Week ending	g	Afric Gold.		Ame Gold.	erica. Silver.	Aust Gold.	ralia. Silver.	Braz Gold.		Belgi	ium. Silver.	Fran Gold.		Gern Gold.	-		1		1		Mexico West I	indies.	Russia.	Holland.	Gold.	Silver.	Bought by Bank.
		Golu.	Silver.	Gold.	Suver.	Gold.	Silver.	Gold.	Suver.	Gold.	Silver.	Gold.	Suver.	Gold.	Suver.	-1+	Gold.	Silver.	Gold.	Silver.	Gold.	Silver.	Gold. Silver.	Gold. Silve	I <b>r.</b>		
Jannary	5			3	160	323		1	20			13	25	1	B		15	9							35b	222	180
	12			Ь	90	90										24	4	22	7			10			104	122	3
	19				29			10				3	74				4	2			14	33			31	138	64
DI	26			2	76	52						88	11		24	201	P	3							149	114	141
February	( 2			1	40	137				7		47	5	1	14		. 4	8		-	3	85			200	0 152	303
	9				40	27				3	2	322	6	2	21		6	18						33	393	87	480
	16			6	109	200	5			2	29	286	6	9	4		10	23		-				26	530	176	422
	23				50		5			5	2	83	ipo		10		2	7		-	-			37	127	234	379
March	2	3	3		60	103		6	50			161	20	Ь	3		26	Ь		1	1-1-	10		39	344	1.52	172
	9				115	100	>					60	13	88	10		10	13		1. 14	14	125		46	318	276	382
	16				46	51				-		Ь		45			10	18		-	8	50		13	163		31
	23		,		60	50		20		25		125	120	60	10		5	12						20	303	5 202	170
	30				39	20				95		327	20		7		57	1	_					35	535	67	15
April	6				203		5			6		16	17		-		64								146	225	_
	13			83	114	109				9		9					.17	3							227		. 9
	20			1		205				8		1			10		78	4				12			292	1	5
	27			2	80		1					4	15			3	99	4				10			249		65
May	4					25				8	5				5		5	3	ь	1	31				80		6
inay	11					54				10			10				60	1				25			129		13
	18					50		25		7		3				1	18	2	-		42				145		
	25	4	2		45				25	6		5				1.1.	2	1				13			18		-
June	20	4	L			198	19		20	0			125			-	18	9	8	2	23				248		
- une	8		2							b		-	10	57		-	2	-		-	20	~~			66		
	0	12			75	201		10		4		()	115	-1			9	,							248		29
	10		L	10	35					7		4			2		.73	5	-		1	100			82		1
										1			10		-		8	-	15	5							40
	29		2	-		450							01	-			bis	and the second second	17		34				529		1
		20		140	1728	2039	1 15	73	95	208	38	1872	- 846	300	128		612	170	38	5	172	818		249	6 023	3860	2911

Weekly Imports

of Bullion.

.

												v eerty	Imp	MAS	oj D	ullion											
1881						1	MPOR	TED.										I	MPOR	TED.					TOTAL IM	APORTS.	
al stranger	Afri	ca.	Ame	erica.	Austra	alia.	Braz	ils.	Belgi	um.	M Fran	ce.	Gern	any.	Indi	a, &c.	Mediterr	anean.	Mexic West I	o and ndies.	Russi	a.	Ho	olland.			Bought by Bank.
Week ending	Gold.		1	Silver.	Gold.	Silver.	Gold.	Silver.	Gold.		Gold.	Silver.	Gold.	Silver.	Gold.	Silver.	Gold.	Silver.	Gold.	Silver.	Gold.	ilver.	Gold.	Silver.	Gold.	SILVER.	Bank.
2 . 0																											
Rot forward	20	* 1	140	1728'	2 639	15	73	95	208	38	1572	846	300	128	. biz	176	38	5	172	818		-	249		6023	3860	2911
July 6				28							I.	8			15	Ь			1	5		-			17	47	-
13				115	64										35	17	-		12	bo		-			111	192	
20				115		٦	11		10	2	2	43			3	4									. 39	ורי	
27	2			30					6	1	4				2	2			1	20					15	23	
August 3		6	28	133	363	t	12	-	6	-	3	68			6	3									418	211	-
1 10				76	97	-2					16	15		-	12	16			2	11	24	1-			151	118	
17	2	4			177	4	63		5		29	42		4	1	2			Ь	51					283	143	-
24	4	14	16	66	36			26				-			9	5			1		20		21		100	1.1.1	-
/ 31	11			15	128	2					14	15			4	8		10	47	70			٦		211	120	-
September y			-	40	65				5		3	10		-	6	19	10		١	25		-	27		117	95	
14				bo	25				8		15	P	55	٩	8			-	12	10			35		128	8.5	21
21				45	188						3	70			15	12				5			37		243	132	201
28			1	47	-	-					200	50		3	4	1		-	27	65		_	4		236	166	53
October 5				32					8		4	2			3		4	2	1	30			28		48	66	3
12	2	2	- 2	60	bo				Ь		1	Р			2	15		4					67		140	87	176
19				40			25		9		284	88	4	2	. 6	1			9	28			210		547	159	457
26			1	20	153				10		b		1	Ь	1 7	2	8						54		239	28	54
November 2			1	70	~				3	1	3	3			4	3	18		17	90					129	167	38
9				30		7			4		-	_		10	6	2	9			56					39	105	-
16					114		10				4	40	68		15	12	25	1	41	35					277	142	64
23				74		1:1		40	5		-			4	. 8	. 2		4							qb	124	
30		5			234										8	4	9	11	39	80					292	105	
December 7			3					-	1	4	. 7	45		7	3	2.5	6	,1	1	9			7 2 .		21		
14	43	20 9	191	2970	4534	50	202	161	294	46	2171	1354	428	1737	194	4	129	29	589	468	44		739		9956	131 6618 54	4 038
21		5	5		130						1	68	21	3	6	1	3	3							163	118	_
28		4	- 1	55		7		25	3	1	1	20	-		2	5		-	1	7				-	14	124	
		46	202	- 3113		54	202	186	291	47	2174	1447	449	176	809	325	130	42	390	1475	44	,	739		10 232		4038
											13.5 3	Jac														1	

Custom-House Returns of Weekly Exports

of Gold and Silver Bullion and Coin.

		Ameri	ica.		Brazi	ils and V	West Ind	dies.	Belg	gium, S	weden, &	.c.		Fran	ice.			Gern	nany.	India,	China	ı, Egyp	t, &c.	Medi	iterrane	an,&c.	He	olland.	Tota	al.
	Gold	1.	Silv	er.	Gol	.d.	Silve	er.	Gold	.d.	Silve	er.	Gold	d.	Silver		Go	old.	Silver.	Gol	d.	Sil	lver.	Gold.		Silver.	Gold.	Silver.	Gold.	Silver.
1881	Bullion.	British Coin.	Bullion. B	British Coin.	Bullion.	British Coin.	Bullion. British Coin.	Bullion.	British Coin.	Bullion.	British Coin.	Bullion. Briti	ish in. Bulli	on. British Coin.	h Bullion. British Coin.	Bullion. British Coin.														
Jan 5	312	120	-	-			10	4							5				6		5	43	1					6	437	75
12			1			-76							. 1		5					20		226		20	00			10	397	293
19	502						22	19					-		2		2			18	2	40			22	5 5	·	1-1	524	324
26						30	4	3											78	20	1	97						10	51	192
7.667. 2	11			4																	6	55	1						17	60
9			١	10									1		37					10		148	E	4.4				18	11	215
16		١	3	1		48					4				5				5	2	-	63						20	51	101
23						130		21			8		1		25		1-	-		41	20	67			-			2	202	123
March 2	1		5			35	45	13							80		1		5	36	٦	24							80	172
1	310			3		35									160					51	110	80	2			100		9	507	2.54
16	270														59	V			-	26	10	60	11						306	130
23	703			۱		4		Ρ					2		١		-			9	1	169						5	PIT	182
	745		1	19		3	1									1		-		29		51							777	72
April b	520					2.							-							9		222	2	_					531	224
13	776	62	3			50									11					9		17	_						897	31
20	17			15		54							2			-			75	22		141			47				93	231
1	285					32									14			-		8		45							325	59
May 4		4		8		5							2	-	50					10		164		-					21	222
11											1		15		Ь					20		64		3	8 :	3 1			146	75
18				15		3		٦					55		2		-	-	and general		47	137		1					110	161
25			3												3				75	68		97	1		-				68	179
June 1													64		٦	4					1	150			-				65	157
8						29							80	20	2			-		11		48	L					5	140	56
15						5							3		2			3.6	165	10	1	104	1						19	272
22						6		1					1			A			77			2	1						7	81
29													3		9	_	-					149		20	•	1 2			205	161
	4535	188	17	76		547	82	74			13	•	228	20	485		3		486	434	512 -	2463	73	430	7 22	9 8		96	6706	4102 -
																1.4	-													
																		-	and the second											

.

Custom-House Returns of Weekly Exports

# of Gold and Silver Bullion and Coin.

																							1			1				
		Ameri	ica.		Brazi	ils and V	West Inc	lies.	Belg	gium, S	weden, &c.		Fran	ice.		Gerr	nany.		India	, China	, Egypt	, &c.	1	Mediterranea	an, &c.		Holl	and.	Tot	al.
	Gol	d.	Silver		Gol	d.	Silve	er.	Gol	d.	Silver.	Gol	ld.	Silver.	(	Gold.	Silv	ver.	Go	old.	Silv	ver.	Ge	old.	Silver.	Gold	1.	Silver.	Gold.	Silver.
1881	Bullion.	British Coin.	Bullion. British Coin.	Bullion.	British Coin.	Bullion. British Coin.	Bullion	British Coin.	Bullion.	British Coin.	Bullion.	British Coin.	Bullion.	British Coin.	Bullion.	British Coin. Bullio	on. British Coin.	Bullion.	British Coin.	Bullion. British Coin.										
Brot forwa	4535	188	17	56		545	82	7.4			13	550		485	3		486		434	315	5 4 6 3	43		439 22	0 8			96	6406	4102
July b				10			0 L	14				220	20	20			-100		404		20			1 1 22	1			1.		45
13			-			- ,						2		25					30		118								32	
20	,		_								-	1	1	31 .	T		75			1	20	1		40					42	129
2.			8									65		2			50		3	1	118	2						2	bg	182
Ang: 3			-					4				52	•	9	1.1.	-				5	7		202	100		•			359	20
10		-				7		4	-			50		37					2	2	99	5	202						263	145
1.	1	-				140			20				-	10			70		28		77	25	679					9	867	191
	217					8	-	1	-	-	-	-		4					101		155				1				326	161
	478					90				-		-	-			-			39	2	.16	1						12	pop	
Sept: -	108	2				14		4	-					20	10 19				28	Р	יר	٦		50	-			2	1180	
	27				95	50			-		4.4	1	54						٩		95			52 :	3 2			1	531	101
	15:	3				5						-	60	25		110			20		51	2							348	78
29					26	50															20			50				9	126	29
October.								-					80	5		148			18		70	1							334	76
	- 430		2			40		1		N							74			120		1					1	3	764	88
	1 101		-	1			35					-	130			150				196		5			2 1			10	592	171
	0 140					13		1					-	6		-			12			2	410	100						112
	2 3.	1			-				-			12		4		1 50				51	150	4							176	
c		20				5		17				8		2					31		105							17	85	171
it				12		30	20		_				50								61			12	1			.1	350	-
2.3		1 x					0	1					76 50		1						149			200				4	598	73
				18		91		Ь					00							41	. 1							4	268	33
December		208	27	. 0		10					-			9					1		64								37	73
2		10		15	. 14								90	1		-					80	1							235	100
	8 5								-			14.4		1				-		30		186							148	187
-			27	119	135	1285	155	115	- 20		13	419	610	698 1	4	bos	455		951					1043 35	6 13			169		6929
	11	t	1	1					1			1											1						.0.000	-1-9

# GOLD BOUGHT, SOLD AND COINED.

Week endin 1881		Light Gold & Guineas.	Bars.	Foreign Coin.	Total Bought.	Sold.	Coined.		Week ending, 1881.	Light Gold & Guineas.	Bars.	Foreign Coin.	Total Bought.	Sold.	Coined.
								-	Brotforward	672 975	913 603	2003482	3590000	2864 631	-
January	5	35 444	179 557	512	215 513	99 870			July b	37 471	-		37471	1 708	
V	12	46 354	2888		49242	407146	-	1	13	38 900			38 900	-	-
	19	2471	-	63703	66074	117085			20	2 475			2 4 7 5	50 509	-
	26	2932	13 500	127 118	143550	4286		1	2-7	1 637	-	-	1 637	182 434	-
February	2	36504	38461	264471	339436	-	-		August 3	28 545	-	-	28 545	834229	
	9	91814	37 486	442706	572 006	-		-	0 10	40 029		-	40020	432 637	
	16	5551	174 021	248365	427937	5010	-		1.1	3073		-	3073	290230	-
	23	12 334	46278	332948	391500	6 384		-	24	21882	-		21882	792508	
March	2	39 209	39165	132 355	210729 Brofit 6363	371 650	-	1	1 31	29 669 Brofit 129	5253	4124	Profit 9 504	50 729	
	9	58 500	223143	51.59 296	440 981	105 636	-	1	September 7	44 879		-	44 877		
	16	23 205	3 051	27703	53 964	450 571			14	9 788	2 628	18 324	30 740	45798	-
	23	9 443	-	169 706	179 149	248 901	-		21	2 6 7 7	-	260 933	263 610	409	-
	30	6 464	-	15 089	21 551	298957	-	24	28	1 210	17 000	35 836	54 046		
April	Ь	81 830	_	395	82 225	350 987	-	6 - h	Cetaler 5	26 447	924	2049	29420	155 874	
•	13	3 792	-	9025	12 817	351 503	-	and	12	35 597	7000	169 373	211 970	154	
	20	695	-	5 182	5877	-	-		19	1928	1652	455 472	459052		-
	27	2 389	64 000	780	67169	79	-	101	26	5 080	-	53 570	58 650		-
May	4	36 647	3 39.	2354	42 398	855		New Y	November 2	38 349	37 530	-	75 879	5015	
1	11	40 896	12 78:	3 390	54 069	-			9	43 698		-	43 698	1 791	-
	18	20 514	-	-	20 514	14 665	-		16	2216		64 443	66659	383	
	25	4 373	-	· _	4 3 7 3	1802	-		23			-	4 239	113 930	
June	1	30 665	-	390	31 055	11 567	-		30				28 478	7 321	
	8	43 663	28 50	0 -	72163	יק לקק	-	14	December y	57759	-		57 759	4975	
	15	9 b9b	1 02.	1 -	10 723		-		14			-	4 743		-
	22	8 2 5 8	40 05.	7 -	48 315				21			-	6134	10 124	-
	29	19 221	-	784		-		the has	28		-	-520			
		672 975	913 603	32003482	3590060	2864631	-	-		1192 615	985590	3068126	5246 331	5960 754	-
					1			-							
							and the					Carl and			

#### GOLD BOUGHT, SOLD AND COINED.

# GOLD BULLION.

#### BRITISH COIN.

1881	Bar.	Light Coin & Guineas.	French Coin.	Russian Coin.	American Coin.	German Coin.	Gold.	Silver.
Januarys	3 644 972	1030066	2091535	1 715 075	512	103 457	15 130 126	553 533
12	3241 226	1 096 420	2091535	1715075	2	103 457	15 341 404	557874
19	3124 141	1078891	2155238	1715075	2	103 457	15 537.596	564742
26	3 133 356	1081 822	2 282 356	1715075	2	103 457	15 799 992	570186
Febr 2	3171816	1118326	2 546 828	1 715 075	2	103457	16215 872	587825
9	3209 302	1210 140	2 989 144	1715075	2	103847	16 27 8 4 60	620 618
16	3383323	1215692	3237119	1 710 075	- 387	103837	16 687 377	674 314
23	3 423 607	1228026	3569502	1 710075	3	104 402	16 927 005	716 169
March 7	3097 404	1267286	3695801	1 716149	-	104 613	16 993 262	707 041
9	3220 301	1 325 458	3 854 689	1 711 149	-	105003	11 179 941	. 713 594
16	2789 178		5 3 8 8 2 381			105003	17 318 999	751 199
	2 540 297		4 0.52 08.			105003	17 599 591	769 550
	2241 321		4 0 0 0 184			105 393 4	17 609049	775 966
1	1 890 413		4067179			105 393	16 979 705	772 126
	1 538 910		4 075 814			105 783	16 577 485	783205
	1 5 38 910		1 4 080 991			105783	16 649 480	762409
	1 1 602 910		4081 776		1	105783	16 753 349	711 553
.1	1 1 1 0 5 4 4 1		5 4 0 83 748			100 179 -	16 553 940	
	1 618 224		4 083 748			106 569	16 465 659	
	1 603 640		+ 4 083748			106 569	16 061 818	
	5 1 601 929		84083734			106 369 '	16 168 236	
	1 1 601 927		3 4 092 249			10b qsq	16 139 067	718 998
	3 1 6 2 6 1 5 3		4 0 5 8 8 4			100 959	16 080 443	705360
	5 1 6 2 7 1 7 9		3 4 0 58 8 4 8			106 959	16 709 232	686108
	21667 236		4 058 848	1		100 959	17 180 828	679 192
	1 667 236		4059240			107 349	17 372 058	667 462
-	1	a the second second		1				

#### SILVER BULLION.

Bars.	Dollars.	TOTAL BULLION.
		24 269 276
		24 126 989
		24279138
		24 686 242
		25 459 197
	and in a	26126584
		27 012 124
		27 678783
		27 581 556
		28 110 133
		27 890 189
		28 119 380
		29 859 848
		26 955 902
		26 226 075
		26 283 151
		26 403 253
		26 256 509
		26 226 126
		25 841 683
		25 952 924
		25 919 935
		25902159
		26 522 419
		27 035 414
		27 234 919
3		
		and the second se

۰.

# GOLD BULLION.

BRITISH COIN.

1881	Bar.	Light Coin & Guineas.	French Coin.	Russian Coin.	Dutch American Coin.	German Coin.	Gold.	Silver.	Bars.	Dollars.	TOTAL BULLION.
Jula	1 665 527	1 704 503	0.0.59.50.0	1 604 843		107 349	17021 189	672051			26 924 402
	1 665 527		4059240			107 349	16 729 613	654 068			26 653 743
11 21	1 615 097		4 059 240			107 349	16 734 791	639 867			26 596 686
1	1 570 686		3921217		-	107349	16 699 749	515 570			26 256 550
1 1	1 5 4 2 5 4 8		3 115 205		_	107 349	16 493 298	517 850			25 246 695
()	1409941		2815175		+	107 349	16 353 942	476 8.61			24 673 742
	1119 810		2815155		-	107 349	16 511 562	484 628			24 551 972
	327 302		2 8 1 5 1 5 5		-	107349	16 482 273	484 623			23 752 052
31			•		-	107 349	16285461	458 301			23 517 361
0	330 849				-	107 349	16 030 206	445 720			23 190 018
	334 812		2820426		14 087	107 349	15 953 598	391 742			23 044 374
	334 812		8 2821196			107 886	15963841	383 652			23309728
28			5 2821592			107 886	13 673 837	379 108			23 069 226 -
Oct: 5			2819622			107 886	14429291	376123			21 695240
12			2 902450			108 324	13590349	382 3.52			21 074 343
	361 388						13323198	378486	The supervision		21262378
	361 388						13247364	379 456			21 246 164
Nooruber'2		1 732 920					12 786 212	384 110			20 860 534
9			8 2 925 613			108 324	12 590 259		American Coin		20 727 369
16			5 2925230			109 007	12469 492	412 832			20 681 019
23			0 2 925 230			109007	12496 112	425 931	64		20 610 746
30			2925220			109 009	12 422 394	456 448	64		20 588 703
Sect y	403 633		8 2 9 20 254			109 007	12 542 688	479 70.5	64		20 785 037
14			2 920 254			109 007	12 570 153	406 279	64		20 792 840
'21	402 778		2920254			109 007	12 599 784	401 003	64		20 7 51 205
28			12920254			109 007	12 215 636	345 809	282		20 316 994
									1		
The state				and the second second	the second second				A DECEMBER OF THE REAL PROPERTY OF THE REAL PROPERT		

· ·.

11

### SILVER BULLION.

#### WEEKLY ANALYSIS OF "OTHER PRIVATE DEPOSITS."

WEEKLY ANALYSIS OF "OTHER PRIVATE DEPOSIT:	5."
--	-----

					10 616								-	
		July	July	July	July	Aug:	Aug:	Aug	Aug	Aug	Sept.	Sept.	Sept.	Sept.
		Ь			27	1			24				21	28
-	Private Draw <sup>g</sup> Office	7511	7535	7597	7 614	7546	7566	7431	7448	7251	7029	7054	7.056	P 8 P 2
	Sun <sup>ds</sup> Pub. D <sup>rg</sup> Office	1247	1286	1180	1263	1634	1686	1 336	1307	1444	1235	1232	1313	1 100
	Scotch & Irish Banks											276		
1	Bankruptcy											18		18
	Western Branch													2119
	Country Branches .													
	Acct <sup>ts</sup> Sundries			9					9			126		100
	Bank Stock Div <sup>ds</sup> .			36					33		33	32	29	30
	Suspense Account .					2			. 2		1	2	2	2
	Suspense recourt .													
														_
						-	-							
					15-50	1.5	ichal		11 834	IFab			11 4 9.	
1 .						1		,						14 083
1												Dec.		Dec.
1		5	12	19	26	2	9	10	23	00	1	14	2.1	28
	Private Draw <sup>g</sup> Office													
	Sun <sup>ds</sup> Pub. D <sup>rg</sup> Office													112
	Scotch & Irish Banks		315	336	352	240	244	308	168	235	220	200	240	414
1	Bankruntey													
	Bankruptcy							19	18	17				
	Western Branch	2173	2183	2139	2109	2074	2056	19 2069	18 1986	17	1978	1854	1949	1924
	Western Branch Country Branches .	2173	2183	2 13q 3 3 6 1	2101	2074	2056 3298	19 2069 3317	18 1986 3230	17 1954 3336	1978	1854	1949	1924
	Western Branch	2173	2183	2 13q 3 3 6 1	2101	2074 3202 10b	2056 3298 106	19 2069 3317	18 1986	17 1954 3336	1978	1854	1949	1924
	Western Branch Country Branches .	2173	2 183 3 5 18 10b	2 13q 3 3 6 1	2107 3350	2094 3202 106 62	2056 3298 106 52	19 2 0 b q 3 3 1 7 1 0 b 4 q	18 1986 3230 106	17 1954 3336	1978	1854	1949 3059	1924
	Western Branch Country Branches . Acct <sup>ts</sup> Sundries	2173 3676 106	2 183 3 5 18 10b	2 13q 3 361 1 0 6	2 10 9 3 350 10b 90	2094 3202 10b	2056 3298 106	19 2 0 b q 3 3 1 7 1 0 b 4 q	18 1986 3230 106 46	17 1954 335 100	1978 3179 100	1854 3129 100	1949 3059 100	1924 3190 100
	Western Branch Country Branches . Acct <sup>ts</sup> Sundries Bank Stock Div <sup>ds</sup> .	2173 3676 106 721	2 183 3 5 18 10b	2 13q 3 361 1 06 81	2 10 9 3 350 10b 90	2094 3202 106 62	2056 3298 106 52	19 2 0 b q 3 3 1 7 1 0 b 4 q	18 1986 3230 106 46	17 1954 3336 100 44	1978 3179 100	1854 3129 100	1949 3059 100 38	1 924 3 190 100 36
	Western Branch Country Branches . Acct <sup>ts</sup> Sundries Bank Stock Div <sup>ds</sup> .	2173 3676 106 721	2 183 3 5 18 10b	2 13q 3 361 1 06 81	2 10 9 3 350 10b 90	2094 3202 106 62	2056 3298 106 52	19 2 0 b q 3 3 1 7 1 0 b 4 q	18 1986 3230 106 46	17 1954 3336 100 44	1978 3179 100	1854 3129 100	1949 3059 100 38	1 924 3 190 100 36
	Western Branch Country Branches . Acct <sup>ts</sup> Sundries Bank Stock Div <sup>ds</sup> .	2173 3676 106 721	2 183 3 5 18 10b	2 13q 3 361 1 06 81	2 10 9 3 350 10b 90	2094 3202 106 62	2056 3298 106 52	19 2 0 b q 3 3 1 7 1 0 b 4 q	18 1986 3230 106 46	17 1954 3336 100 44	1978 3179 100	1854 3129 100	1949 3059 100 38	1 924 3 190 100 36
	Western Branch Country Branches . Acct <sup>ts</sup> Sundries Bank Stock Div <sup>ds</sup> .	2173 3676 106 721	2 183 3 5 18 10b	2 13q 3 361 1 06 81	2 10 9 3 350 10b 90	2094 3202 106 62	2056 3298 106 52	19 2 0 b q 3 3 1 7 1 0 b 4 q	18 1986 3230 106 46	17 1954 3336 100 44	1978 3179 100	1854 3129 100	1949 3059 100 38	1 924 3 190 100 36
	Western Branch Country Branches . Acct <sup>ts</sup> Sundries Bank Stock Div <sup>ds</sup> .	2173 3676 106 721	2 183 3 5 18 10b	2 13q 3 361 1 06 81	2 10 9 3 350 10b 90	2094 3202 106 62	2056 3298 106 52	19 2 0 b q 3 3 1 7 1 0 b 4 q	18 1986 3230 106 46	17 1954 3336 100 44	1978 3179 100	1854 3129 100	1949 3059 100 38	1 924 3 190 100 36

	" LLLI	THI II	MALL)	ore or	UII		ICT A TET	L D DI	UNITE				
	July	July	July	July	Aug:	Aug:	Aug	Aug	Aug	Sept.	Sept.	Sept.	Sept.
	6	13	20	27	3	10	17	24	31	7	14	21	28
													P 8 P 2
													1 100
													183
												18	18
												1	2119
													3 600
5	10	10	9	10	7	9	10	9	126	126	126	106	100
v <sup>ds</sup> .	39	38	36	35	35	34	33	33	33	33	32	29	30
unt.	2	2	2	2	2	2	2	· 2	2	1	2	2	2
													-
			-		-			-					
	14955	14927	14785	15078	15490	15.686	14.984	14.837	15074	14419	14392	14:28:1	14083
	Oet.	Oct.	Oct.	Oct.	Nov.	Nov.	Nov.	Nov.	Nov.	Dec.	Dec.	Dec.	Dec.
	5	12	19	26	2	9	16	23	30	٦	14	2.1	28
													1
Office		-	6771	6 684	6177	6089	6245	6 369	6 726	6556	6569	6624	6860
	7392	b 933											915 915
Office	7392 1082	b 933 1 366	1352	1258	1182	908	881	786	850	782	923	927	1
Office Banks	7392 1082 275 18	b 933 1366 315 20	1352 336 13	1258 352 19	1182 240 18	908 244 18	881 308 19	786 168 18	850 235 17	782 226 17	923 200 17	927 240 17	915 414 11
Office Banks  n	7392 1082 275 18 2173	b q33 13bb 315 20 2183	1352 336 13 2139	1258 352 19 2109	1182 240 18 2074	908 244 18 2056	881 308 19 2069	786 168 18 1986	850 235 17 1954	782 226 17 1978	923 260 17 1854	927 240 17 1949	915 414 11 1924
Office Banks  n	7392 1082 275 18 2173 3676	b q33 13bb 315 20 2183 3518	1352 336 13 2139 3361	1258 352 19 2109 3350	1182 240 18 2074 3202	908 244 18 2056 3298	881 308 19 2069 3317	786 168 18 1986 3230	850 235 17 1954 3336	782 226 17 1978 3179	923 260 17 1854	927 240 17 1949	915 414 11
Office Banks  n hes .	7392 1082 275 18 2173 3676	b q33 13bb 315 20 2183 3518	1352 336 13 2139 3361	1258 352 19 2109 3350	1182 240 18 2074 3202 10b	908 244 18 2056 3298 106	881 308 19 2069 3317	786 168 18 1986 3230 106	850 235 17 1954 3336	782 226 17 1978 3179	923 200 17 1854 3129	927 240 17 1949	915 414 11 1924
Office Banks  n hes .	7392 1082 275 18 2173 3676 106 721	b q33 13bb 315 20 2183 3518 10b 117	1352 336 13 2139 3361 106	1258 352 19 2109 3350 100 100	1182 240 18 2074 3202 10b b2	908 244 18 2056 3298 106 52	881 308 19 2069 3317 106 49	786 168 18 1986 3230 106 46	850 235 17 1954 3336	782 226 17 1978 3179	923 200 17 1854 3129	927 240 17 1949 3059	915 414 11 1924 3190 100 36
Office Banks 	7392 1082 275 18 2173 3676 106	b q33 13bb 315 20 2183 3518 10b 117	1352 336 13 2139 3361 106 81	1258 352 19 2109 3350 106 90	1182 240 18 2074 3202 10b	908 244 18 2056 3298 106 52	881 308 19 2069 3317 106 49	786 168 18 1986 3230 106 46	850 235 17 1954 3336 100	782 226 17 1978 3179 100	923 200 17 1854 3129 100	927 240 17 1949 3059 100	915 414 11 1924 3190 100
Office Banks  n hes .	7392 1082 275 18 2173 3676 106 721	b q33 13bb 315 20 2183 3518 10b 117	1352 336 13 2139 3361 106 81	1258 352 19 2109 3350 106 90	1182 240 18 2074 3202 10b b2	908 244 18 2056 3298 106 52	881 308 19 2069 3317 106 49	786 168 18 1986 3230 106 46	850 235 17 1954 3336 100 44	782 226 17 1978 3179 100	923 200 17 1854 3129 100	927 240 17 1949 3059 100 38	915 414 11 1924 3190 100 36
Office Banks 	7392 1082 275 18 2173 3676 106 721	b q33 13bb 315 20 2183 3518 10b 117	1352 336 13 2139 3361 106 81	1258 352 19 2109 3350 106 90	1182 240 18 2074 3202 10b b2	908 244 18 2056 3298 106 52	881 308 19 2069 3317 106 49	786 168 18 1986 3230 106 46	850 235 17 1954 3336 100 44	782 226 17 1978 3179 100	923 200 17 1854 3129 100	927 240 17 1949 3059 100 38	915 414 11 1924 3190 100 36
Office Banks 	7392 1082 275 18 2173 3676 106 721	b q33 13bb 315 20 2183 3518 10b 117	1352 336 13 2139 3361 106 81	1258 352 19 2109 3350 106 90	1182 240 18 2074 3202 10b b2	908 244 18 2056 3298 106 52	881 308 19 2069 3317 106 49	786 168 18 1986 3230 106 46	850 235 17 1954 3336 100 44	782 226 17 1978 3179 100	923 200 17 1854 3129 100	927 240 17 1949 3059 100 38	915 414 11 1924 3190 100 36
Office Banks 	7392 1082 275 18 2173 3676 106 721	b q33 13bb 315 20 2183 3518 10b 117	1352 336 13 2139 3361 106 81	1258 352 19 2109 3350 106 90	1182 240 18 2074 3202 10b b2	908 244 18 2056 3298 106 52	881 308 19 2069 3317 106 49	786 168 18 1986 3230 106 46	850 235 17 1954 3336 100 44	782 226 17 1978 3179 100	923 200 17 1854 3129 100	927 240 17 1949 3059 100 38	915 414 11 1924 3190 100 36
Office Banks 	7392 1082 275 18 2173 3676 106 721	b q33 13bb 315 20 2183 3518 10b 117	1352 336 13 2139 3361 106 81	1258 352 19 2109 3350 106 90	1182 240 18 2074 3202 10b b2	908 244 18 2056 3298 106 52	881 308 19 2069 3317 106 49	786 168 18 1986 3230 106 46	850 235 17 1954 3336 100 44	782 226 17 1978 3179 100	923 200 17 1854 3129 100	927 240 17 1949 3059 100 38	915 414 11 1924 3190 100 36

Jan: 5 Jan: 12 Jan: 19 Jan: 26 Feb. 2 Feb. 9 Feb. 16 Feb. 23 Meh. 2 Meh 9 Meh. 16 Meh 23 Meh 30 

Private Draws Office 7435 7583 7031 7408 7519 7362 7354 7475 7585 7030 7782 7 516 7335 Sunds Pub. Drs Office 1350 91910771024124912861292 9141207 720 89212201135 Scotch& Jrish Banks 261 201 174 155 185 166 148 175 184 202 208 192 296 Bankruptcy . . . 17 18 19 14 16 12 12 11 11 10 9 9 9 Western Branch. . 2127 2166 2163 2099 2069 2084 2040 2030 1976 1985 1972 2034 2031 Country Branches . 4054 4156 409 3881 379 37723732397540803933379336523907 Acct<sup>ts</sup> Sundries . 93 218 218 218 192 191 Bank Stock Divds 35. Suspense Account . 

15380	15.179	15.294	14776	15.029	14.815	14.710	14712	15 298	14 735	14911	14-851	14 940
April 6	April	April	April	May	May	May	May	June	lune	Lune	lune	Lune
6	13	20	27	4	11	18	25	1	8	18	22	29

Private Draws Office 7877 7819 7 669 7125 7133 6835 6810 7342 7 132 6555 6810 6 6666 6 797 Sunds Pub. Drs Office 1067124312061461129911451093 9981113 1096118013791406 Scotch&IrishBanks 196 166 229 226 205 14 159 194 334 177 217 180 225 9 10 10 10 10 9 8 8 8 9 11. Western Branch. . 2069 1998 1999 1986 1970 2021 2023 20632153 2155 2138 2121 2135 Country Branches . 3 689 3828 3569 3506 3 901 3 986 3 935 3 978 3 737 3 653 3 849 3 64 3 837 62 56 51 Suspense Account .

Bankruptcy . . . Acct<sup>ts</sup> Sundries . Bank Stock Divds .

15.4451450014101 1394813003129931299612911 1320412882128941295013452

15 136 15 172 14776 14396 14 373 14 039 14 092 14 445 14 534 13 700 14 256 14056 14 463

BALANCES.

Dec. 1880 & January 1881	Variation from previous Wednesday.	Wednesday,	Thursday, 30	Friday, Saturd 31 1	ay, Monday, 3	Tuesday 4	-
Jssue Department. Gold Bullion " Coin Silver	+ 9 _ 40b	8469 14784	8 509 14 620	8579 86 14607 146	08 8676	8 b7q 14 594	
BULLION TOTAL. Notes Total.	- 397		-	23186232			1
Viz.—with Public ,, Bank		26 320	26 369	38 186 38 2 26 938 26 9 11 248 11 2	26 26 975	27088	-
Banking Department. PUBLIC. + 564 - 4 6 2 6 PRIVATE. + 1175 - 24 848 Bankers Other Public Deposits Council of India Chancery Other Private Deposits	$ \begin{array}{c} + & 1b \\ - & b8 \\ - & 145 \\ + & 531 \\ + & 130 \\ + & 1251 \\ \end{array} $	73 5476 114 1343 587 10233	72 5550 1236 1236 566 12465		63 61 26 4172 48 2452 06 296 21 624 14 13 771	60 4 421 2 2 76 4 39 5 9 8 12 3 68	
DEPOSITS TOTAL. POST BILLS. CAPITAL & REST. TOTAL LIABILITIES.	- 27 + 6	232	25	38 051 374 25 2 17 618 17 6 55 919 55 2	5 25 18 17 618	17 618	-
Government Securities Deficiency Advances + 100 2175 Discounts, [London Country + 2517 <u>\$ 8328</u> Advances, [London Country <u>11003</u> Unproductive Securities Other Securities	$ \begin{array}{c} - & 39 \\ + & 61 \\ + & 2515 \\ + & 2515 \\ + & 27 \\ - & 191 \end{array} $	1034 1141 8570 258 406	1036 1157 11297 315 407	$ \begin{array}{c} 14 358 143 \\ 1107 10 \\ 1182 11 \\ 13501 133 \\ 324 3 \\ 407 3 \\ 12 532 123 \\ \end{array} $	96 1116 49 1146 03 12 573 11 312 80 380	1092 1101 11137 314 380	
Rev. Advs SECURITIES TOTAL. Int. Antd. 179 Sundries. 229 <u>406</u> Cash in Notes Gold Coin Silver Coin RESERVE TOTAL.	- boo - 14 - 35 - 107	11 9 33 4 34 5 551 12 9 18	11 762 561 549 12 872	43 511 429 11 248 11 2 618 5 542 5 12 408 12 3	84 11 322 40 517 42 543 66 12 385	11 185 484 547 - 12 216	
Reserve—London. TOTAL ASSETS.	_ 583	12 031	12176	12 021 11 b 55 9 19 55 2	22 11 581	11 652	
Total Bullion. London Silver—Available Reserve & Ct. of Deposits and Post Bills	_ 2	0 334	1 337		35 332	337	-

0.0	( Thursday,	Friday,	Saturday,	Monday,	Tuesday,	Wednesday,	WEEK'S
Dect 1880 & Jan y 1881	30	31	1	3	4	5	TOTAL.
Jssue Department. + 210 - 190 GOLD	40	72 Mint 2 Waste,	29	b8 -	3 -	4	216 Mint Watte 2
$\frac{1}{4} \frac{1}{20} \qquad \qquad$	- 162+ Friguetralia b To Lisbon 100	J. F. Austlin 150	_ 5		- 2 1 To Cape 100		I 84 Importo 210 Exporto 200
+ 768 - 148 TOTAL BULLION (+ or -)	- 124	+ 57	+ 24	+ 87			
Banking Department. LONDON Received DEPOSITS. Withdrawn	24 588				10 901	20550	100 235
+1129 (-637						- 1424	
$ \begin{array}{c} + & 11 \\ + & 2135 \\ + & 250 \end{array} \end{array} \begin{array}{c} \text{Discounts.} & ON \\ + & 2395 \end{array} \begin{array}{c} L \\ c \end{array} $	36 34	104	16	27	16	5 20	204
TOTAL ON	70	153	22	33	21	25	324
+15b3	34	33	27	7	40	21	162
	18	24	39	9	50	10	150
+ 1581 TOTAL OFF	52	57	66	16	90	31	312
TOTAL DISCOUNTS (+ or -)		+ 96	- 44	+ 17	_ bq	6	
$ \begin{array}{c} - \\ + \\ - \\ + \\ - \\ + \\ + \\ + \\ + \\ + \\$	1275	119 2294 19	9		15 1	389	1 3 9 3 5 3 8 5 1 0 5
	4024	2430	10	2	22	395	6 883
$= 2631451$ $= 325 - 256334400 \text{FF} \begin{cases} L \\ s \\ C \end{cases}$	2 1223 15	12 195 10	125 83 13	105 626 -	156 1295 5	130 2934	530 6356 43
+2283 TOTAL OFF	1240	217	221	731	1456	3064	6929
-1/+8 TOTAL ADVANCES (+ or -)	+2784	+2213	- 211	- 729	_1434	-2669	- 46
+ 50 Discounts & Advances.							
- 702 - 379 LONDON. Receipts Payments						23791 23942	101.273
+1581	+ 145	_ 155	_ 399	_ 41	+ .71	_ 151	_ 530
+ 66 Sovereigns-LONDON.							
A second s							161 622

BALANCES.

											1				<i>(11)</i> 1	W. I. I.	XI7 1
January 1881	Variation from previous	f Wednesday,	Thursday,	Friday,	Saturday,	Monday,	Tuesday	*	d-	1881	f Thursday,	Friday,	Saturday,	Monday,	Tuesday,	Wednesday,	WEEK'S Total.
	Wednesday.	1 5	6	7	°	10	11	4	annary	1001	16	7	8	10		12	
Issue Department.									Jssue Depart	tment.			1.00				
Gold Bullion	+ 114	8583	8624	8238	8231	8222	8 224	-		BOUGHT	41	2	1	-	4	1	49
" Coin		14 600							+ 44 GOLD	OLD		388	2	15	2	-	409
Silver									COLD	COINED							
Bullion Total.		65 195	55 15h	55 5 1.5	up a ba	55 Q	sa aba			Coin(+or -)	_ 68	- 25	+ 24	+ 56	+ 57	7 212 J. Australiago	+ 256
		23 183							_ 315 (-		To Montes 50 Do Rio 25		-			7 Australiago	Exports 90
NOTES TOTAL.		138 183	38 156	37745	37768	37 809	37 868				20 0000 25					F. Ireland 100	
Viz.—with Public	+ 634	26 954	26 941	27 030	26 835	26 7 53	26 858		- 96						v. vcou - 00	· · · · · · · · · · · · · · · · · · ·	
" Bank		11 229							- 219 TOTAL BULLI	on(+ or -)	- 27	_411	+ 23	+ 41	+ 59	+ 213	_ 102
Punting Danastmant	Short issued ? to Audit Roll	the second s			1	650	550		Banking Der			2					
Banking Department. (Audit Roll	+ 4610		610	566		424	408				15216	nagh	15 181	0 509	12 380	10.010	77390
. Exchequer	_ 4301	1175	1077	918	1 0 5 1	1016	965		LONDON DEPOSITS	)							
PUBLIC. Other Public Deposits	+ 1126	2273	2488	2498					- 536 - 4250	(Witharawn	17 540	13 527	18 202	10072	12 132	9009	80848
+446 9072 Council of India	- 987		769				634		+ 278		-2230	_1541	- 81	_ 564	+ 248	+ 110-	- 3458
Chancery	- 2	585		1153			1078	1.1.1	+ 493) Discounts	$\int L$	3	30	14	99	144	278	568
PRIVATE. Bankers		9355							+ 12 + 48} + 120	S. ON $\begin{cases} C \\ C \\ \end{cases}$	16	51	25	12	21	58	183
- 113 24 735 Other Private Deposits	+ 100	10 0 00		10010	1499.	10 1 1 0	10 420		+ 40	AL ON	19	81	39	111	165	336	751
DEPOSITS TOTAL.	+ 333	33807	31594	30084	30146	29626	29677	1	-4130	( 7	15	22	23	45	24	11	170
Post Bills.	+ 14		25	25	25		25	5		OFF L	15			15		16	170
CAPITAL & REST.	+ 153	3 17771	17771	ייויי	17 771	17771	17 771	4.1		( C	0	16	39	20			108
TOTAL LIABILITIES.	+ 500	51824	49615	48 105	48167	47 647	47 698		- 412b	'AL OFF	21	38	62	95	35	27	278
Government Securities	-								TOTAL DISCOU	UNTS(+ or -)	_ 2	+ 43	_ 23	+ 16	+ 130	+ 309-	+ 473
Deficiency Advances	+ 1500	14358	14 3 3 3	14 33 3	1400	14 353	1 000		-500	( , (B	-	-	165	150	143	150	608
	+ 42								+ 131 Advances	$O_N \begin{cases} D_N \\ C_N \end{cases}$	244	351	471	305	520	200	2091
+12 ZIO Discounts, Country		1111	1121	1156	0 1142	- 1134			+ 33 1 2351	1 <i>C</i>	49	1		-	4	-	57
8 78 2 Advances, London	_ 108	8462	6334						a second the second sec	al On	293	352	639	455	667	350	2756
	+ 62					• -1	290	3 D	24 5329	$O_{FF} \int L \begin{cases} B \\ S \end{cases}$	1 051	850	590	309	230	105	3 1 3 5
10969 Unproductive Securitie	s _ 37	12 308							L 17-	OFF	1 321	553	13 5	563	298	95	2843
Other Securities											70		has	dur	5		
Rev. Advs SECURITIES TOTAL.	+ 1 103									TAL OFF	2442		608	1		200	6 059
Int. Antd. 145 Sundries. 219 Cash in Notes	- 704	+ 11 229	×						- 219 TOTAL ADVAN	CES(+ or -)	- 2149	-1053	+ 31	- 418.	+ 136	+ 150.	3 3 0 3
							1 1		- 66	& Advances.							
374 Silver Coin		3 554						-		a maraneos.		-					000
RESERVE TOTAL.	_ 603	3 12 3 15	12290	11790	11 965	12051	12 029		-28b LONDO	$\mathbf{N} \int Receipts$	17 877	13349	18985	10 692	13 058	10 413	84374
Reserve—London.	_ 530	0 11 501	11 482	- 11 023	11 0 2 0	11050	11 148	4	-353	Payments	17 896	13 808	18 988	10 662	12 960	10 010	84324
	. 500	51824	4961!	5 48105	48164	47647	47698	4	4126		_ 19	_ 45q	_ 3	+ 30	+ 98	+ 403	+ 50
TOTAL ASSETS.	-								101 5								
Total Bullion.	+ 31	24269						- 6	- 382 Sovereigns	-LONDON.							the second se
LONDON SILVER-Available	+ 5	5 342	342	2 342	- 340	342	343	11	CLEARING	HOUSE.	17368	17 647	18 674	18 039	16835	16474	105,037
Reserve & Ct. of Deposits and Post Bills	- 2.2	361	38:5	38.8	39.3	40'3	40.1		4 4			- Common Party	3	1.15			Mar and and a state
									and the second second								

X

MINIMUM	RATE	OF	DISCOUNT	3-	31/2	

BALANCES.

4 V/

			31/2										,			1	
January 1881	Variation from previous Wednesday.	Wednesday,	Thursday,	Friday,	Saturday,	Monday,	Tuesday	-	Jan	mary_1881	Thursday,	Friday,	Saturday,	Monday,	Tuesday,	Wednesday,	WEEK'S Total.
Issue Department.									Accu	e Department.							
Gold Bullion	359	8 2 2 5	9 4 4 5	8 2 6 2	8 5 4 5	8597	8184			(Воиснт	-	41	4	20	-	1	66
, Coin		14 8 5 6							41	SOLD	-	3		_	103	11	117
"Com Silver	+ 200		14 000	14 002	14 904	14910	14 900	+	74 (	GOLD	_	-					
Buter		c						-		COIN (+ or -)							120
BULLION TOTAL.	_ 102	23081	23 028	23145	23171	23 202	23 114	+	33	(CON(+01-)	- 53	+ 79	+ 22	+ 11	+ 15	+ 104	+ Imports 178
NOTES TOTAL.		38 081	38 028	38 145	38171	38 202	38 114	-								53	Exports -
Viz.—with Public	1.0.5	+					26532		17						- la	l mercase	fors 190
" Bank								-	Tor	Bullion(+ or -)	53		. 5 h		_ 88	. 04	+ 127
				400	11 590		11 582	T		TAL BULLION (+ or -)	_ 00	+]	+ 20	+ 01.	_ 00	+ 94.	+ 121
Banking Department.	to Andit Roll _ 4275	Sin			322				0.1.	ling Department.							at Fil
Exchequer	[ 177	998			969		1201			LONDON SReceived	10279	1 1 1 1 1 1 1 1 1 1 1 1 1 1 1 1 1 1 1				7481	76 546
PUBLIC. Other Public Deposits	_ bit		1539	1365		1310	1 446		. 211 -	DEPOSITS. Withdrawn	10453	23 237	14 671	11 650	9 683	8175	77 869
-3910 5162 Council of India	+ 69-	1 1 0 5 3	174	626	592	580	708	1	. 345		- 174	+1143	- 625	_ 560.	_ 413	- b94.	- 1323
Chancery		1 1 046				1	1	. +	U	(L	46	20	88	48	15	4	224
PRIVATE. S Bankers		510160								<b>Discounts.</b> ON $\begin{bmatrix} 2 \\ C \end{bmatrix}$	13	20	39	31	27	13	145
+ bo4 25.339 Other Private Deposits	- 20	1 15 1 79	15374	- 15392	15 618	15040	15 525	4	-1465	- 43 [ <i>C</i>		1.5			45	<i>b</i> -	369
Deposits Total.	3301	30501	30 3 55	31285	30 741	30104	30014	-	487	Total On	59	42	127	79	42	20	209
Post Bills.		303		3	3	3	3			$O_{\rm FF} \int L$	12	6	47	16	20	10	111
CAPITAL & REST.	II			- 17 852	17 852	17 852	17852				30	13	58	17	35	16	169
TOTAL LIABILITIES.		+							490	TOTAL OFF	42	19	105	33	55	26	280
		+						1 -		TAL DISCOUNTS (+ or -)	+ 17	+ 23	+ 22.	+ 46	_ 13	- 6-	89
Government Securities							14353			(B	T I	lab		-			216
Deficiency Advances	- 600						1 500		900	Advances. $O_N \left\{ L \right\}_s^{2}$	400	2094	191	251	-	334	
+ 473 2660 Discounts, London Country	+ 39						1 5 90		21)+	+ 95 lc	4	2	20	4	-	-	3 273
London	- 327						5 0 4 5		1387	TOTAL ON	423	2292	211	255	1	337	3 519
-3303 Strig Advances, Country	_ 2	4 296	0 293	3 282					. 205	- 158 5521 CB	-		175	128	138	75	516
8139 Unproductive Securitie	* 2			1 494		•			. 360	$O_{FF}$ $L_{s}$	491	1128	312	666	252	938	
Other Securities		6 12 292						+	. 25		1	13	20	4	Ь	-	3 787 50
Rev. Advs 61 SECURITIES TOTAL.	_ 343	136078	35843	336844	36 255	35 517	35500	-	578	TOTAL OFF	498	1141	504	798	396	1013	4353
Int. Antd 103 (Notes	+ 30:	5 11 532	11 530	11514	11 590	11 678	11 582	+	50 Tor	AL ADVANCES (+ or -)	- 75	+1151	- 296.	_ 543_	- 395	- 676-	- 834
Sundries. 230 Cash in Gold Coin	- 41	+ 488	5 573					1.+	- 30								
394 Silver Coin		+ 558			-			- +	- 8	Discounts & Advances.	- 58	+1174	- 274.	- 497-	- 408	_ 682_	- 745
RESERVE TOTAL.	+ 26	3 12 578	5 12 664	+ 12 593	12638	12 730	12 666	+	- 88	Secepts	10 891	25199	14 996	11933	9796	8452	81 273
Reserve—London.	+ 50	11 551	11 599	111844	11 838	11 838	511848	+	297	LONDON. Payments	10 849	24954	15 002	11 933	9 786	8452 8463	80 987
	-	3 48 656							4.90			+ 245.				1)	
TOTAL ASSETS.																	
Total Bullion.	- 14	2 24 127						+	TI Se	overeigns-LONDON.	1						- 31
LONDON SILVER-Availabl	e +	345				346		. +		LEARING HOUSE.	15 623	63 080	28 111	20 009	17 008	12791	156 622
Reserve & Ct. of Deposits and Post Bill	\$ + 4.7	40.8	8 41.3	40	40.	1 41.0	41.7	+	9						-		
	line 3					1 at a											

.

# BALANCES.

1		1	1	1			- 1					~	75 1	(There does	TTT June Jaco	117 '
January 1881	Variation from previous Wednesday.	Wednesday,	Thursday, 20	Friday,	Saturday, 22	Monday,	Tuesday 25	1	January 1881	Thursday,	Friday,	Saturday,	Monday,	Tuesday,	Wednesday, 26	WEEK'S Total.
Issue Department.									Issue Department.							
Gold Bullion	12	\$ 174	8210	8 7 7 5	8 2 3 3	8250	8 2 85		(Rought	36	17	8	27	25	31	144
" Coin			15 0 24			1		U:	+108 Sold	-	2		1	2	-	5
,, com	+ 14	10 000	10 0 -4	10 0 3 5	10 000		10 100		+ 180 GOLD COINED							
								1	Coin (+ or -)	5.1			-	1	ar	5.5.5
BULLION TOTAL.	+ 96	23177	23234	1 23 278	23 302	23 335	23465	h	+288	+ 11	+ 29	Monk Tides 30.	Jo M. Video 5	+ 101	+ Dotal me	Lease of Soliz 63
NOTES TOTAL.		138 177	38234	- 38278	38 302	38335	38465		Lake and the second						2	mporto -
Vizwith Public			26286						- 242					7 m greland 100	F. Scott & 65	
" Bank			- 11 949						+ 530 TOTAL BULLION (+ or -) .	. 57	. 44	. 70	. 33	1 130	+ 106	+ 394
Quality Demotional	Thortissue			350			350			+ 1	+	+1	T	+	T - 0 -	F I.
Banking Department. (Audit Roll	to hidit Roll	5		263					Banking Department.		0	<i>a</i>	~1.		0.00	55 0 0 5
Exchequer	1 60%					2442				•				9293		53092
PUBLIC. Other Public Deposits	520	8 1120	1 1501			1 3 3 5			+ 1036 DEPOSITS. Withdrawn + 373 + 1046	9009	8325	8 704	8 8 54	9171	8008	52 071
- 499 4 663 Council of India	_ 450	594	\$ 817	600	666	539	605			+ 611	+ 199	+ 27	- 217	+ 122	+ 279-	1021
Chancery	_ 3	104	1 737	735	725	759	746		- 295)			56				355
PRIVATE. S Bankers			0 9980						- BIL Discounts. ON C	12	31	24	12 47	74	170	169
-365 24 974 Other Private Deposits	+ 113	15 294	4 15 1 4:	3 14985	14 779	14898	14 704		- 5905 077	5.6						
DEPOSITS TOTAL.	- 864	20 63.	30183	530090	30 073	29862	30006	Y	TOTAL ON + 3bg	27	69	80	59	111	178	524
Post Bills.		272		25	25	25	25		$O_{\rm FF} \begin{cases} L \\ \end{bmatrix}$	9	16	19	37	17	12	110
CAPITAL & REST.			5 17 875	17875	17875	17 875	17875			21	9	53	17	16	12	128
TOTAL LIABILITIES.	_ 875	47784	448310	48 224	+48198	47 987	48131		+ 347 TOTAL OFF	30	25	72	54	33	24	238
Government Securities		14 3.5 5	3 14 3 53	14 353	14 3 5 3	14 353	14 353	1	TOTAL DISCOUNTS (+ or -)	_ 3.	+ 44.	+ 8	+ 5	+ 78	+ 154 +	- 286
Deficiency Advances	_ 900		-	-					— (L{ <sup>B</sup>	55	-	143	-	-	100	309
+ 89 2749 Discounts, London Country			1 1590	0 1603	5 1 642	1617	1674		+ 87 Advances. ON	830	150	10	343	512	195	2040
+ 89 2 149 Discounts, Country	_ 21		2 1156						+ 45 + 182 10	D		1.7	-	2	3	26
_ 834 4 6 45 Advances, {London	- 814	1	9 480.						- 82 ST TOTAL ON	893	151	165	343	514	309	2315
<u>1394</u> <u>Unproductive Securitie</u>	s + 415									30	135	80	-	-	152	397
Other Securities	s+ 4 25		12312				A REAL PROPERTY OF THE PARTY OF	1	- 203 Lev. Advancer OFF LS	417	50	225	645	543	130	2010
			0 35 2 44	-			-	-	- 165 TOTAL OFF	456	188	318	646	51.5	505	30
Rev. Advs., 479 SECURITIES TOTAL. Int. Antd., 97 (Notes				-										547	282	2437
Sundries							12 342	1	+ 530 TOTAL ADVANCES (+ or -).	+ 437.	- 37	_ 153	_ 303	_ 33	+ 27 -	- 62
230     Cash in     Gold Coin       806     Silver Coin		563				1	563		Discounts & Advances.	+ 434.	+ 7.	145	- 298	+ 45	+ 181 -	- 224
		15 0.11	41306	12010	13 5 7 6	13404	13426									
RESERVE TOTAL.			7 11 983					1	LONDON	9 009	8547	gabb	9 190	9035	8 500	55 193
Reserve—London.					The second second				+ 742 Payments	9 140	0041	0 100	9001	9010	0000	54 350
TOTAL ASSETS.	- 875	- 47 7 84	448310	048221	48 199	\$47987	48131	_							+ 100 +	and the second s
Total Bullion.	1 15	2 24 299	1 24 348	24360	24320	24373	24 549		+ 270 Sovereigns-LONDON.	13527	13528	13 501	13 493	13638	13719	+ 192
London Silver—Available		341	349	8 340	343	5 346	350	1						13462	and the second sec	
Reserve & Ct. of Deposits and Post Bills			42.0				443		+ 1.7	9902				10 402	10 0 11	92 994
There is a strong supporte and son pitte	+	an		1	-											

# BALANCES.

Dannan 1881. Variation from previous Wednesday, Thursday, Friday, Saturday, Monday, Tuesday Wednesday. 26 27 28 29 31 17eb:	January 1881 {Thursday, Friday, Saturday, Monday, Tuesday, Wednesday, Week's TOTAL.
Issue Department.	Issue Department.
Gold Bullion + 139 8313 8353 8404 8404 8466 8485	+ 172 BOUGHT 40 01
"Coin + 255 15 258 15344 15 476 15 528 15 532 15 537	+ 279 GOLD SOLD
Silver	
BULLION TOTAL. + 394 23571 23 697 23 880 23 93223 99824 022	+ 451 $(COIN(+OF-))$ + 86 + 132 + 52 + 4 + 5 + 37 + $luporb$ 154
NOTES TOTAL. 138 571 38 697 38 980 38 932 38 998 39 022	Finited 80
Vizwith Public _ 352 26 013 25 988 26 133 26 151 26 222 26 439	Frideland 10 Frideland 40 Total mericase of UN: 415
"Bank 146 12 558 12 709 12 747 12 781 12 776 12 583	+ 25 TOTAL BULLION (+ or -) + 126 + 183 + 52 + 66 + 24 + 205 + 656
Banking Department. Short issued 350 350 300 300 250	Banking Department.
(Audit Roll - 93 206 186 221 207 188 215	+ 9 LONDON Received 8548 18987 10396 11 513 11 639 11 324 72407
Exchequer     + 1190     2 790     2 885     3 125     3 3 b8     3 7 b     3 9 12       PUBLIC.     Other Public Denosits     + 247     1 37b     1 4 29     1 310     1 4 35     1 2 b 4     1 0 47	+1122 DEPOSITS. Withdrawn 8130 15 225 10 524 11 20511 124 11 184 71 465
PUBLIC.       Other Public Deposits       +       247       137b       1429       1310       1435       1264       1047         +       1008       5671       Council of India       -       12       582       581       568       555       536       836	- 029 + 1044
Chancery _ 324 717 723 689 697 692 705	
PRIVATE. Bankers + 293 9973 10 062 10841 10 329 9193 9885	$\begin{bmatrix} -88 \end{bmatrix} \begin{array}{ccccccccccccccccccccccccccccccccccc$
-225 24749 Other Private Deposits _ 518 14 776 15098 14982 15001 15 562 15015	TOTAL ON 26 63 70 80 191 62 492
DEPOSITS TOTAL. + 783 304203096431736316023120831615	+119.5
Post Bills. $272$ $25$ $25$ $25$ $25$	OFF
CAPITAL & REST. + 11 17 886 17	
TOTAL LIABILITIES. + 794 48 578 49 100 49872 49738 49 344 49751	+1173 TOTAL OFF 18 30 70 44 19 30 211
Government Securities _ 14 353 14 353 14 353 14 353 14 353 14 353	= TOTAL DISCOUNTS (+ or -) + 8 + 33 = + 36 + 172 + 32 + 281
Deficiency Advances	$ \begin{array}{c ccccccccccccccccccccccccccccccccccc$
+286 3035 Discounts, London + 245 1832 1833 1855 1869 1901 2045 Country + 41 1203 1210 1221 1207 1211 1239	$\begin{array}{c ccccccccccccccccccccccccccccccccccc$
(Jondan 59 1, 311 4573 5340 5105 4 b5b 45ba	+ 2587 TOTAL ON 451 1219 142 481 271 248 2812
- b2 4000 Advances, Country _ 4 272 271 276 274 274 272 "	1 1.901 - 3 155 39
<u>1618</u> Unproductive Securities 184 622 678 693 698 710 762. Other Securities 512312123121231212312123121231212312123	The Have Advide OFF is 185 439 236 882 352 100 2994
Rev. Advs. 296 SECURITIES TOTAL. + 35 34 905 35 230 36050 35 818 35 417 36013	+1108 TOTAL OFF 190 447 379 930 360 735 3041
Int. Antd. 95 Sundries. 231 Cash in Cold Coin + 8 545 571 484 550 565 572	+ 25 TOTAL ADVANCES (+ or -) + 261 + $772 - 237 - 449 - 89 - 487 - 229$
$\begin{array}{c c c c c c c c c c c c c c c c c c c $	$+ \frac{27}{13}$ Discounts & Advances. $+ 209 + 805 - \frac{237}{13} - 413 + 83 - 455 + 52$
Reserve Total + 139 13 6 13 13 6 10 13 522 13 9 20 10 9 2 10 10 10 10 10 10 10 10 10 10 10 10 10	+ b5 + 50b LONDON. Receipts 8 778 19 290 10 723 12 333 12 084 12 095 75 303 Payments 8 621 18 968 10 714 12 315 12 084 12 080 74 782
hav 18 550 10 100 10 900 10 50 10 500 10 51	
TOTAL ASSETS. + 194 485784910049872497384934449751	+1173 + 157 + 322 + 9 + 18 = + 15 + 521
Total Bullion. + 409 24 686 24 858 24 955 25 091 25 149 25 197	+ 491 SOVEREIGNS-LONDON. 13766 13816 13961 13963 13986 14081 + 362
LONDON SILVER-Available + 7 353 363 365 363 360 358	+ 5 CLEARING HOUSE. 14 285 56 572 19 857 17 563 16 122 20 207 144 606
Reserve & Ct. of Deposits and Post Bills + 1.4 44-5 44-4 43-2 43-7 44-2 43-1	- 14

BALANCES.

February 1881	Variation from previous Wednesday.	Wednesday,	Thursday, 3	Friday,	Saturday, 5	Monday,	Tuesday C	February 1881	Thursday,	Friday,	Saturday, 5	Monday,	Tuesday, 8	Wednesday,	WEEK'S Total.
Jssue Department. Gold Bullion " Coin Silver							8993 15 710	Jssue Department. + 340 + 136 GOLD BOUGHT SOLD COINED	13	185	11 -	52	73	232	572
Bullion Total. Notes Total. Viz.—with Public		39227		39 551	39574	39 643	39 703		+ 90 Freder 36 Freder 20	+ 36	+ 6	+ 17	13 50 48	+ 7	I 4 3 Exports 48
,, Bank			13 167				25 964	- 349 + 825 TOTAL BULLION (+ or -)	+ 103	+ 221	+ 23	+ 69	+ 60	+ 239	+ 715
Banking Department. PUBLIC. Audit Roll Exchequer Other Public Deposits	Short issued to Audit Roll + 1289 - 371	203	11		200 213 5099			Banking Department. - 14 LONDON Received DEPOSITS. Withdrawn + 447 + 1896			1	(	10 34b 9 578		59.055
+ 995 <u>6666</u> Council of India Chancery PRIVATE. Bankers + 147 24 896 Other Private Deposits		0 9869	708 719 9682	9566	9207	690 8997	1 1	$\begin{array}{c} + 119 \\ - 23 \\ - 155 \\ - 295 \end{array} \begin{array}{c} \text{Discounts.} & \text{ON} \end{array} \begin{cases} L \\ C \\ \end{array}$	32 40	+ 224 47 85	29 52	+ 174 31 14	72 63	+ 482	282 287
DEPOSITS TOTAL. Post Bills. Capital & Rest.	- 4:	2 230		25	25	25	33008 25 17916	$+ 144b$ $OFF \begin{cases} L \\ C \end{cases}$	72	132 40 45	81 27 43	45 26 31	135 18 17	104 38 27	569 160 181
	T		1		1			TOTAL DISCOUNTS (+ or -)	29	85	70	57	+ 100	+ 39	341 + 228
Government Securities Deficiency Advances + 281 <u>3316</u> Discounts, {London Country	+ 22.		2078	5 2085	2087	2092	- 14 352 2 146 3 1359	+ 100 + 189 10		120	103 35 38	100 225 1	530	100 132 5	423 942 61
- 229 <u>4 354</u> Advances, <i>London</i> <i>Country</i> <u>7 6 70</u> <i>Unproductive Securitie</i>	220	9 4 08 272 4 76	2 3932 2 269	269	262	2 2 63		+ 377 + 370 $ + 370 + 370 $ $ + 182 $ $ + 182 $ $ + 182 $ $ + 182$	6  152	143	176	32b 105 194	538	237	142b 328 446 63
Other Securities Rev. Advs. 446 SECURITIES TOTAL.			2 35 4 7			and the second se		TOTAL OFF	161	126	45	299	8	- 18	837
Int. Antd & 7 Sundries <u>233</u> <u>266</u> Cash in { Silver Coin	+ 9	9 644	4 b55 8 599	624	590	595	613	+ 82.5 TOTAL ADVANCES (+ or -) - 12.4 + 2.5 Discounts & Advances.	_ 112	+ 64	_ 38	+ 15		+ 258	+ 817
RESERVE TOTAL. Reserve—London. TOTAL ASSETS.	+ 52	1 13 200	0 13 368	13 550	13 651	13 780	2 14872 13964 251174		8717	10 493	9157	9069	10 504 10 329 + 175.	9 685	57 450
TOTAL ASSETS. Total Bullion. London Silver—Available Reserve & Ct. of Deposits and Post Bill	+ 17 e +		25581		525778 387	2584-	1 25 83b + 385	+ 377 Sovereigns-LONDON.	14 135	14 147	14 144	14 148		14 066	

BALANCES.

Februa	vnj1881	Vario from pr Wedne	revious	Wed	nesday,		rsday,		iday,	Satu	urday,		nday,		esday 5
Issue Departmen	nt				1					1					-
Saant Sethuring	Gold Bullion	10.00	5-12	a	225	0	312	.9	371	9	451	9	553	9	592
	,, Coin	T	143	15	717	15	829	15	876	15	921	15	948	15	946
	Silver	+			1.1	-	1		- 1 -						1
				-						1					-
	BULLION TOTAL.	+			942										
	NOTES TOTAL.			39	942	40	141	40	247	40	372	40	501	40	538
	Viz.—with Public			-	896							-			and the second se
		41													
	" Bank				046	14	344	14	277	14				14	995
Banking Depart	ment.	Short to Audi	t Roll }		200		200		150		150		150		150
	Audit Roll	_	28		175		163				565		189 869	5	114
PUBLIC.	Exchequer	+ '			440						330		132		152
	Other Public Deposits	+	440		440		400	-	625		610				715
+ 1952 8 618	Council of India	+	42		688		695		660		644	-	665		655
PRIVATE.	( Bankers	-	300		167	11	460	11	585	11	382	- 10	631	10	347
+ \$6 24 982		+	214	14	815	15	156	14	94-	14	786	14	787	14	649
+ 86	( o mor 1 round 2 of come			-		-	1	1							
	DEPOSITS TOTAL.	+ 2			600									34	813
	Post Bills.	+	38		268		25		25		25		25	1	25
	CAPITAL & REST.	+	14	17	930	17	930	17	930	17	930	11	930	11	930
	TOTAL LIABILITIES.	+ 2	.090	51	798	53	123	53	709	53	693	53	079	52	993
	Government Securities	_	١	14	352	15	828	5 15	829	5 15	829	6 15	829	\$ 15	828
	Deficiency Advances	_											1 -		
. 354	4 Discounts, London	+	1 2 2	. 2	179	2	230	> *	2254	1 2	194	- 2	168	2	139
	( )	+	106	1	365	1	393	5 1	393		35		543	2	536
+ 589 494	3 Advances, London	+	591	4	5 0 7 3	4	5.50		27	+ 4	275		272	_	53b 219 713
+ 389 849	Country Unproductive Securitie	-	150		055		921		921		88:	3	785	the second	773
	Other Securities	•+		12	. 7 7 3	12	6 89	5 12	- 680	3 12	- 680	6 12	688	12	800
Lal	SECURITIES TOTAL.	- 1	005												1901
Rev. Advs 636 Int. Antd 86															
Sundries 233	Contin Notes	+ '	1132	- 14	56	- 4	589	6	600		575	-	582		995
955	Cash in Gold Coin	-	30		621	T	620		630	5	662	-	668		626
1	Silver Coin														
11.1	RESERVE TOTAL.	+ '	1 085	15	23	13	301	10	50-	115	gan	1.	i o c L	15	292
	Reserve—London.														193
-	TOTAL ASSETS.	+2	.090	5	1798	3 53	3723	3 53	5709	853	3693	3 5 3	5070	152	- 993
	T. 1. 1 90. 11:														835
	Total Bullion.	+	50	1	389		373	,	374	+	406	)	411		411
	ONDON SILVER-Availabl		50		0.00	1	1		120	z	i.i.		1. her		ALC: NO.
· Reserve p C.	t. of Deposits and Post Bill	s +		E -	44'0	1	43.4		43		H.H.		401		46.4
A CONTRACTOR OF A CONTRACTOR															

( Thursday, February 1881 10 Jssue Department. 81 BOUGHT +367 SOLD + 229 GOLD COINED Coin(+or -)\* Australia 50 7 " + 596 \_ 353 +949 TOTAL BULLION (+ or -) + 199+ Banking Department. + 6 LONDON Received 22 988 9 +1501 DEPOSITS. Withdrawn 21 192 9 -288 +1199 + 13 +1796+ 60 L + 180 Discounts. ON 43 - 1665 C TOTAL ON 103 + 1213  $O_{FF} \int L$ 9 C 15 24 TOTAL OFF +1195 +14 b TOTAL DISCOUNTS (+ or -) + 79+  $\begin{array}{c} 4 \circ \\ 1 \circ \\ 1 \circ \\ 3 - 5 \circ \\ 3 + 8 & \end{array} \quad O_N \begin{cases} L \\ s \\ C \end{cases}$ 621 - 19/3485 5 -1137}-1128 + 9}-1128 3815 717 + 9 3815 - 182 Pir Habandove OFF  $\begin{bmatrix} L \\ s \end{bmatrix}$ + 29 + 22 Victoria  $\frac{3}{2}$  of  $\frac{1}{2}$ - 107 Canada  $\frac{1}{2}$  of  $\frac{1}{2}$ + 134 TOTAL OFF 3 550 5 558 +949 TOTAL ADVANCES (+ or -) + 159+ + 62 + 50 Discounts & Advances. + 238+ +1061 SReceipts 23452 LONDON. Payments 23 191 +1009 + 261+ +1195 + JOB SOVEREIGNS-LONDON. 14 165 14 + 22 CLEARING HOUSE. 48920 11 +1.5

Friday,	Saturday,	Monday,	Tuesday,	Wednesday,	WEEK'S Total.
					427
59	80	107 5		. 22	427 5
47	+ 45	+ 27	- 2	+ 98	Importo 327 Exporto 75 Exporto 410
Instralia 5			30	I'm Speland 25 Tal merila	re option 410
106	+ 125	+ 129	+ 37	+ 153	+ 749
hac	0.000		0 4 00	0 110	69 197
1 322			9299 9288	8 831	67 620
	- 187.			+ 279	+ 1577
31	5	20	2 20	8 5	132
14	29	19 39	22	13	262
13	65	46	31	12	176
12	6-7	33	17	17	161
25	132	19	48	29	337
26	- 98.	_ 40	_ 26	_ 16.	- 75
20	-	11	1	-	123
48	31	6	16	4	726
71	32	18	47	15	900
15	100	100	263	100	318
41	2.29	681	23	40	1804
58	329	782	286	140	2153
13	- 297	- 764	- 239	_ 125	_ 1253
39	- 395	_ 804	- 265	_ 141	- 1328
9790	9508	9967	9640	9321 9114	71 708
				+ 207	
				14 324	+ 258
p 20.1	18 221	11 000	16905	16 328	134 347

MINIMUM RATE OF DISCOUNT 3/2 -	3% BALANCES.	OPERATIONS.
February 1881	Variation from previous Wednesday.Wednesday, IbThursday, Friday, I8Saturday, Monday, I9Monday, Tuesday	Friday, Friday, Saturday, Monday, Tuesday, Wednesday, WEEK'S TOTAL.
Jssue Department. Gold Bullion " Coin Silver	+ 422 9 647 9 692 9735 9762 9816 9978 + 327 16 044 16 168 16 208 16 250 16 305 16 341	Jssue Department.     45     43     33     54     162     55     392       + 331     BOUGHT     45     43     33     54     162     55     392       + 297     GOLD     COINED     COINED     6     6     6     6
NOTES TOTAL.	+ 149 {25 bg1 25 8b0 25 943 20012 20121 20319 40 bg1 40 8b0 40 943 41 012 41 121 41 319	$+ b_{28} \qquad (COIN(+Or-)) + 124 + 40 + 42 + 55 + 3b + 9 + 30b = 30$
Viz.—with Public ,, Bank	- 462 25434 25 415 25450 25 209 25 103 25 253 + 1211 15 257 15 445 15 493 15 803 16 018 16 066	$\frac{-181}{+809 \text{ TOTAL BULLION}(+ \text{ or } -) + 169 + 83 + 69 + 109 + 198 + 64 + 692}$
Banking Department. Audit Roll	Short issued? 150 150 100 100 100 100 terrudit Roll? 168 154 197 193 185 180	Banking Department.
PUBLIC. PUBLIC. PUBLIC. PUBLIC. Council of India		$\begin{array}{c} +377 \\ +437 \\ +437 \\ +755 \end{array} Withdrawn \\ qo21 \\ 8567 \\ q \\ 635 \\ 8790 \\ 9797 \\ 8108 \\ 53 \\ 918 \\ \end{array}$
PRIVATE.   Bankers	- 44 644 688 673 669 657 621 + 418 10 585 10 080 9869 9570 9173 9239	$\begin{array}{c} - \frac{48}{23} \\ - \frac{134}{23} \\ - \frac{134}{23} \\ \end{array} \begin{array}{c} Discounts. \\ ON \end{array} \begin{cases} L \\ 18 \\ 18 \\ 18 \\ 18 \\ 18 \\ 18 \\ 18 \\ $
+ 313 25295 Other Private Deposits DEPOSITS TOTAL.	- 105 14 710 14 763 14 65 7 14 728 15200 14 53 7 + 1563 35163 35271 35232342573437434399	$\begin{array}{c ccccccccccccccccccccccccccccccccccc$
Post Bills. Capital & Rest.	$\begin{array}{r} + 39 \\ - 36 \\ 232 \\ + 39 \\ 1796 \\ 1796 \\ 1$	$OFF \begin{cases} L & 10 & 14 & 30 & 18 & 40 & 14 & 126 \\ c & 28 & 26 & 40 & 21 & 44 & 30 & 189 \end{cases}$
	+ 1566 53364 53490 53451 52476 52593 52618	-746 TOTAL OFF 38 40 70 39 84 44 315
Government Securities Deficiency Advances - 75 <u>3469</u> Discounts, {London Country	+ 1475 15829 15830 15830 14830 14830 14831 - 44 2135 2143 2147 2121 2124 2091 - 31 1334 1313 1322 1309 1313 1276	$\begin{bmatrix} -998 \\ -1000 \\ + & Mer^{-3}0 \\ -44 \\ -58 \end{bmatrix} \frac{-102}{3367} = \begin{bmatrix} -13 \\ + & 13 \\ -102 \\ -58 \end{bmatrix} \frac{-102}{3367} = \begin{bmatrix} -13 \\ + & 13 \\ -102 \\ -1$
-1253 <u>3690</u> Advances, London Country <u>159</u> Unproductive Securities	- 1273 3400 3257 3255 3155 3243 3256 + 20 290 292 290 260 257 264 s- 161 794 905 834 741 543 527	$ \begin{array}{ c c c c c c c c c c c c c c c c c c c$
Other Securities Rev. Advs 473 SECURITIES TOTAL.	+ 231 13 004 13 004 13 004 13 004 13 004 13 004 + 219 36 786 36 744 36 682 35 420 35 314 35 249	$\begin{bmatrix} 0 & 5 & 3 & 43 & 4 & - & - & 53 \\ \hline -1537 & TOTAL OFF & 328 & 10 & 145 & 12 & 81 & 13 & 589 \end{bmatrix}$
Int. Antd 54 Sundries 4237 Cash in <u>194</u> Cash in Silver Coin	+ 1211 15257 15445 15493 15803 16018 16066 + 83 647 605 581 564 556 602 + 53 674 696 695 689 705 701	$\frac{+809 \text{ TOTAL ADVANCES}(+ \text{ or } -)}{-45} = \frac{141 - 4}{-130} + \frac{85}{55} + \frac{20}{-45} + \frac{321}{-151} = 151$
RESERVE TOTAL. Reserve—London.	+ 1 347 16 578 16 7 46 16 769 17 056 17 279 17 369 + 1 216 15 400 15 552 15 749 15 883 15 978 16 299	+ 791 LONDON. Receipts 9406 8831 9730 9076 10323 8527 55 893
	+ 1566 53364 53490 53451 52476 5259352618	$\begin{array}{cccccccccccccccccccccccccccccccccccc$
Total Bullion. London Silver—Available Reserve & Ct. of Deposits and Post Bills		+ 610 Sovereigns-LONDON. 14 367 14 383 14 413 14 438 14 463 14 415 + 91 + 21 CLEARING HOUSE. 14 271 15 879 14 858 17 115 15 791 15 360 93 274

### BALANCES.

March 1881	Variation from previous	Wednesday,	Thursday,	Friday,	Saturday,	Monday,	Tuesday	Ň	Man	ch 1881	f Thursday,	Friday,	Saturday,	Monday,	Tuesday,	Wednesday,	WEEK'S Total.
	Wednesday.	12	3	4	. 5	7	8			1001	13	4	5	7	8	9	
Issue Department.									Issue Der			2.5	E.			hu	
Gold Bullion		9878							+ 369	BOUGHT	19	83	54	204	14	67	441
,, Coin	+ 14	116497	16 491	16 460	16479	16486	16493	*	- 4 GOLD	SOLD					0	100	103
Silver		-						14.		COINED							
BULLION TOTAL.	_ 8	26375	26388	26 440	026513	26724	26 7.40	1	+365	COIN(+ or -)	- b	- 31	+ 19	+ 7	+ 7	+ 125	+ Importo 121
NOTES TOTAL.		41 375	41388	41 44 0	541513	41 724	41 740	1						3mN. Zealan 25		F. Australia 75 F. Justralia 75	Exports -
Vizwith Public	1 493	25 7 52							_ 310							Joli	I moreave 117 185
" Bank		15623							+ 675 TOTAL BU	(100)(+0)(-)	. 13	.55	1 43	. 711	+ 16	+ 92	+ 457
Banking Department.	- 001	15 0 25	10 10 1	110 0 10	10 9 10	10 297	10 298	-			+	+ 02	+ 10	+ -11	+ 10	+ 92	+ 401
Audit Roll	+ 22	241	233	3 229	1 226	217	213		Banking Z		8827	0 5 Fb	7 0 4	15 9 59	5215	o tot	rh / 25
Exchequer	+ 293	8134							+ 253 LONDO	ing i				13 858	• 1	920.5	56 437
PUBLIC. Other Public Deposits	- 27	1 1			1 1010			-	+ 455 + 850	I W unaraion						9169	56 746
- 50 10.522 Council of India Chancery	- \$0	533			-				+ 134		_ 64	_ 364	- 432	+ 561	- 46	+ 36	- 309
PRIVATE. (Bankers	I 913	5 10 402							+ 45 Discou	nts. ON $\int L$	15	13	14	19	.5	3	bq
+1501 25 700 Other Private Deposits		15298							- 277 - 102		19	49	36	34	21	4	163
DEPOSITS TOTAL.		36 5 6 6	51.10.	25 5 11	251,6	21.14	54244	F	1	Cotal On	34	62	50	53	26	1	232
Post Bills.	+ 148	36 222		25	25	25	25		- 161	$O_{\rm FF} \int L$	65	94	91	53	14	38	355
CAPITAL & REST.		18 256							'		37	46	42	- 22	13	33	193
TOTAL LIABILITIES.	+ 1778	54 711	54 681	05425	153952	54649	54567	1	- 144	Cotal Off	102	140	133	75	27	71	548
Government Securities				2.6	214788				+1031 TOTAL DIS	COUNTS (+ or -)	<u> </u>	- 78	- 83	_ 22	_ 1	- 64	_ 316
Deficiency Advances	E	14 0 0 2	14 60 1	-14 00	214 1 0 0	10 0 00	13 800		- 44 7	hames in aut (B	Bohan -	-	-	-	-	2	2
+ 100 3463 Discounts, London		2089							- 251 Advan		82	23	6	35	3	-	149
(Country		1 1 3 7 4			1 .				- 11 3211		6	4			9	21	42
+1817 <u>5658</u> Advances, London Country	+ 180	5 285			3 249				-1618 - 39}-1657 4001	OTAL ON	88	27	1	36	12	23	193
$\frac{9.121}{Unproductive Securitie}$	+ 321				6 727	718			- 8 Revenue		185	353	360	100 58b	80	-	180
Other Securities		0 13 134	. 13 1 3 4	13 134	113134	13 134	13134			$C^{(1)}$	9	3	35	4	9	15	1587
Rev. Advs. 76 SECURITIES TOTAL.	+ 2368	37881	37 717	37 285	36718	39108	36 995		- 886 1	Cotal Off	194	3.56	395	bgo	192	15	1842
Int. Antd 498 (Notes	_ 50	1 15 623	15 700	15 67	015973	16 297	16298		+ 675 TOTAL ADV	ANCES $(+ \text{ or } -)$	_ 100	- 379	388	654	150	+ 8.	
Sundries 420 Cash in Gold Coin	- 8	-			5 551	531	562	1	+ 62								1
<u> </u>	- "	1 707	1 718	3 714	+ 710	713	712		+ 5 Discour	nts & Advances.	- 174	- 401	- 471	- 676.	_ 181	_ 56.	- 1965
RESERVE TOTAL.		0 16 830						Ť	+742	DON. $\int Receipts$	9149	9 191	8 501	14 655	7618	9291	59 011
Reserve—London.	_ 24	6 16 059	16 163	10 237	216288	16464	16 619		+ 560	Payments	9045	9728	8445	14 479	7463	9219	58 379
TOTAL ASSETS.	+ 177	854711	54 686	5425	1 539 52	54649	54567		144		+ 104	+ 69	+ 56	+ 176.	+ 155	+ 1/2.	
Total Bullion.	- 9	7 27 582	27650	027 730	727774	27968	28014	0	+ 432 Sovereid	ons-LONDON.	14460	14 453	14452	14 415	14 452	14 547	+ 125
London Silver—Available	- 24	+ 422	430	) 42	6 421	422	419									19 436	
Reserve & Ct. of Deposits and Post Bills	5- 3-1	6 46.1	46.5	5 47.1	1 48.2	48.1	4.8:3		+ 2.2		1 11	1					1 040
								1	the state								

# BALANCES.

11. 1 1001	Variation	( Wednesday,	Thursday,	Friday,	Saturday,	Monday,	Tuesday	1 .1 .1	( Thursday,	Friday,	Saturday,	Monday,	Tuesday,	Wednesday,	WEEK'S
March_ 1881	from previou. Wednesday.	st q	10	11	12	14	1.5	March 1881	10	11	12	14	15	16	Total.
Issue Department.								Issue Department.							
Gold Bullion	+ 336	0 10 214	10 215	10 116	10 119	9 845	9858	BOUGHT	1	2	3	-	1'3	34	53
" Coin Silver	+ 12	1 16 6 18	16 655	16 635	, 16 711	16 754	16795	+ 177 GOLD SOLD COINED		101		274		75	400
								COINED COIN (+ or -)						51	
BULLION TOTAL. Notes Total.	+ 457	26 832						- 179 (cont())	+ 37	- 20	+ 76	To Datavia 11	F. Australia 5	+ 34	+Importo 37
		41832	41 870	4175	141 830	41 599	141 653				50- 10		" Hamburg 32		Exports 21
Viz.—with Public	_ 381	+ 25369	25 351	25 43	125230	25133	25 3 53	- 15						the h	cleare gon 140
" Bank	+ 84	16464	16 519	16 314	-16 600	16 466	16300	- 164 TOTAL BULLION (+ or -)	+ 38	- 119	+ 19	- 231.	+ 54	- 7	- 186
Banking Department. (Audit Roll	33	3 208	5 201	195	5 192	189	186	Banking Department.							
Exchequer	+ 67"		8864	8 964	1 9093	9272	2 9181	1 350 pppogram					10669		64566
PUBLIC. Other Public Deposits	+ 250		1 246	1				+ 54 + 437	7214	9927	8026	9 532	9928	17 883	62510
+1043 115b5 Council of India Chancery	+ 11/			•			1 1	+ 38	+ 129	+ 75	+ 48	+ 266.	+ 741.	+ 197.	+ 2056
PRIVATE.   Bankers	_ 56.	7 9835	9 767	9358	8 9299	9 554	10147	$+ 312$ Discounts. ON $\begin{bmatrix} L \\ C \end{bmatrix}$	31 38	29	3	20	47	8	138
-1130 24 570 Other Private Deposits	_ 56:	3 14 7 3 5	514856	15 088	515218	15 101	14852	+ 117 + 429 = 10		19	29	0	14	3	108
DEPOSITS TOTAL.	_ 8.	136 135	36 244	36 041	036182	36 477	37001	TOTAL ON	bq	48	32	• 25	61	11	246
Post Bills. Capital & Rest.	+ 20			2.5		25	25	OFF	10	19	32	11	29	40	141
		18265						TOTAL OFF	31	35	69 101	21	17	21	200
TOTAL LIABILITIES.	_ 58	54 6 5 3	54 759	54 501	54 697	54991	55516	1 200	41	54		32	46	67	341
Government Securities Deficiency Advances	+ 103	1 15 8 63	15 863	15863	15863	15863	3 15 863	TOTAL DISCOUNTS (+ or -)	+ 28.	- 6	- bg	- 7-	+ 15 -	- 56.	- 95
19	- 28	6 180:	3 1 8 2 4	1 834	1 805	1 814	1832	+ 29 Advances. $O_N \begin{cases} L \\ s \end{cases}$	26	5	2	496	270	313	2161
- 316 3147 Discounts, [London Country	_ 3	0 1 3 4 4	41351	1 3 3.5	5 1295	5 1 279	1 1276	- 68/ 3108 la	1	٦	1	52	37	-	98
-1649 4009 Advances, London Country			13768					+ 1010 + 8 + 1018	27	21	3	664	bqq	1 5 5 3	2967
<u>1156</u> Unproductive Securities	s3	6 758	3 779	1 755	5 711	ייך	809	+ 51 Rev Advances OFF [L]B	1.5	-	-	11	-	-	11
Other Securities	-		13 134					+ 26 Ramegate Corpt la	3	1	-	52	120	741	1042
Rev. Advs 40 SECURITIES TOTAL.	- 979	036911	36969	36 950	136875	37309	137967	+105b TOTAL OFF	18	1	-	223	154	749	1145
Int. Antd 497 Sundries 221		116464	-				and the second second	- 164 TOTAL ADVANCES (+ or -)	+ 9.	+ 20	+ 3	+ 441 -	+ 545.	+ 804_	+ 1822
158     Cash in     Gold Coin       Silver Coin	+ 6	4 564 7 714		1				- 59 + 30 Discounts & Advances.	- 37.	+ 14		and the second se			
	1	219 742											10 885		
RESERVE TOTAL. Reserve—London.	+ 63	216691	16 765	16 84-	116 853	16 645	16851	TONDON	7325	10 036	8151	10 237	10 679	19 020	65627 65448
TOTAL ASSETS.		8 54 653												+ 19-	
	-	8 28 1 1 0						- 208 Sovereigns-LONDON.							
Total Bullion. London Silver—Available		+ 418			0 427		444								
Reserve & Ct. of Deposits and Post Bills		48.4	48.7		1 1 1 1 1 1 1 1	A STREET		+ 26 CLEARING HOUSE.	13 627	10 888	1 380	10 080	162373	50 021	138 430

# BALANCES.

March 1881 Variation from previous Wednesday, Thursday, Friday, Saturday, Monday, Tuesday Wednesday. 16 17 18 19 21 22	March 1881 Thursday, Friday, Saturday, Monday, Tuesday, Wednesday, WEEK'S TOTAL.
Issue Department.         Gold Bullion         , Coin         +         21116         Silver	$\begin{array}{c c c c c c c c c c c c c c c c c c c $
BULLION TOTAL.       186 26 646 26 735 26513 26575 26665 26 725         NOTES TOTAL.       41 646 41 735 41 513 41 575 41 665 41 725         Vizwith Public       211 25 157 25 434 25515 25246 25 252 25219	+ 19 + 19 $(Coin(+or-) + 8b + 25 + 2b + 24 + b0 + 11 + Importo 252 \exists m Mamburg45+ b2Coin(+or-) + 8b + 25 + 2b + 24 + b0 + 11 + Importo 252\exists m Mustralia20 \exists m N Zecland 21 \\ \exists m Sreland 30 \\ etal mereace of 101 280$
" Bank       25 1b 489 1b 301 15 998 1b 329 1b 413 1b 50b         Banking Department.       -       28 180 17b       172 508 1b7 1b4         Audit Roll       -       28 180 17b       172 508 1b7 1b4         Exchequer       +       b35 944b       9553 9735 90b7 8945 8b3b	+ $\frac{1}{1000} (+ \text{ or } -) + 89 - 222 + 62 + 90 + 60 + 83 + 162$ Banking Department. - 16 LONDON Received 13 630 9997 10995 9675 9381 7293 60971 DEPOSITS. Withdress 10 000 1000 10 000 10 000 10 000 10 000 10 000 10 000 1000 1000 1000 1000 1000 1000 1000 1000 1000 1000 1000 1000 1000 1000 1000 1000 1000 100000 10000 10000 10000 1000 1000 1000 10000 1000 1000 1000 1000 1000
PUBLIC.       Other Public Deposits $194$ $107^2$ $qqo$ $85b$ $1042$ $1382$ $188q$ $+331$ $118qb$ Other Public Deposits $-194$ $107^2$ $qqo$ $85b$ $1042$ $1382$ $188q$ $+331$ $118qb$ Ouncil of India $-7b$ $b45$ $8b5$ $752$ $b28$ $b32$ $b85$ Chancery $-6533$ $54b$ $513$ $514$ $514$ $513$ PRIVATE.       Bankers $+134711182$ $118211b2b$ $114151141b10581$ $qq37$	+ 817 - 9 + 40 + 716 - 296 - 300 - 530 - 598 - 453 - 1461 + 716 - 296 - 300 - 530 - 598 - 453 - 1461 + 716 - 296 - 300 - 530 - 598 - 453 - 1461 + 125 + 716 - 296 - 300 - 530 - 598 - 453 - 1461 + 125 +
$\begin{array}{c ccccccccccccccccccccccccccccccccccc$	$\begin{array}{c ccccccccccccccccccccccccccccccccccc$
TOTAL LIABILITIES.       + 1844       5b 4975713b       5b 790       5b 572       55 897       55 373         Government Securities       -       15 8b3	$\begin{array}{c c c c c c c c c c c c c c c c c c c $
$-95 \qquad \frac{3 \ 052 \ Discounts}{Country} \begin{bmatrix} London \\ 0 \\ Country \\ 4 \\ 1822 \\ \hline 8 \ 883 \\ \hline 8 \ 83 \\ \hline 8 \ 8 \ 83 \\ \hline 8 \ 8 \ 8 \ 8 \ 8 \ 8 \ 8 \ 8 \ 8 \ 8$	$ \begin{array}{c ccccccccccccccccccccccccccccccccccc$
$\frac{1}{125} \frac{1}{125} \frac{1}$	$ \begin{array}{c ccccccccccccccccccccccccccccccccccc$
$\frac{211}{842}  \begin{array}{c} Cash in \\ \hline 842 \\ \hline \\ Reserve Total. \\ \hline \end{array} \qquad \begin{array}{c} Gold \ Coin \\ \hline \\ 31 \\ \hline \\ 151 \\ \hline \\ 151 \\ \hline \\ 31 \\ \hline \\ 151 \\ \hline \\ 151 \\ \hline \\ 54 \\ \hline \\ 154 \\ \hline \\ \\ 153 \\ \hline \\ \\ 153 \\ \hline \\ \\ 153 \\ \hline \\ \\ 175 \\ \hline \\ \\ 153 \\ \hline \\ \\ 175 \\ \hline \\ \\ 153 \\ \hline \\ \\ 175 \\ \hline \\ \\ 153 \\ \hline \\ \\ 153 \\ \hline \\ \\ 175 \\ \hline \\ \\ 154 \\ \hline \\ \\ 155 \\ \hline \\ \\ 175 \\ \hline \\ \\ 155 \\ \hline \\ \\ 175 \\ \hline \\ \\ 155 \\ \hline \\ \\ 175 \\ \hline \\ \\ 155 \\ \hline \\ \\ 175 \\ \hline \\ \\ 155 \\ \hline \\ \\ 175 \\ \hline \\ \\ 175 \\ \hline \\ \\ 155 \\ \hline \\ \\ 175 \\ \hline \\ \\ 155 \\ \hline \\ \\ 175 \\ \hline \\ \\ 175 \\ \hline \\ \\ 155 \\ \hline \\ 175 \\ 17$	+ $17 \text{ TOTAL ADVANCES}(+ \text{ or } -)$ + $7b7$ + $24 - 2b7 - b80783 - 548 - 1487 - 30 + 21 Discounts & Advances. + 782 - 29 - 427 - b90 - 748 - 5b1 - 1 b73+ 8LONDON. Receipts 1375b 102b0 11408 10435 10271 7919 64.049$
Reserve—London.+ $179$ 16 $870$ 16 $851$ 16 $595$ 16 $638$ $16717$ $16905$ TOTAL ASSETS.+ $1844$ $56$ $49757136$ $56790$ $56572$ $5589755$ $373$ Total Bullion $22027890280102776727804278042789527960$	+ 35 LONDON. Payments 13 775 10 510 11 305 10 350 10 083 7851 $b3.946$ -1124 - 19 - 250 + 43 + 79 + 188 + $b8$ + 103 + 70 SOVEREIGNS-LONDON. 14 744 14 758 14 782 14 783 14 834 14 907 + 241
LONDON SILVER-Available + 30 448 449 449 449 446 448 463 Reserve & Ct. of Deposits and Post Bills _ 2.4 463 45-2 44.7 45.8 46.8 47.8	+ 15 CLEARING HOUSE. 31 9 61 19 464 25 411 14 222 15 112 17 562 123 732 + 1.5

# BALANCES.

,1 0	Variation	( Walnaday	<i>m</i> . 1	77.1	0.1	110.1								1	1
<u></u>	from previous Wednesday.		Thursday,	Friday,	Saturday,	Monday,	Tuesday	March 1881	Thursday,	Friday,	Saturday,	Monday,	Tuesday,	Wednesday,	WEEK'S Total.
Manual Denadoral	w canesaay.	1 23	24	2.5	20	28	29		24	25	26	28	29	30	
Issue Department.								Issue Department.			.1				21
Gold Bullion		9747						— 102 (Волент	•	1	16	2		-	21
" Coin	+ 232	17 061	17079	17076	17 030	17 035	17087	+ 26 GOLD SOLD		123				175	298
Silver								COINED							
BULLION TOTAL.	+ 162	26 808	26827	26 702	26 672	26679	26732	(COIN (+ or -)	+ 18	_ 3.	_ 46.	+ 5.	+ 52	+ 29	+ 1 , 55
NOTES TOTAL.					1		41 732		F. Egypt 50						Exporto -
Vizwith Public		-												Im Ireland 10	instant in t
							25 978	+ 747						the source of the	
" Bank	+ 80	516 597	16559	15 831	15797	15944	15 7 54	- 823 TOTAL BULLION (+ or -)	+ 19.	_ 125.	_ 30_	+ 7-	+ 53	- 146	- 222
Banking Department.			4					Banking Department.				-			
Audit Roll	- 10		157	153		149	and the second se	LONDON (Received	12920	10 142	a 343	8013	7276	14 095	61789
PUBLIC. Other Dublic Demosite	_ 55. _ 50	1	7923 2441		2617		7521	-13'1° DEPOSITS. Withdrawn							
- 30 <u>11 866</u> Other Public Deposits Council of India	+ 60			723	1			+ 963 - 575 (" """"""""""""""""""""""""""""""""	.5 050					13 929	62145
Chancery	+ 3		1 1	1				102	_ 130.	- 131_	- 243-	+ 20-	- 38.	+ 166-	- 356
PRIVATE. ( Bankers	_ 1480	9693						$-$ 524) Discounts. ON $\begin{bmatrix} L \\ L \end{bmatrix}$	8	14	10	23	18	9	82
-1549 Other Private Deposits		014 851	A CONTRACTOR OF					+ 206 - 318 [C	50	31	32	5	22	26	166
DEPOSITS TOTAL.		51	.1.5.1.1	5 - 0 . 9		5-4-1		TOTAL ON	58	45	42	28	40	35	248
Post Bills.	- 15-10	36 410		2	1	2	35517	- 893	29	28	34	21	10	10	155
CAPITAL & REST.		18 300					18300	OFF C	21	24	63	30			132
		1						TOTAL OFF	50				12	12	162
TOTAL LIABILITIES.	- 1564	154 933	54866	54 349	54 235	54 354	54017	410		52	91	51	22	22	294
Government Securities	s _	15863	15863	15 863	15863	15 862	15863	TOTAL DISCOUNTS (+ or -)	+ 8-	- 7-	- 55_	- 23-	- 18 -	+ 13_	- 46
Deficiency Advances	_								-	- 1	-	-	1	480	481
- 186 2866 Discounts, London		+ 1676						$\begin{array}{c} - 4q \\ - 10 \\ - 5q \end{array} \xrightarrow{\text{Advances.}} O_N \begin{cases} L_{\text{s}} \\ C \\ \end{array}$	198	346	58	154	50	838	1591
(I		2 1190			4200			2804							87
-1487 4344 Advances, London	1	+ 262						+ 29 + 35 46 TOTAL ON + 35 4408	199	349	63	164	66	1318	2159
Unproductive Securitie							Comment of the second se	$- 39 \frac{Rat Address}{Correlation} OFF \left\{ L \left\{ {s \atop s} \right\} \right\}$	190	- 80	-	-	-	-	190
Other Securities		13169	13 169	13 164	13168	13 166	13165	- 4 Contraction OFF	145	-	1	134 36	169	302	8 37
Rev. Advs 97 SECURITIES TOTAL.	_ 1710	37045	36 9 19	37 152	37081	37 049	37007	- 38 TOTAL OFF	338	80				54	106
Int. Antd 482 (Notes												170	182	356	1133
Sundries. 224 Cash in Gold Coin		5 16577						- 823 TOTAL ADVANCES (+ or -)	- 1394	+ 2694	- 5b_	- 6_	. 116_	+ 962-	1026
803 Silver Coin		770						J Discounts & Advances.	_ 1314	- 262	1	29_	08	075	040
					•			010						+ 975+	- 980
RESERVE TOTAL.	+ 100	5 17 888	17 941	11 500	16 330	16 381	16445	LONDON	13 325 1	10 280	9417	8277	7514	14 114	63 533
Reserve—London.								-528 Payments	13 258	10 736	9 677	8226	7450	15 051	64 398
TOTAL ASSETS.	_ 1564	54 933	54866	54348	54235	54354	54017	-916 -	+ 67-	- 450_	260+	. 514	. b4-	- 337_	
	. 550	28119	28215	28 062	28020	28040	27 988	- 131 Sovereigns-LONDON.	and the second						
Total Bullion.		463			4.56										- 55
LONDON SILVER—Available								CLEARING HOUSE.	17556	15 894 1	16 548 1	4 995	2811	15 374	93.178
Reserve & Ct. of Deposits and Post Bills	* + 2:5	48.8	49	47-7	47.7	48	47.6							1	
A DESCRIPTION OF THE OWNER OWNER OF THE OWNER OWNER OF THE OWNER OWNE		A more and													

### BALANCES.

11 1 1 1	Variation	Wednesday,		7.1						fiz.						
March & April 1881	from previous		Thursday,	Friday,	Saturday,	Monday,	Tuesday	March 7.	April 1881	Thursday,	Friday,	Saturday,	Monday,	Tuesday,	Wednesday,	WEEK'S TOTAL.
	Wednesday.	1 30	31	1	2	4	5	March 1.		1 31	1	2	4	5	6	
Issue Department.								Issue De	nartment.							
Gold Bullion	- 277	9470	9491	9293	9293	9152	0152		BOUGHT	21	10	-	3	-	49	83
" Coin			17 026					- 318	SOLD		208	-	144	-	-	352
Silver	-	. 1	. 1			100		-479 GOLD	COINED							
		· ·														
BULLION TOTAL.	- 222	26 586	26517	20 197	26067	25858	25789	- 797	COIN(+ or -)	- 90	- 122	_ 130	- 68	- 69	- 113	
NOTES TOTAL.		41 586	41517	41 197	41 065	40 858	40 7 80	111			F. Egypt 50				Jo.M. Video 30	Sports. 50
Vizwith Public					-								Jo M. Video 30		Im Ireland 20	ale -15" 620
	+ 604	- 25 8 35	26 089	26488	26 440	26461	26 597	+ 762								
", Bank	_ 826	15 751	15 4 28	14 709	14 6 27	14 397	14192	_1559TOTAL BU	LLION $(+ \text{ or } -)$	- bg	_ 320	_ 130	- 209	- 69	- 64	- 861
Banking Department.	Short issued to Audit Roll						1200							- 1		
(Audit Roll	_ 20	141	134	133	130	129	3340	Banking 2 +3199) LOND								
Exchequer	_ 2349	6542	4 6 28	4816	5062	5326	2042	LOUD	N SReceived	24 833	13 634	8974	14 534	14 265	14 570	90 814
PUBLIC. Other Public Deposits	+ 1219	2799	4392	4 030	3944	4429	4286	+ 1487 + 141	TS. Withdrawn	22 543	14.127	9420	15 4 13	15 352	16 045	92900
T074 10 792 Council of India	+ 60	773	1725	1194	1 1 84	608	758	- 15							-1 475	
Chancery	+ 16		. 518					_ 30)	( r			- 440	- 19			
PRIVATE. Sankers			11 686					_ q13 Discou	nts. $O_N \begin{bmatrix} L \\ Q \end{bmatrix}$	36	8	ь	7	5	7	bg
+ 660 25 204 Other Private Deposits	+ 89	14940	015090	14810	14645	15101	15243	+ 303 -610	( C	16	30	4	18	25	32	125
DEPOSITS TOTAL.		4- 1		6. h   .					'otal On	52	38	10	25	30	39	194
Post Bills.			38173	37307			35527	- 469	Ĺ	30	19	95	95	24	26	202
CAPITAL & REST.		191	18291				in boo	- 691	OFF C	50	28					292
	- 7	10 291	10 2 91	10 291	10 291	10 291	11000				2%	30	54	15	21	198
TOTAL LIABILITIES.	_ 455	54 478	56664	55 858	55 5 81	54751	53 327	-1151	'otal Off	80	47	125	149	42	47	490
Government Securities	Fac	15 4 6 4	15 3 6 3	15 4 6 2	15 364	15 51 6		TOTAL DIS	COUNTS(+ or -)	_ 28	- 9.	_ 115 .	_ 124	_ 12	_ 8	- 296
Deficiency Advances	_ 300	15 505	15 303	13 302	15 502	15 362	. 15 416	1 00 Lanada ferr	(B)	1135				1.		
(	50	1626	1 6 32	1621	1532	1 /+ /+ /+	1 4-24	_ 104 Advan	ces. $O_N \begin{cases} L_s \\ \end{bmatrix}$	2004	183	26	137	2	20	1141 2372
- 4 2 820 Discounts, London Country	+ 4		1160					211-288	C	22	23	4	9	6	3	67
5 3 70 Alexan [London	+ 1045	1			7628			-004		3161	206	20	11.4	10	5 4	
+1026 5370 Advances, Country	- 19	243	243	2.57	248	1 1	and the second se	+ 14 + 125	in on		200	30	148	12	23	3 580
8190 Unproductive Securities	s_ 66	737	729	664	666	666	424	- 310 Juli relo	$O_{FF} \int L \begin{cases} B \\ s \end{cases}$	12	205	56	12 h d	65	450	529
Other Securities	- 4	13 165	13165	13164	13164	13 164	12 891	- 274 Cia, Ba		574	9	13	608	730	1014	3247
Rev. Advs 41 SECURITIES TOTAL.	+ 410	37 4 5.5	30 972	30 888	39 736	30147	37 803	+ 438 1	OTAL OFF							51
Int Antil 1. 5 2				1000			K		4	608	214	bg	613	198	1525	3827
Sundries 5 7 3			15 428					-1559 TOTAL ADV	ANCES $(+ \text{ or } -)$ .	+2553.	- 8.	- 39 -	_ 465_	- 786	-1502	- 247
Cash in 3 Gola Coin	- 45							- 21			2					1
137 (Silver Coin	+ 6	776	779	771	764	766	767	<u> </u>	its & Advances.	+ 2323.	- 17-	_ 154 -	- 589-	- 798	_ 1510_	- 543
RESERVE TOTAL.	_ 865	17023	16 692	15970	15 845	15 604	15 434	-1589		25 245	13946	9144	15 191	15 745	16 320	95 591
Reserve—London.	_ 865	16108	15 887	15516	15 104	14 808	14865	-1223 LON	$\begin{array}{c} & \\ & \\ \\ \\ & \\ \\ \\ & \\ \\ \\ & \\ \\ \\ & \\ \\ \\ & \\$	25 466	14 317	a 556	15 487	15 688	16 514	
			-1.1.1.	FFAFA	FF FA.											97 228
TOTAL ASSETS.	- 455	34478	56664	55 05 %	55 581	54751	53327	-1151		_ 221.	- 371-	- 412-	- 296-	+ 57.	- 394-	- 1637
Total Bullion.	261	27858	27781	27 458	27285	27065	27 031	- 824 Sovereit								
London Silver—Available		1	463					h								- 440
				-			the state of the		IG HOUSE.	56 114	21 880	18 356	24 003	18 607	18 814	157774
Reserve $\mathfrak{P}$ Ct. of Deposits and Post Bills	- 1.8	47	43-5	42.5	42.4	42.7	45.1	- 3.9								
and the second sec								A DESCRIPTION OF A DESC								and the second s

### BALANCES.

1. 1 1001	Variation (Wednesday, Thursday, Friday, Saturday, Monday, Tuesday		(Thursday, Friday,	Saturday, Monday,	Tuesday, Wednesday,	WEEK'S
	from previous Wednesday. 6 7 8 9 11 12	April 1881		9 11	12 13	TOTAL.
Issue Department.		Jssue Department.				
Gold Bullion	- 269 9201 9201 9151 9156 9056 906	17	- 1	5 -	5 2	13
" Coin	- 592 16524 16 502 16307 16168 16 214 16 09		- 51	- 100	- 201	352
Silver		COINED				
BULLION TOTAL.	- 8 b1 25 725 25 703 25 458 25 324 25 270 25 15	COIN (+ or -)	- 22 - 195	- 139 + 46	- 124 - 41	Morto 475
NOTES TOTAL.	40 7 25 40 7 03 40 4 58 40 324 40 270 40 15		Fr Australia 75 7 Bear il 51	J. Brazil 50 For Egypt 50	2m Ireland 50	ports 101
Viz.—with Public	+ 760 26 595 26 687 26 811 26 517 26 410 26 63		as sharger of	So sharger SC	Votal decrease	111112402
" Bank	- 1 b 2 1 14 1 30 14 0 16 13 b 47 13 807 13 800 13 51		22 345	134 54	110 - 240	814
Banking Department.	Short issued 700 500 500 400 300 30					
Audit Roll	+ 645 786 740 583 589 608 5:	-(2.58) LONDON (Received	9 222 19 689	9 454 9 098	9232 18884	73 582
PUBLIC. Exchequer PUBLIC. Other Public Deposite	- 4799 1743 1697 2334 2145 2247 241 + 1297 4096 3842 3638 3279 3210 279	H + 674 DEPOSITS. Withdrawn			9401 18 394	74216
Other Public Deposits -275 Council of India	- 165 608 815 702 1039 644 67				- 16g + 490-	634
Chancery	+ 305 842 851 809 791 801 70			- 140- 114		
PRIVATE. Bankers	+ 267 10 531 10 280 9399 10 000 10 300 10 15		8 21	9 7	26 13 13 22	92
+ 463 25 667 Other Private Deposits		TOTAL ON	13 43	35 44	39 35	209
DEPOSITS TOTAL.	- 2 254 33 742 33 227 32936 3289 3 32778 323 2	5 - 1417	30 58	59 8		
Post Bills. Capital & Rest.	+ bq 260 25 25 25 25 25 25 - b41 17 b5017 b50 17 b50 17 b50 17 b50 17 b5	OFF C	37 15	45 52	4 41 8 53	200
		Torut One	67 73	104 bo	12 100	416
	2826 51 652 51 127 50 836 50 793 50 678 50 2:					
Government Securities	+ 42 15 405 15 405 18 405 18 405 15 405 15 40	TOTAL DISCOUNTS (+ or -)	_ 54 _ 30	- 69 - 16	+ 27 - 65 -	207
Deficiency Advances	- 223 1403 1378 1342 1292 1301 132	Advances. $O_N \begin{cases} L \\ s \end{cases}$	1 559	23 9	- 470	505
- 29b 2524 Discounts, [London Country	- 73 1121 1092 1098 1079 1054 103	1 -1/12 11	1 1'	2 6	5 22	43
- 247 5123 Advances, London	- 263 4864 4469 4530 4428 4310 38-	- 994] TOTAL ON	9 562	27 169	22 1726	2515
- 247 [Country <u>Jb47</u> Unproductive Securitie		-2814101 + 11 0 [L]*	395 420	122 104	50 100	1 191
Other Securities	280 12 885 12898 12919 12919 12919 13 12	OFF: (S	2 80	5 177	407 886	1557 49
Rev. Advs J SECURITIES TOTAL.	_ 11643629135858 35906 3571435575 353-	5 - 913 TOTAL OFF	401 500	148 292	470 986	
Int. Antd 121 (Notes	_ 1 b21 14 130 14 016 13 b47 13 807 13 8b0 13 51	- b12 TOTAL ADVANCES (+ or -)				2797
Sundries. 226 Cash in Gold Coin		T Dimente 8 4 1				282
354 Silver Coin					- 421 + 675-	489
RESERVE TOTAL.	- 1662 15 361 15 269 14 930 15 079 15 103 14 81	TONDON			9795 19205	76066
Reserve—London.	- 1 b37 14 471 14 499 14 138 14 113 14 022 14 00	Payments	967378722	9722 9398	9724 19723	76962
TOTAL ASSETS.	- 282651 65251 127 50836 50793 50678 502	5 -1427	+ 28_ 361	- 25 - 91	+ 71 - 518 -	896
Total Bullion.	_ qoz 2b q5b 2b q5b 2b q41 2b 5qb 2b 513 2b 48	- 476 Sovereigns-LONDON.	14 527 14 436	14 329 14 341	14 303 14 251	271
London Silver-Available	- 1 1 1 1 1 1 1					Contraction of the local division of the loc
Reserve & Ct. of Deposits and Post Bill.			1	1-1	010 0 003	144 150
						a manager a

# BALANCES.

April 1881	Variation from previous Wednesday.	Wednesday,	Thursday,	Friday,	Saturday,	Monday,	Tuesday	•	April 1881	Thursday,	Friday,	Saturday,	Monday,	Tuesday,	Wednesday, 20	WEEK'S Total.
Issue Department.				10	10	1.0	19	-	Herena Dannetmant	(14	15	10	18	19	20	
Gold Bullion	339	8862	8862		8 863		8 868		Issue Department. (Bought	-		1		5		6
	- 475				15 917		16070	Ų	+ b + 21 GOLD SOLD	-					-	
Silver								Ĩ	+ 21 GOLD COINED							
BULLION TOTAL.	a.,		6. 8 0 5	1	5. 5.90	1	51 050		Coin (+ or -)	115		_ 14-		+ 153	+ 17	58
NOTES TOTAL.		24 911			24 780		24 938	1	+ 27			- 14-	-			Timporto 279
NOTES TOTAL.		139911	39793		39 780		40 688		(+177)					F. Australia 271	8	- C -
Viz.—with Public	+ 112	26 407	27008		26 615		26 6 43		- 64					John	it increases	chan 1-
,, Bank	- 92b	13204	12 785		13165	man	14 045		+ 841 TOTAL BULLION (+ or -)	_ 118	_	_ 13 _	_	+ 158	+ 17	+ 44
Banking Department.	Short issued 5 Andis Roll	9		1000	300		300		Banking Department.							
Audit Roll	- 334	452			373		348		- 104 LONDON (Received	11227		9152		10 994	8560	39 933
PUBLIC. Exchequer PUBLIC. Other Public Deposite	+ 810		2 790		2876		2911		+ 349 DEPOSITS. Withdrawn	11 684		9196		11 329		41 220
- 1020 - 1055 Council of India	- 143		866	-	8.58		883		- 226 + 40 + 132	8				1		
Chancery	- 80	1	-		655		651			- 457.	-	- 44-	-		- 451.	
PRIVATE.   Bankers			10 4 50		10 373		10 075		Discounts. ON L	30 43		1 22		33 28	25	95
+ 283 25 950 Other Private Deposits	+ 36	15172	14867		15163	6	14 879		- 293) -996				1			103
DEPOSITS TOTAL.	- 737	33 005	532279	2	32 474	a	32049	Y	TOTAL ON	73	1	29	z	61	35	198
Post Bills.	+ 3		25	(a	25	in	25		$O_{\text{FF}} \begin{cases} L \\ \end{bmatrix}$	105	ay	bi	da	47	140	353
CAPITAL & REST.	+ 3	17 652	5 17 653	. 07	וץ 653	of	17 653			36	P	45	y	56	17	154
TOTAL LIABILITIES.	- 731	50 921	50 182	en	50377	h	49952		- 969 TOTAL OFF	141	the	106	lo	103	157	507
Government Securities			15 740				1		TOTAL DISCOUNTS (+ or -)	_ 68 -	_	- 77 -	- ,	_ 42	- 122	
Deficiency Advances	+ 000	10 140	10 140	pa	15 740	w	14 990		- ( & Signer Defet (L B	11	q	-	y	2	-	13
- 207 2317 Discounts, London	_ 114	+ 1280	1 1 2 14		1160		1146		$-143$ Advances. $O_N$	219	20	25	12	89	-	333
(country			8 1035		1012	0	984		- 44 -187 la		So	1-	Ŕ	4	2	21
- 282 4 841 Advances, London	- 27	0 4 5 8 9	× 4368 253		4308		3717		- 871 - 875 ON	273		27		95	2	397
- 282 Country <u>J158</u> Unproductive Securities	- 21				349		342		- 38 Reg Har Star OFF L	bo	-	-		113	170	343
Other Securities	+ 230		13 124		13120		13120		- 4 Cola Bondade OFF (s	390		85		569	120	1164
Rev. Advs 31 SECURITIES TOTAL.	+ 111	36 405	236093		35 943		34548		TOTAL OFF	493		86		691	295	1565
Int. Antd 121 (Notes	- 021	13 204	112 785		13165		14 045		+841 TOTAL ADVANCES (+ or -)							
Sundries 128 Cash in Gold Coin	+ 72				503		597	14	+ 65			- 59-	-	- 5qb-		
380 Silver Coin	+ "	783	3 772		766		762		_ 21 Discounts & Advances.	- 288-	-	_ 136_		_ 638	_ 415_	- 1477
RESERVE TOTAL.	_ 842	- 14 519	14 089		14 434		15 404	Y	+-885 Receipts	11 685		9 351		13 395	9 030	43.461
Reserve—London.	_ 891	0 13 575	13446	)	13 527		14 558		+ 983 LONDON. Payments	11 814		9270		12 364	-	42.546
TOTAL ASSETS.	_ 731	50 9.2	150182		50377	1	49952		-969	129-		+ 81_		+1 031		
	730	26 2 3 6	26097		26049		26 297		+ 71 Sovereigns-LONDON.	14 190		14 181		14 436	1	
Total Bullion.			460		455		452	14	17	, , ,						
LONDON SILVER—Available Reserve & Ct. of Deposits and Post Bills				and a	44.1		4-7.6		CLEARING HOUSE.	24 600	-	17 696	-	22 184	18 293	82 773
There is only Deposite una Lose Ditte		40	1. 1.				ALL PROPERTY									
								and the second								

### BALANCES.

April 1881 Variation Wednesday, Thursday, Friday, Saturday,	Monday, Tuesday	April 1881	f Thursday,	Friday,	Saturday,	Monday,	Tuesday,	Wednesday,	WEEK'S Total.
Wednesday. 20 21 22 23	25 26	1881	21	2.2	23	25	2.6	29	
Issue Department.		Jssue Department.							
Gold Bullion + b 8868 8869 8869 8869	8800 880	Bought	I.	-	_	1	1	64	67
		+ 3							1
"Coin + 3816087161221608316116	1613110203	HILD GOLD							
Silver		COINED							
BULLION TOTAL. + 44 24 955 24 991 24 952 24 983	25001 25044	(COIN (+ or -)	+ 35 -	- 39.	+ 33	+ 15	+ 72	+ 53	1 169
Norma (D)		TIN		1			Fm Egypt 40	7. 10	Imports 40 achorits 10
NOTES TOTAL. + 19440 705 40 741 40 702 40 735	40 751 40 824								nou for 103
Vizwith Public _ 182 26 525 26 301 26 398 26 291	26 190 26 380	-145						solal more	
, Bank + 97614180144401430414461		+264 TOTAL BULLION (+ or -)	· 26	_ 39 -	+ 33	+ 16	1 43	+ 117.	+ 236
	200 200		+	- 09 -	+ 00	+	+ 10		+
Banking Department. (Audit Roll - 130 322 295 268 353	332 310	Banking Department.							
		LONDON SReceived	9747	6 532	7311	6977	9101	8829	48 503
PUBLIC. $Exchequer$ + 017 3179 3313 3379 3824 bilic Deposits - 443 2085 1604 1672 1700		+ 457 DEPOSITS. Withdrawn	9474	6516	7 332	6857	9 031	8 881	48 091
+ 30 - 7135 Council of India + 121 872 733 707 586		- 411 -153							
Chancery _ 85 677 720 698 694		- 247 + bo	+ 273-	+ 16 -	- 21.	+ 120	+ 70.	- 52	+ 412
PRIVATE. (Bankers _ 421 10 057 10 502 10 300 10 459	1 1 1 1	Discounts. ON	9	3	6	10	11	Lt	43
-1117 24 833 Other Private Deposits _ 396 14 776 14 8 33 14780 14 56-		- 66 +101 [C	5	45	25	16	21	10	122
		TOTAL ON	14	48	31	26	32	14	165
DEPOSITS TOTAL 103731968 32200 32004 31892	3195331916	- 52	47 47		9.5		0	1.	4
Post Bills 26 237 25 25 25	25 25	OFF } L	23	10	83	13	D	63	200
Capital & REST. + 517 658 17 658 17 658 17 658	17 658 17 658		32	10	62	32	23	21	180
TOTAL LIABILITIES 105849 86350 108 4991249 807	10861 10 42 1.	- 39 TOTAL OFF	55	20	145	45	31	84	380
	- 19 001 49 024		- 41 +	- 28 -	_ 114 .	10		50	215
Government Securities _ 750 14 990 14 990 14 990 14 990	1508515302	+ 312 249 Reduced + New 30%	- 41 +	F 20 -	- 114	- 19	+	- 70 -	
Deficiency Advances		$[L]^{2}$	136	-	-	-	ī	5	5
-309 2008 Discounts, London - 258 1031 1017 1010 933		$-98$ Advances. ON $\begin{cases} C \\ C \end{cases}$	6	11	12	119	-	31	315
$\begin{bmatrix} country \\ - & 3 \end{bmatrix} = \begin{bmatrix} q & 7 \\ 7 \\ 7 \end{bmatrix} = \begin{bmatrix} q & 0 \\ 7 \\ 7 \end{bmatrix} = \begin{bmatrix} q & 0 \\ 7 \\ 7 \end{bmatrix} = \begin{bmatrix} q & 0 \\ 7 \\ 7 \end{bmatrix} = \begin{bmatrix} q & 0 \\ 7 \\ 7 \\ 7 \end{bmatrix} = \begin{bmatrix} q & 0 \\ 7 \\ 7 \\ 7 \end{bmatrix} = \begin{bmatrix} q & 0 \\ 7 \\ 7 \\ 7 \\ 7 \end{bmatrix} = \begin{bmatrix} q & 0 \\ 7 \\ 7 \\ 7 \\ 7 \\ 7 \\ 7 \\ 7 \\ 7 \\ 7 \\$		- 4-1) 1863							-0
<u>3673</u> Advances, London _ 1161 3427 3321 3218 3200		- 399 - 410 ON	142	23	12	120	-6	37	340
$-11b8 = \frac{1}{5b81} Country - \frac{1}{7} 24b 245 24b 24$		11 3263	100	100	-	-	100	143	443
		$= 192 Pro Add' le OFF \begin{bmatrix} L \\ s \end{bmatrix}$	142	14	30	196	1	31	414
		+ 199 Nottingham Corpt Stock C	7	11	-	3	1		31
Rev. Advs. 221 SECURITIES TOTAL 2047 34 355 34 340 34 249 34013	3397234119	- 236 TOTAL OFF	249	125	30	201	108	175	888
Int. Antd. 114 (Notes + 976141801444014 3041446	14561 14 444	+2.64 TOTAL ADVANCES (+ or -)	105	- 105	18	81	105	128	FLO
Sundries. 229 Cash in Gold Coin + 34 566 564 602 569		- 12	_ 10   -		- 10.	_ 01 .	02.	_ 100 _	- 548
564 Silver Coin 21 762 761 757 75.		_ 55 Discounts & Advances.	_ 148 _	- 74 -	_ 132	_ 100	_ 101 .	_ 208_	- 763
de IF Fedirah Bithhalf 15 h	15 880 15 405	1105 (2	10.010	h 5 7 5	4 1.5	5 5 5 5	0 44		
ACTIONACTI ACTION		LONDON. Receipts	10 049 9 883	6 152	1439	1250	9 020	9097	49 892
Reserve-London. + 915 14 490 14 656 14 800 14 868	14 94214 909	+419 Payments	9 4 4 3	0 5 88	1 393	7139	9353	9060	49436
TOTAL ASSETS 10584986350108499124980"	49 861 49 824	- 39	+ 166 +	- 144	+ 66.	+ 76.	_ 33	+ 37 -	+ 456
Total Bullion. + 57 26 283 26 319 26 311 26 310		+ 52 Sovereigns-LONDON.	14 477 1	4477	4492	14492	4 562	14.576 -	+ 138
LONDON SILVER-Available - 22 447 443 438 430	434 438	9 CLEARING HOUSE.	16 178 1	5 224	16 247	15916	15566	16 964	96095
Reserve & Ct. of Deposits and Post Bills + 4.5 48.1 48.5 48.5 49.1	49.3 48.8	+ .7	1		I			1.1	10090

MINIMUM RATE OF DISCOUNT $3 - \frac{2}{2}$ BALANCES.	OPERATIONS.
May 1881 Variation May 1881 Variation Wednesday, Wednesday, Thursday, Friday, Saturday, Monday, Tuesday Wednesday. 2-7 2-8 2-9 30 2 3	April 1881 Thursday, Friday, Saturday, Monday, Tuesday, Wednesday, WEEK'S TOTAL.
Jssue Department.         Gold Bullion         , Coin         +       b7         8 q35         8 q36         8 q40         9 b7	Ussue Department. $+ 4^{2}$ $-20^{5}$ Gold Gold ColNED Bought $+ 4^{2}$ Sold ColNED $-20^{5}$ Gold ColNED -1
BULLION TOTAL.       +       236       25191251572509225052250522505225028         NOTES TOTAL.       -       40941409074084240802408024080340778         Vizwith Public       -       26926256263152631526729266032667225972	- 103 COIN (+ Or -) _ 35 _ 69 Jourdia 08 08 0 Jourdia 15 00 Egypt 50 + 2 - imports 58 To Scotland 80 Jourdia 5 Jourdia 15 Journal 8 Journal 80 Journal 80 Journal 80 Journal 8 Journal 8 Journal 80 Journal
<i>Bank</i> = 505 14 685 14 592 14 113 14 199 14 131 13 808	+ $714$ - $877$ TOTAL BULLION (+ or -) _ 34 _ 05 _ 40 + 1 _ 25 + 2 _ 161
Banking Department.       Short issued to Audit Roll       200       200       100 <th1< td=""><td>Banking Department.         + 14       LONDON [Received]         - 16       DEPOSITS.         Withdrawn       16 311         99       74</td></th1<>	Banking Department.         + 14       LONDON [Received]         - 16       DEPOSITS.         Withdrawn       16 311         99       74
$ \begin{array}{c ccccccccccccccccccccccccccccccccccc$	$\begin{array}{c ccccccccccccccccccccccccccccccccccc$
$+350 \xrightarrow{25 183} (Other Private Deposits - 380 14 396 14 729 14 575 14 591 14 699 14 440)$ $Deposits Total.$ $+ 45 32 013 32097 31 954 31926 31779 31 419$ $- 12 225 25 25 25 25 25 25 25 25 25 25 25 2$	$\begin{array}{c ccccccccccccccccccccccccccccccccccc$
CAPITAL & REST. $+$ $4$ $17$ $bb2$ $17$ <t< td=""><td>Image: Construct of the state of t</td></t<>	Image: Construct of the state of t
Government Securities Deficiency Advances $London$ +413 15 403 15 453 15 b03 15 b0	$\begin{array}{c ccccccccccccccccccccccccccccccccccc$
Other Securities       +       199 13 319 13 319 13 318 13 318 13 318 13 318 13 318         Rev. Advs., 24       SECURITIES TOTAL.       - $352340033419234581344753446034349$	$ \begin{array}{c ccccccccccccccccccccccccccccccccccc$
$\begin{array}{c ccccccccccccccccccccccccccccccccccc$	$-\frac{8}{7} \frac{1}{T \text{ ot al Advances}(+ \text{ or } -)} + \frac{15}{7} + \frac{2}{5} \frac{5}{-104} - \frac{25}{25} - \frac{17}{2} - \frac{234}{234} - \frac{113}{25} + \frac{4}{4} \text{ Discounts & Advances.} + \frac{142}{7} + \frac{201}{-100} - \frac{100}{8} - \frac{8}{-197} - \frac{343}{243} - \frac{251}{251} + \frac{113}{251} + 1$
Reserve Total       +       389       15897       15817       1528515363       15231       14982         Reserve—London.       +       456       14946       14891       14825       14568       14382       14311	-915 -035 LONDON. Receipts 16 678 10375 9215 7599 8 640 9 632 62 139 Payments 16 733 10 441 9472 7785 8 711 9869 63 011
TOTAL ASSETS. + 37 49 900 50 00949 86649 838 49 69149 331	-5bq $-55 - bb - 257 - 18b - 71 - 237 - 872$
Total Bullion.+ $120$ $2b$ $403$ $2b$ $382$ $2b$ $2b$ $2b$ $153$ $2b$ $202$ LONDON SILVER-AvailableReserve $p$ Ct. of Deposits and Post Bills+ $120$ $2b$ $403$ $2b$ $382$ $2b$ $2b$ $43b$ $43b$ $43b$ $438$ $443$ Reserve $p$ Ct. of Deposits and Post Bills+ $122$ $493$ $488$ $474$ $477$ $475$ $473$	-201 Sovereigns-LONDON. 14 518 14 421 14 379 14 309 14 305 14 389 _ 187 + 3 CLEARING HOUSE. 50 212 18 399 19 229 15 398 17 756 20 377 141 371 - 2

BALANCES.

	¥7 · ··									1	77 . 7	Cata Jan	Monday,	Tuesday,	Wednesday,	WEEK'S
1881 J	from previous.	Wednesday,	Thursday,	Friday,	Saturday,	Monday,	Tuesday		May 1881 -	Thursday,	Friday,	Saturday,				TOTAL.
	Wednesday.	4	5	6	7	9	10			1 5	0	7	. 9	10	11	
Issue Department.								and a	Issue Department.	1.5		36	4		-	54
		8 977						11	+ 54 BOUGHT	15	-	00	-	1		
	- 203	16 053	15 939	15 941	15928	15 935	15 901	17	- 152 GOLD SOLD							
Silver									, COINED							
BULLION TOTAL.	- 161	25 030	24931	24 933	24 956	24965	24 932	2	COIN (+ or -)	- 114	+ 2	- 13	+ 7	- 34	The Servet 10	-Juporta 10
NOTES TOTAL.							40 682								on gyper to	Exports
Vizwith Public										blotd 80	To Scotal 30				Total de cr	ease of Jor? 88
	+ 671	20 927	20 702	26 923	26 681	26 702	26 788		- 139							
" Bank			13 919	13 700	14 025	14 013	13 894		+ 4   TOTAL BULLION (+ or -)	- 99	+ 2	+ 23	+ 9	_ 33	+ 6	- 92
Samming Separatien.	Thort is sued to Audit Roll	3		-	h = 5	<b>b</b> 1	551		Banking Department.							
Audit Roll	- 1	286			053		336		+ . C LONDON Received	11 614	8197	9158	8 719	11 839	8256	57 783
PUBLIC. Exchequer Other Public Deposits							1 4 2 2	10	- 225 DEPOSITS. Withdrawn	11 447	8196	9 003	8 770	11 729	8 409	57 554
- 376 b 454 Council of India		616		1 027					+ 100 + 21	+ 167		. 155	.51	1 110	- 1.53	+ 229
Chancery	_ 26	bq5	bqb	704		1			+ 21			+				
PRIVATE.   Bankers		10 382							+ 390 Discounts. ON	18	13	27	33	15	11	92
- 428 24 755 Other Private Deposits -	- 23	14 373	14766	14 035	314 024	14125	14 158									
DEPOSITS TOTAL.	804	31 209	31 39 5	31 503	31 319	31 415	31 405	4	TOTAL ON	48	53	32	51	21	26	231
Post Bills.			25	2.5		25	25		$O_{\rm FF} \int L$	. 26	2.5	22	ь	٩	23	111
CAPITAL & REST.	- 9	17 653				17 653	17 653			8	14	45	11	16	14	108
TOTAL LIABILITIES.	814	49086	40 508	49.101	49 585	49 318	49 308	T	+ 222 TOTAL OFF	34	39	64	17	25	37	219
									TOTAL DISCOUNTS (+ or -)	+ 14	+ 14	_ 35	+ 34	_ 4	_ 11	+ 12
Government Securities Deficiency Advances	+ 280	15 689	115790	15 790	15 190	15 790	15 790		- ICI steve 3º/o	-	2	-	-	-	-	2
	_ 101	773	765	753	136	763	760		- 13 Advances. ON $L$ is	220	38	-	31	-	50	339
- 138 1655 Discounts, London Country	_ 37	882							+ 36 + 25 10	7	1	2	-	8	2	26
_ 113 3012 Advances, {London	- 142	2 748					2713		- 35] - STOTAL ON	2.27	47	2	31	8	52	367
- 113 Country -	- 29								+ 11 $\mathcal{R}_{L}$ $\mathcal{A}_{L}$		-		2.5	12	-	2.1
<u>4667</u> Unproductive Securities Other Securities	_ 30	333							14 20 Ringer I UFFICIUS	265	32	2	-	-	103	402
					3			NH 1	+ 78 + 28 India up Japan CC		L	4	-	-1		26
Rev. Advs SECURITIES TOTAL.	+ 4	34 009	34 094	34 121	34 079	34 119	34 184	17	+ 177 TOTAL OFF	275	34	6	25	11	104	455
Int. Antd. 103 Sundries. 230 Notes							13 894		+ 41TOTAL ADVANCES (+ or -)	- 48	+ 13	- 4	+ 6	_ 3	- 52	_ 88
Cash in Gold Coin		503			460				<u> </u>	34	. 27	39	. 40	4	_ 63	- <u>1</u> b
Silver Coin		-			718											
Reserve Total.	1000		A DECEMBER OF THE OWNER OWNER OF THE OWNER				15 124								8 4 3 1	60 118
Reserve—London.	- 872	14074	14 179	14 198	5 14 322	-14 200	14 285		+ 211 DONDON. Payments	11 756	8 314	9105	8 935	13 3 6 0	8 5,62	00 032
TOTAL ASSETS.	814	49 086	49298	4910t	49 282	49318	49 308		+222	+ 105	+ 16	+ 129	- br	+ 25	- 125	+ 86
Total Bullion.	147	26 256	26216	26158	26 134	26151	26162		– 94 Sovereigns-LONDON.	14 305	14 266	14 241	14 228	14 240	14292	- 117
London Silver—Available	-		× 442				1 1 1 1 1 1 1 1 1 1 1 1 1 1 1 1 1 1 1 1		- 1 CLEARING HOUSE.	20 034	10 358	19 000	14 988	15 911	16 691	
Reserve $\Rightarrow$ Ct. of Deposits and Post Bills			48.	47.6		48.	477	1	3				. 100	1	in othe	100 982
			-	.1			-		2 Aller and in durate							
A second s	Lation	In a man	Share and	and and the second	a bie - big on the	1- and the second	and the second			and the second	and the second s	and the second second	and the second s	and the second s	and the second second	And a second second

# BALANCES.

May 1881 Variation from previou		1/ 1001	(Thursday, Friday,	Saturday, M	onday, Tuesday,	Wednesday,	WEEK'S Total.
I Wednesday.	······································	<u>May</u> 1881	1 12 13	14 1	16 17	18	Tornar
	4 9031 9031 9049 9050 9050 903b 6 15 90715 863 15 373 15 294 15 308 15 414	Jssue Department. + 5 BOUGHT SOLD	- 18	1			20
Silver	2 24 93824 89424 42224 34424 35824 450	Gold Gold Coined Coin(+or -)	- 44 - 490	- 19 +	14 - 10 b	+ 14	- , 419
NOTES TOTAL.	40 688 40 644 40 172 40 094 40 108 40 200	-488	2 Jaota qo to foota 45	5	Finhustralia 50 " Egypt. 2	5	Suporto 58 Suporto -
" Bank + 131	8 26 69926 69626 95826 89926 74726 760 6 13 98913 968 13 21913 195 13 361 13 440	+ UI -549TOTAL BULLION (+ or -)	- 44 - 472	- 78+	14 + 92	+ 15	_ 413
	b 322 308 298 393 289 280 7 3531 3589 3678 3 719 3872 3909	Banking Department. - 42 + 378 LONDON Received DEPOSITS Junction	8 64523 588				72 441
	1 1 208 1 085 1 028 987 1 073 1 316 7 625 908 682 707 691 836	+ 108 + bqq (Withdrawn	8 42522 370				71 598
Chancery + 50	9 754 723 725 726 791 798	+ 44	+ 220 +1219	+ 109- 20	42 11	- 961. 4	+ 843
	1 11 03310 74812 08411 82911 62912 015 4 14 0391453014 224144851467714179	+ $982$ · Discounts. ON $\begin{cases} L \\ C \\ + 140 \end{cases}$	26 18		19 14	8	110
DEPOSITS TOTAL. + 30.	331 512 31891 32 719 32 84633 022 33 333	TOTAL ON	49 53		61 25	12	251
Post Bills. + 1	7 241 25 25 25 25 25 9 17 66217 662 17 66217 66217 662	$O_{FF} \begin{cases} L \\ C \end{cases}$	b 22 11 43	24	q 13	18	92
TOTAL TRADEWOOD	9 49 41549 803 50 63150 758 50 934 51 245	+1830 TOTAL OFF	17 65	52	21 24	57	236
+		+ g TOTAL DISCOUNTS (+ or -)	+ 32 - 12	- 1+	40+ 1	- 45	+ 15
Deficiency Advances	1 13 239 13 239 13 239 13 239 13 239 13 239 13 325 2 551 2 551 2 551 2 551 2 551 2 551 2 551 2 551 9 754 771 784 786 819 817	$= \frac{L_{s}^{B}}{4 \text{ dvances. }} O_{N} \int_{s}^{L} \frac{B}{s}$	16 473		- <b>1</b> 44 8	ī	490
+ 12 - Country + 31	1 913 928 903 900 907 910	-3j+60 10	102 2	31	11 7	-	159
- 88 - 14 Advances, Country _	8 2 6 6 2 6 8 2 4 00 7 3 9 9 4 3 9 6 5 2 6 4 3 6 4 3 6 6 3 6 7 3 9 4 3 9 5	+1305 + 115 + 1418 ON	325 1913	48 1	55 Ib - 5	6	2463
Unproductive Securities + 8	8 341 326 326 338 322 482 8 13 416 13 681 13 931 14 024 14 032 14 032	+ 141 There: Addres VC + 141 There: Addres VC + 6165+310 Victoria for Part F (+ 95 R'have Corpt SIK Fa	201 581	24 1 36	$\begin{array}{ccc} - & 3 \\ 74 & 3 \\ 4 & 4 \end{array}$	191	155 119 91
	1 34 138 34542 36 107 36 199 36 208 36 459	. +2321 TOTAL OFF	203 581	60 1	78 12	992	2031
Int. Antd. 100 Sundries. 226 Cash in { Notes + 130 Gold Coin + 58	6 13 989 13 968 13 219 13 195 13 361 13 440. 8 561 564 576 635 634 616	- ひょqTotal Advances (+ or -) + ふち	+ 122 +132	_ 12_	23 + 4	- 986.	+ 432.
• <u>341</u> (Silver Coin + 4	+ 127 729 729 729 731 730	+ 3 Discounts & Advances.	+ 154 + 1318	- 13 +	17+ 5	_1031.	+ 441
	8 15 277 15 201 14 524 14 559 14 726 14 786 6 14 100 14 112 13715 13 797 13 815 13 905	-491 -255 LONDON. Receipts Payments	8 753 23 703 8 801 24 099				74 120
TOTAL ASSETS. + 320	9 49 41549803 50 631 50 758 50934 51 245	+1830	- 48 - 39	+ 82+	18+ 90	- 89.	_ 344
Total Bullion. — <sup>3</sup> c	0262202618725727257082572325796	-430 Sovereigns-LONDON.	14 202 13 749	13 746 13	747 13 833	13856	416
LONDON SILVER—Available + 3 Reserve & Ct. of Deposits and Post Bills + 1	3     449     448     448     448     448     452       1     48.1     47.4     44.     43.9     44.2     44.	+ <sup>3</sup> CLEARING HOUSE. - 4.1	15 623 68 493	24 973 19	811 18 460	18 041	165 401.

# BALANCES.

.

<u></u>	Variation from previous Wednesday.	Wednesday,	Thursday,	Friday, 20	Saturday,	Monday, 23	Tuesday 24	May 1881	Thursday,	Friday,	Saturday,	Monday,	Tuesday,	Wednesday,	WEEK'S Total.
Issue Department. Gold Bullion ,, Coin Silver							5 9 039 5 15 6 19	Jssue Department. + '2 + 131 GOLD BOUGHT SOLD COINED	1	1 2	-	1	1	-	42
-BULLION TOTAL. NOTES TOTAL. Viz.—with Public ,, Bank	-	40 275	540345 126 590	40 314	40 348 526 448	26 308	324 b 58 340 408 82b 382	-317	66. Hexandria 10	- 27 -	⊦ <sup>34</sup>	_ b <sub>3</sub>	thistralia 18	- 17	+ Importo 28 Exporto -
	- 413	13 576	013 152	13 689	13 900	14 03.5	514026		. by.	- 28 -	- 34.	- 5	+ 62	- 17.	+ 116
Banking Department.         PUBLIC.         PUBLIC.         + 568 + 008         PRIVATE.         + 414 25 48b         PRIVATE.         Bankers         Other Public Deposits         Council of India         Chancery         PRIVATE.         Bankers         Other Private Deposits         DEPOSITS TOTAL.         POST BILLS.         CAPITAL & REST.         TOTAL LIABILITIES.         + 15       168 2 Discounts, London         Country         + 432       3356 Advances, London         South       Country         Unproductive Securities         Other Securities         Other Securities	- 47 $+ 770$ $+ 770$ $+ 80$ $+ 80$ $+ 80$ $+ 982$	2 - 5 4 - 3 - 1 8 - 4 - 4 8 - 3 - 1 1 - 3 - 4 - 4 1 - 3 - 4 - 4 2 - 5 - 4 - 4 1 - 3 - 4 - 4 2 - 5 - 4 - 4 1 - 3 - 4 - 4 2 - 5 - 4 - 4 1 - 3 - 4 - 4 2 - 5 - 4 - 4 1 - 5 - 4 - 4 3 - 2 - 5 - 4 3 - 2 -	5 2 6 8 4 3 1 4 8 1 8 8 6 2 7 7 7 11 2 2 9 14 1 4 7 32 4 1 5 2 5 17 6 6 9 50 3 3 4 513 3 2 5 2 5 10 8 9 9 2 8 8 2 2 2 2 4 7 8 14 1 0 8	2 b 1 4 5 0 0 8 3 0 14 5 0 14 5 0 10 4 3 5 10 4 3 5 14 7 1 4 32 2 0 4 25 17 6 6 9 50 1 2 2 13 3 2 5 2 5 5 1 8 0 5 9 0 6 2 7 2 8 2 2 2 4 7 5 14 10 8	557 4384 787 728 713 10514 14549 32252 25 17699 50151 13325 2551 7999 896 2702 225 353 14108	252 4424 1034 724 714 10554 10554 1402 32304 25 17007 50223 13325 251 804 885 2700 225 323 14108	$     \begin{array}{r}       245 \\       4452 \\       1053 \\       518 \\       503 \\       10824 \\       14520 \\       32325 \\       251 \\       251 \\       805 \\       807 \\       226 \\       356 \\       14108     \end{array} $	Banking Department. - 30 + 151 + 219 - 27 - 195 - 172 Discounts. ON $\begin{cases} L \\ C \\ - 1 \\ - 1 \\ C \\ - 1$	8 884 8 989 105 12 25 31 5 5 10	10 b34 10 sq5 + 39 + 10 24 34 15 11 32	1988	9 1 1 9 8 9 8 1	8 057 7 855 + 202 1b 10 2b 15 2b 41	8577 8550	53259 5280b + 453 b9 95 164 68 129 197
Int. Antd. 96 Sundries. 227 Cash in { Notes Gold Coin		13 576					514 02b	+ 45 CTOTAL ADVANCES (+ or -)						+ 126_	
<u>507</u> (Silver Coin		740						Discounts & Advances						+ 101_	_ 331
RESERVE TOTAL. Reserve—London.	_ 344									10 849 1 10 672 1					54 181
TOTAL ASSETS.	+ 1007	1							-					_ 135_	t bzb
Total Bullion. London Silver—Available		25842 458			25 890			+ 88 Sovereigns-LONDON. 13			-				+ 120
Reserve & Ct. of Deposits and Post Bills				4b.2		47.	46.9	- 10 CLEARING HOUSE. 10 + 1.5	0 144 1	17 134 1	8 347	0305	15 032	19 451	97 413

# BALANCES.

May 1881 Varia from providence	revious	Wednesday,	Thursday,	Friday,	Saturday,	Monday,	Tuesday		May & June 1881	Thursday,	Friday,	Saturday,	Monday,	Tuesday,	Wednesday,	Week's Total.
Issue Department.	esuay.	25	26	27	28	30	31		0	1 26	27	28	30	31	1	
Gold Bullion	5	0.030	0.0.00	0.005	0.0.45	0.0.17	0.0		Jssue Department. (Bought		5			18	10	32
			9040 15 648		-			1.1	+ 10		L	-		12	10	12
Silver				10 01 0	10 0 2 4	10 0 2 2	10 051		+ 29 GOLD COINED							
BULLION TOTAL.		he he is	h. hea	h hta	5. 611		5.10		Coin (+ or -)			0				-
NOTES TOTAL.			24 688					1	+ 39	+ 46	- 32	+ 8	- 2	Tustralia 97	+ 1	+ Importo 107
	-		40 438											" Alexandria ic	. W. Indies 12	Exports 2.2
	365.	26 334	26373	26 612	26585	26 578	26 701		+367					lo Rio 10		verse of love 30
" Bank + L	481	14 059	14 0 6 5	13 796	13 831	13 837	13 729			+ 47	_ 30.	. 8		+ 15	+ 11	L 50
Banking Department.									Banking Department.			T		+	<b>T</b>	+
Audit Roll	31	238	232						- 25 LONDON (Received	8389	21 503	8754	10 244	10 315	13 715	72420
DUDYYO	185		1 036		1 048	4 880			+ 288 DEPOSITS. Withdrawn		19 815					1
	217	596			639	661	635		1-1-1-10							72 541
	154	621	652			624	boy		+ 39	-	+1 688-	- 92.	- 254		-1 740	- 121
			10 834						+1514 Discounts. ON L	12	15	4 32	2	26	13	73
	000	4440	14435	14428	14 319	1.5 2.8 1	14 310		<u>– 135) +137</u> 9 [С Тотац Ом			36	19	4	9	89
DEPOSITS TOTAL. +	473	32 541	32 685	34 244	34 219	34070	33 965	4	+1424	22	31	30	21	30	22	162
Post Bills. Capital & Rest.	45	214	2	12	2	2	2		$O_{\rm FF} \left\{ \begin{array}{c} L \\ \end{array} \right\}$	14	7	19	8	8	3	59
		1070	17 670	11070	19 090	17 070	17 670	k		12	16	39	5	9	8	89
TOTAL LIABILITIES.	3 3	50 425	50 5 5 5	52114	52089	51 940	51 835	()	+1410 TOTAL OFF	26	23	58	13	17	11	148
Government Securities		13 3 2 5	13 325	13 325	13 325	13 3 2 5	13 325		TOTAL DISCOUNTS (+ or -) -	- 4	+ 8 -	- 22-	+ 8.	+ 13	+ 11-	+ 14
Deficiency Advances		2 5 5 1	2 551	2551	2 551	2 551	2 551		$= \frac{101 \text{AL DISCOUNTS}(+ \text{ or } -)}{(L)^{B}}$	-	360	-	-	5	-	365
- 33 1649 Discounts, London +	1	804	802		796	790			+ 4 Advances. $O_N \begin{cases} z \\ c \end{cases}$	189	2016	255	35	126	73	2 694
London - 2	34	845		the second s	835	849 4662			- 1) 1652 -					4	3	4 4
-298 <u>3058</u> Advances, London - 2 Country	98	228	224	228	237	239	236		$ + \left[ \begin{array}{c} 1 \\ 9 \\ + \end{array} \right] + \left[ \begin{array}{c} 1 \\ 8 \\ 0 \\ 1 \\ 0 \\ 0 \\ 0 \\ 0 \\ 0 \\ 0 \\ 0 \\ 0$	193	2378	286	35	135	76	3103
	142	365	357	342			315		$- 50 Rw Hdr te OFF L{B}$	- 42	556	255	170	164	200	260
Other Securities =	1-		14 108					-		5	1.	22	. [-	5	3	2 470
	+733	35 0 5 6	35190	37004.	36 971	36 837	36 816		TOTAL OFF	41	557	277	170	ibq	1546	2766
Bununus	811	4 057	14 0 6 5	13796	13 831	13 837	13 7:29	1	- 32 TOTAL ADVANCES (+ or -) +	L 146.	-1851				-1 470	
5 hr Cash in Gold Coin _	7	570	558		554	536		1	- 3							
	2	742	742			730			Discounts & Advances. +	- 142.	+1829-	_ 13 _	- 129-	- 21.	-1459-	+ 351
			15365		and the second				LONDON. Receipts	8488	21700	9 0551	0466	10 511	14 811	75031
Reserve—London. +	0201	4442	14 483	14 0 19	4 - 47	14 141	14 184		-258 Downork. Payments	8447	21804	9 187 1	10 572	10 468	15 135	75613
TOTAL ASSETS. +	3 5	0 425	50 555	52114	52089.	51 940.	51835		+1410 4	- 41.	_ 104_	- 132_	- 106_	+ 43_	_ 324_	
Total Bullion. +	1115	25 9 53	25988	25972	25.953	25 931	25 970		+ 17 Sovereigns-LONDON.							
LONDON SILVER—Available —	13	445	429	426	423	418	415	1			70 064 5				and the second se	
Reserve & Ct. of Deposits and Post Bills +	1.5	46.9	46.7	43.8.	43.9	44.	43.9	-	- 3.				1 1		20019	169 544
								R								

# BALANCES.

	June 1881	Variation from previ	n Wednesda	y, Thursday,	Friday,	Saturday,	Monday,	Tuesday		1 1001	( Thursday,	Friday,	Saturday,	Monday,	Tuesday,	Wednesday,	WEEK'S Total.
		Wednesda	y. L	2	3	4	6	7		June 1881	12	3	4	Ь	7	8	IOTAL.
IIS	sue Department.								<b>A</b> 59	sue Department.							
	Gold Bullion					6 q 046		9044	- 15	BOUGHT	1	1	-		-	pd	71
	" Coin	+ 3	0 15 63	215 55	215 52	215 466		15 3 5 8	-274	GOLD SOLD	12				2		17
	Silver				_	_				COINED							
	BULLION TOTAL.	+ 5	0 24 69	12459	724 50	824512		24 402	-289	$\left(\operatorname{Coin}(+ \operatorname{or} -)\right)$	- 80	- 30	<u> </u>	_	_ 108	+ 188	-Importo 86_
	NOTES TOTAL.		4041	+1 40 34	74031	840 262		40152					To Spain 20			Jo Brazil 5	Exporto 25
	Vizwith Public	. 1. 7				627031		27074								Jotal decre	case of Sov 58
	", Bank								+312	Design (							
32.	mking Department.	- 3	181309	1913 59	3 13 10	213231		13078		OTAL BULLION (+ or -)	- 94	- 29	- 56.	-	- 110	+ 2.57	_ 32
a.	( Audit Roll	_ :	31 20	20 20	0 191	4 191		188		nhing Department.							
	Exchequer	+ 25	4 489	5492	4 5 0 5	65291		5197	- 19 +302	LONDON SReceived		8149			15 100	8296	48 708
	PUBLIC. Other Public Deposits		( , ) .					736	- 6	DEPOSITS. Withdrawn	7562	8 3 4 5	9997		15 298	8346	49 548
6	9 7056 Council of India Chancery		50 b2 55 58				-	681	+ 55		_ 33	- 196	_ 363.	-	- 198	- 50.	- 840
	PRIVATE. ( Bankers					210 319		579	- 7	<b>Discounts.</b> ON $\int L$	10	15	9	1	2	10	46
- t	b 25 350 Other Private Deposits					8 14 256		13 799	- 5217	-1256 C	- 40	28	26	e e		43	148
1	DEPOSITS TOTAL.					_	0		- 735)	TOTAL ON	50	43	35	g.	13	53	194
	Post Bills.			10 25	33202	331 888	Ho	31 475	- 931	Ĺ	11	22	44	h	20	10	110
	CAPITAL & REST.					317 623	3	in hes		$O_{FF} \begin{cases} - \\ C \end{cases}$	8	5	75	240		23	158
	TOTAL LIABILITIES.		•				4	-		TOTAL OFF	19	27	122	•	47	33	268
			0 0 0 2 0 2 0	93024	649 89	649761	0	49348	-921			_		R			
	Government Securities TREASURY BILLS Defeired Al	s	13 32	5 13 32	5 13 32	513325	R	13 325	= 969	DTAL DISCOUNTS (+ or -)	+ 31	+ 16	- 87-	- 22	_ 54.	+ 20-	- 74
	Deficiency Advances	-					1	754	- b41	Advances. $O_N \begin{cases} L \\ s \end{cases}$	48	3	2.8	33	710	- 2	3
+	14 16 63 Discounts, London Country			+5 87				815	- 30}	-94 lc	-	10	4	-	15	6	198
	33 9 5 Advances, London	+ 3:		59309			-	3 680	+ 5211	TOTAL ON	48	22	32		725	9	836
+3	Country		8 23					221	- 15)	5	60	52	_		120	1	113
	Unproductive Securitie Other Securities	es č	4 14 11			5 315		315	_	OFF	49	29	bo		26	453	617
		+							1	India 3/2 Stock IlC		5	6		21	6	50
	ndes SECURITIES TOTAL.	-				135380		35 034		TOTAL OFF	121	86	66		48	459	780
	ies. 57.3					213231		13078		OTAL ADVANCES (+ or -)	- 13.	- 64	_ 34_	-	+ 699.	- 450	+ 56
	315     Cash in     Gold Coin       Silver Coin		50 51 23 71		9 51. 1 71			535	+ 25	Discounts & Advances.	45	48	151			_ 430_	
			1			514 381		14 314									
	RESERVE TOTAL.					513 259		13 375	-594		7641					8815	
	Reserve—London.								400		1626				10 205	8517	51 090
	TOTAL ASSETS.	_ 15	56 50 26	95024	64989	649761		49348	-921		_ 15.	- 290.	- 296-	-	+ 116-	+ 298_	- 187
	Total Bullion.	-	33 25 q 2	202590	7 25 80	125662	-	25 638	-282	Sovereigns-LONDON.	13912	13 860	13 775			13 958_	
	London Silver—Available	e _ 3	4 41	1 41	1 40	7 399		397	-		16 852				23 848		
2 5	Reserve & Ct. of Deposits and Post Bills		3 45	.6 45.	6 44	6 44.7	I	45.1	5	CHERTING HOUDE,	O OUL	101			20 048	1 020	93 262

BALANCES.

1						1				7	1				1	
June 1881 from	ariation n previous ednesday.	Wednesday,	Thursday,	Friday,	Saturday,	Monday,	Tuesday		June 1881	f Thursday,	Friday,	Saturday,	Monday,	Tuesday,	Wednesday,	WEEK'S Total.
	cancsaay.	L 0	9	10		.0	14	QI		. 4	10					
Issue Department.								<b>J</b> 55	ne Department. (Bought	1	Ь		1	1	1	11
Gold Bullion +					-		29123	+ 10			U					
" Coin	86	15 546	15 610	015 004	15 690	15 714	015 766	+ 220	GOLD			*				
Silver									COINED							
BULLION TOTAL.	32	24 659	24 974	174 777	14 811	74 83	224 889		COIN(+ or -)	+ 64	_ 3	+ 83	+ 20	+ 56	+ 405	+1 + 62.5
NOTES TOTAL.								+230			For Australia 12				"Australia 70 Egypt 70	Jomporto 252 Exporto -
NOTES TOTAL,		40409	40 474	40 47	40501	40.58	240 639					m Ireland 50			Fr Scotland 170	2 1 2 4 4 0
Vizwith Public	137	26 899	20 700	26 579	26 348	52626.	226326	-573				· · urana · · ·			arma and some	
" Bank	160	13 5 10	13 774	13 899	14 213	314 320	014 313	+ 803Te	OTAL BULLION (+ or -)	+ 65	+ 3	+ 84	+ 21	+ 57	+ 406	+ 636
Ranhing Danastmant	T											•				-
Banking Department.	23	184	. 181	177	172	. 160	7 165	- 19	thing Department.	80.19	8115	5 556	8 11 ib	0.010	19926	61690
Exchequer +	214	5109	5020	5124	15187	1 5 35.	5 5 5.14	+405	DEDOGIEG							
PUBLIC. Other Public Deposits +	120	862	1 078		1 1 000				+ 531	7841	7 785	7047	8 5 8 3	9526	18 731	59 513
+393 7449 Council of India +	45							- 56		+ 207	+ 330	+ 189	- 137	+ 393	+ 1 195	+ 2177
Chancery +	34	623						+ 30		39	4	5	29	8	14	104
PRIVATE. Bankers	363	10 4 53	10 27.	110 04.	12 0 14	10 11	8 10 032	-4217	<b>Discounts.</b> ON $\begin{cases} c \\ c \\ c \end{cases}$	25	34	31	18	14	32	154
-1.197 24 153 Other Private Deposits -	834	13700	514 010	110 94	110 -114	F14 0 1	1 14 422	. +722	TOTAL ON	64	41	38	41	22	46	258
DEPOSITS TOTAL.	804	131 602	231881	632170	032 419	3227	632 434	+ 832	I OINI ON							
Post Bills.	21	210	1 2	2	2	2	2		$O_{\rm FF} \int L$	10	10	19	12	9	23	83
CAPITAL & REST.	2	-17625	5 17 62.	517 623	517 623	517 62	517 625			6	23	38	44	19	15	145
TOTAL LIABILITIES.	823	4944	049711	4999	550 241	15010	150259	+ 813	Total Off	16	33	57	56	28	38	228
Government Securities							5 13 325	T	DTAL DISCOUNTS $(+ \text{ or } -)$	+ 48	+ 8	- 19	- 9	_ 6	+ 8.	+ 30
Government Securities TREASURY BILLS Deficiency Advances	969	1 58	2158	1 1 58	1 1 589	1 1 58	21582	=	$(L)^{\mathbf{B}}$	-	4	-	13	-	500	517
LEG a Discourse [London ]	64	+ 751	4 78	3 780	5 768	8 78	5 784	+ 301	Advances. ON L's	35	Ь	14	16	82	1037	1190
-74 <u>1589</u> Discounts, Country	10	633	5 851	4 86.	2 828	8 83	2 829	- 8)	+ 22 la	6			LO	4	23	90
3451 Advances, London +	1		0321	and the second s				- 175]	TOTAL ON - 204	41	11	15	52	86	1592	1797
+ 56 Country	13	316						- 29	3247 (LSB	13	-	-	-		-	13
<u>5040</u> Unproductive Securities +	318						5 14 672	+ 5455	+ 153 Victoria God PEF Cs + 89 Caylon God Pots C	34	2	24	264	8	714	1046
Other Securities +		-								26			28	4	30	94
Rev. Advs SECURITIES TOTAL							834 762	+ 69	TOTAL OFF	73	. 3	29	292	12	744	1153
Int. Antd 92 (Notes	160	13510	0 13 77'				0 14 313	+803T	DTAL ADVANCES $(+ \text{ or } -)$	_ 32.	+ 8	- 14	- 240	+ 74	+ 848.	+ 644
Sundries 424 Cash in Gold Coin +	29							- 41	Discounts & Advances							
31b Silver Coin	12			-				- 18	Discounts & Advances.							+ . 674
RESERVE TOTAL.	15	5 14 7 5:	314 99	61513:	31541.	71552	315 497	+.744	$\int Receipts$	8117	8 221	7 320	8755	10 000	20240	62653
Reserve—London.	18.	7 13 675	3 13 84	21402	91424	01432	014 528	+855	TONDON						19 873	61 431
							1 50 259	+ 813		. 160	1 197	. 211	. 80	. 208	+ 367	
TOTAL ASSETS. —				and the second se												
Total Bullion. —	19		6				526073		Sovereigns-LONDON.	13 996	14 012	14 033	14 039	14 074	14 307	+ 549
LONDON SILVER-Available -	. 12	390	1 39		8 385	5 38	5 385	- 14	CLEARING HOUSE.	16 226	10 039	16992	19726	18 198	68 626	156 079
Reserve & Ct. of Deposits and Post Bills 🛖		46.	3 46.	7 46.	5 47.0	2 47	8 474	+ 1.1								
· · ·		-		-			Carlo and	and the second s								

MINIMUM RATE OF DISCOUNT	NIMUM RATE OF DISCOUNT_	2	12
--------------------------	-------------------------	---	----

1

BALANCES.

									and the second							TYP I I	157 1	
<u>June</u> 1881	Variation from previous Wednesday.	Wednesday,	Thursday, 1 b	Friday,	Saturday,	Monday, 20	Tuesday 2_1		Jun	e1881	Thursday,	Friday,	Saturday,	Monday, 20	Tuesday,	Wednesday,	WEEK'S Total.	
Jssue Department. Gold Bullion " Coin Silver		9124					9 172 . 16 490	++	Jssue Dep 48 319 Gold	artment. Bought Sold Coined	יי	23	4	4	-			48
BULLION TOTAL. NOTES TOTAL. Viz.—with Public ,, Bank	_ 594	25 295 41 045 26 301	41 188 26 463	41 283 26 532	41 334	41 305	41 412	+	367 125	(COIN (+ or -)	In Scott bo	In Scotland 20			F. Ireland 10 F. Scotland 70	IS 7 In Anotichilli In Ineland 10	Importo Exporto	476
Banking Department. PUBLIC. Audit Roll Exchequer Other Public Deposits	- 25 + 500	159 5618	157	154	152	149 5532	5515		Banking E Banking E 15 103 587 + 629	Jepartment. On {Received ITS. Withdrawn	9 299	८ १२१	+ 31 7 860 8 0 60	9678	7 611	8267	51	442 873
+ 262 - 7 - 7 - 11 Council of India Chancery PRIVATE. Bankers Other Private Deposits	- 50 + 22 + 1313	612	11 460	687 663 11 720	717 673	10 9 35	10 914	+	173 14 8547 Discou 1807 - 103	nts. On {	+ 104 11 0 8 19	+ 214 16 30 46	- 200 4 21 25	- 649 21 26 49	+ 51 23 7 30	+ 41 5 14	-	431 80 10b 18b
DEPOSITS TOTAL. Post Bills. Capital & Rest. TOTAL LIABILITIES	+ 34 + 3	-	25	25	25	25	25		406	OFF OFF COTAL OFF	L 2 G 3 5	13	4 J 3 B 85	8 17 25	b 17 23	9 2.0 2.q	.*	85 107 192
TOTAL LIABILITIES Government Securitie. TREASURY BILLS Deficiency Advances	8	13 325	13 32 5	13 328	13 325	13 325	13 325		TOTAL DIS	COUNTS ( + or -	в -	+ 21	_ bo	+ 22	-	- 10		6
+30 <u>1619</u> Discounts, London Country		844		80.	850	859			1 Advan 5 + 4 1623 9561 J	Ces. ON $\begin{cases} C \\ C \end{cases}$	s 146 2 148	16 8 25	18 1 25	12-	13 5 15	28 10 38		233 29 263
+644 <u>4095</u> Advances, Country <u>5714</u> Unproductive Securities		+ 217 316	192	185	192	192	187	+	30} - 986 3100 154 205	$O_{\rm FF} \begin{cases} L \\ C \end{cases}$		- 12 15	- 24	411 458	103 5	- 6 10		514 654 59
Rev. Advs SECURITIES TOTAL. Int. Antd. 92 Sundries. 224 Cash in Gold Coin	+1231		14728	514 751	14 890	14939	35 022 14 98b 522	+	242 TOTAL AD			27 - 2	24		115	16		1227 964
316 Silver Coin RESERVE TOTAL.	n _ 10 + 121	1 - 1	bq1 15 q4:	689 615 94:	5 681 316035	680 16137	677 16185	+	9 Discou	nts & Advances		+ 19 8829 8580	7968	10 623	7773	+ 12 8339 8319	53	970
Reserve—London. TOTAL ASSETS.	+ 217	51 616	51 574	51 710	51 731	51140	51207	-	409		+ 8.1	+ 249	- 154	+ 2.5	+ 107	+ 22	+	336
Total Bullion. London Silver—Available Reserve & Ct. of Deposits and Post Bill	le _ 1*	2 2 5 2 2 3 8 2 4 b·c	381	381	377	374	4		339 Soverei 6 CLEARI 1.3		22 139							370

### BALANCES.

										1				1		<b>XX7</b> 1
June 1881	from previous	S Wednesday,	Thursday,	Friday,	Saturday,	Monday,	Tuesday	June	1881	Thursday,	Friday,	Saturday,	Monday,	Tuesday,	Wednesday,	WEEK'S Total.
	Wednesday.	1 22	23	24	25	27	28		1001	( 23	24	25	27	28	29	
Jssue Department. Gold Bullion " Coin Silver	+ 48 + 47b	9 172 16 647	9 189 16 438	9 190 16 478	9 190 16 506	9 191	9192	+ 20 -106 GOLD	ntment. (Bought Sold Coined	١٦	1	-	١	1	-	20
Bullion Total. Notes Total. Viz.—with Public		41569	41377	41 418	41,446	41 443	525 733 541 483 27 0 <b>0</b> 9	- 8b + 594	(COIN ( + or -)	- 209 In Instralia 7 Jo Liebon 200	+ 40.	+ '28	_ 2		Frankralia za	143 + Superto 281 Separto 200 react of Sol 192
" Bank							+14 474	- 68 TOTAL BULL	LION(+ or -)	- 192	+ 41	+ 28	1	+ 38	+ 249.	+ 163
Banking Department. PUBLIC. ++648 -8359 Audit Roll Exchequer Other Public Deposits Council of India	$ \begin{array}{r} - & 18 \\ + & 123 \\ + & 428 \\ + & 456 \\ + & 156 \end{array} $	141 5743 1105	136 5791 1039 938	133	132 5897 1128 948	130 5537 1424 8 8 6 6	125 5467 1346 1348	- 296 DEPOSIT + 241 + 623 + 607	N {Received IS. {Withdrawn		8285	7966	9545	9 625	21795 19874 +1921.	66036 63.143 + 2.893
PRIVATE. ( Bankers	- 4						111 101	+ bq + 337 Discoun		2.5	18	2	12	21	36 15	114
- 900 25 124 Other Private Deposits	_ 20						5 14 000	- 56 - 23		11	23	43	7	109	51	187
Deposits Total. Post Bills. Capital & Rest.		241	25	25	25	25	334085 25 117 b34	+ 602	DTAL ON $OFF \begin{cases} L \\ C \end{cases}$	4 10	41 10 16	45 35 49	19 10 8	11	b 23	76 124
TOTAL LIABILITIES.	_ 25	3 51 3 6 3	351040	50 766	50 850	51 42	151 969	+ bob	OTAL OFF	14	26	84	18	29	29	200
Government Securities TREASURY DILLS Deficiency Advances - 6 <u>1613</u> Discounts, [London Country	E .	5 770 843	1582 791 3844	2 1 582 1 790 + 851	- 1 584 766 845	2 1 389 7 68 5 844	+ 914	=	ار م	3 168	10 65 -	- 15 3	+ 1 300 272	688 32 33	+ 22.	1.302 2420 42
- 964 <u>3131</u> Advances, London Country <u>4744</u> Unproductive Securities	+ 10.	0 18- 3 420 5 14 9 13	14913	- । ४ ५ २ ३ <b>१</b> ३ १४ ९ ७ २	189	18t 325 - 14 9 15	2 319	+1311 + $+131$ + $+131$ + $+131$ + $+444$ - $110$ Rev. Adv - $1$ Privatel Cory	$ \int_{C}^{B} OFF \begin{cases} L \\ S \\ C \end{cases} $	172 3 9 135 5	75 - 20 1	18	572 16 1	50	2.1.14 bob	3.764 9 837 37
Rev. Advs. 114 SECURITIES TOTAL. Int. Antd. 90 Sundries. 225 Cash in 429 Cash in Silver Coin	+ 41	-	+ 14 799	548	5 50L	8 14 732		- 680TOTAL ADV.	otal Off ances ( + or – ) its & Advances.						606 +1568. +1.590.	
RESERVE TOTAL. Reserve—London. TOTAL ASSETS.	+ 33	6 15 231	14 951	1492-	14778	8 14 74	3 15 bq5 7 14 835 7 51 9b9	- 675 - 396 + 606	DON. Payments	8063	8427	8 033	10 221	10 472	22.08 b 21 8 30 + 25 b	67.046
Total Bullion. London Silver—Available Reserve & Ct. of Deposits and Post Bill	-	7 375	- 376	375	368	3 3 5 9		- <b>δ</b> I Sovereig - δ CLEARIN - Σ·8					1		15.077 64 033	

OPERA	TIONS.
OTTITUT	

# BALANCES.

Sure they 1881 Variation Wednesday, Thursday, Friday, Saturday, Monday, Tuesday Wednesday. 29 30 1 2 4 5	June Huly 1881 Thursday, Friday, Saturday, Monday, Tuesday, Wednesday, WEEK'S TOTAL.
Issue Department.	Issue Department.
Gold Bullion + 20 9 192 9 217 9228 9228 9229 9229	(BOUGHT 25 11 - 1 - 57
" Coin + 143 16 190 16 16 121 16 587 16 582 16 523	+ 37 Sold
Silver	Coined
Sucer	Coin(+or-) 30 39 134 5 59 1 23 244
BULLION TOTAL. + 163 259822597725949258152581125952	$\frac{(Coin(+or -))}{6 initiadiz} = \frac{39}{134} = \frac{5}{5} = \frac{59}{4} + \frac{23}{10} = \frac{244}{100}$
NOTES TOTAL. 41-13241 72741 69941 56541 56141 502	Exports 12
	Jotal decrease of Jov? 352
Vizwith Public + 539 26 95427 29527 65627 50227 41427 682	+ 728
"Bank _ 376147781443214043140631414713820	-958TOTAL BULLION (+ or -) - 5 - 28 - 134 - 4 - 59 + 22 - 208
Banking Department. Short issued 1 300	Banking Department.
(Audit Roll _ 19 122 118 115 112 110 4 725	+403 LONDON Received 14285 16 620 10 925 14 big 10 422 15.400 82.271
Exchequer _ 113 5 6 30 3 9 29 3 981 4 236 4 904 1 355	LONDON JUNE 14 200 10 020 10 010 10 10 10 10 10 10 10 10 10 10 1
PUBLIC. Other Public Deposits + 247 1352 2 781 2 611 2 271 2 174 2 242	+ 890 + 1387 Withdrawn 13 904 17 159 11 425 16 219 14 232 15 891 88.806
1+4268-185 Council of India + 259 1030 2423 1083 1036 955 1122	+ 92 + 381 - 537 - 500 - 1598 - 3810 - 471 - 6.535
Chancery + 52 651 660 688 698 736 728	+ 17 (1 15 1b b 9 11 2b 82
PRIVATE. Bankers + 1.8131288111 6131220011 919 9814 9428	$\begin{array}{c ccccccccccccccccccccccccccccccccccc$
+222027 344 Other Private Deposits + 407 14463 14805 14875 15 021 15 002 14 720	+ 25.0 5.90
	TOTAL ON 30 71 29 19 25 45 217
DEPOSITS TOTAL. POST BILLS. + 264636129363293553352933375534320 2 2 2 2 2 2 2 2 2	
CAPITAL & REST 917 62517 62517 62517 62511 62511 62511 625	OFF 10 3 12 39 49 15 9 129
	TOTAL OFF E 21 UE SE 25 th 200
TOTAL LIABILITIES. + 2605539685415453378531185158052145	-1823
Government Securities	$= 3 \left[ \frac{1}{2} \left[ $
Government Securities Treasury Bills Deficiency Advances $\stackrel{!}{=} \begin{array}{c} 1332b 13320 13009$	
	$ \begin{array}{c ccccccccccccccccccccccccccccccccccc$
+ 101 Line Discounts, London $+ 38 808 821 023 823 798 789$ Country $+ 63 906 918 961 945 905 904$	$-\frac{1}{2}$ $-\frac{1}{1693}$ $-\frac{1}{29}$ $-$
	-1603, TOTAL ON 679 90 4 134 16 29 952
+2.881 0.012 Autonnes, Country 5 192 192 192 194 193 195	
<u>1126</u> Unproductive Securities 106 323 316 288 286 286 286	$= -31$ aut $t = 0 \text{ Fr} \begin{bmatrix} L_{s}^{B} \\ 2 & 53 \end{bmatrix} = -38 \text{ ibo ibbg } 133 \end{bmatrix} = 26 \begin{bmatrix} 2 & 289 \\ 2 & 289 \end{bmatrix}$
Other Securities + 67 14 980 15 100 15 073 15 063 15 063 14 988	+ 8 la 9 4 1 4 7 1 26
Rev. Advs., y SECURITIES TOTAL. + 2944379373847638194379093630137170	-767 TOTAL OFF 272 51 201 1074 265 302 2.825
1 Int. Antd. 89 (Notes _ 376 14 778 14 43214 043 14 063 14 147 13 820	-95% TOTAL ADVANCES (+ or -) + 407 + 39 - 257 - 1540 - 249 - 273 - 1.873
Sundries. 227 Cash in Gold Coin + 49 586 581 482 491 460 482	1 - 104
323 Silver Coin 12 667 665 659 655 672 673	+ b Discounts & Advances. + $432 + 84 - 273 - 1008 - 256 - 244 - 1.865$
RESERVE TOTAL 339 10031 15 078 15 184 15 209 15 279 14 975	-1056 Receipts 14 455 17 218 11 310 16 444 15 535 15 939 90.901
100150011404314805144481442514420	- 671 LONDON. Payments 14 603 17 356 11 667 16 467 15 540 16 046 91.679
Licocree Lionaum.	
TOTAL ASSETS. + 2005 53 968 54 154 53 378 53 118 51 580 52 145	-1823 - 148 - 138 - 357 - 23 - 5 - 107 - 778
Total Bullion. + 200272352722327090269612694326907	- 328 SOVEREIGNS-LONDON. 15045 14953 14874 14852 14819 14818 259
London Silver-Available - 5 370 365 361 358 375 379	+ 9 CLEARING HOUSE. 23 062 24 784 20 661 27 534 18 448 19 162 133 651
Reserve & Ct. of Deposits and Post Bills _ 4:4 44.1 42.9 42.7 42.8 45. 43.3	8

BALANCES.

July 1881	Variation from previous	f Wednesday,	Thursday,	Friday,	Saturday,	Monday,	Tuesday	1	. l. 19	881 Th	ursday,	Friday,	Saturday,	Monday,	Tuesday,	Wednesday,	WEEK'S Total.
1001	Wednesday.	1 6	7	8	9	11	12		uly 18	501	7	8	9		12	13	
Jssue Department. Gold Bullion " Coin							9267 016196	+ 39	ue Department. Bought Sold		١	-		38		-	39
Silver Bullion Total.	_ 208	25994	125 731	25 646	25 582	25 52-	25463	-311	COINED COIN (+ 0)	r –)	44.	_ 85_		- 73 Z Malta 40	_ 64	+ 26	- Importo - 324 Exporto 40
Notes Total. Viz.—with Public ,, Bank	+ 594	27 548	527 381	127 564	127391	27 239		-132								Jotal dicre	case of sure 291
Banking Department.	Short issued Thort issued To Audit Roll	3 1 1 00		650	550	550			tal Bullion (+ or thing Department.			_ 85_		_ 55			
PUBLIC. Exchequer Other Public Deposits	_ 4.301	1329	1 1 1 2 1 0 9	8 1 80-	1 1 714	1 1 180	1 1 3 54	-+ 25 -1.162	LONDON SReceive DEPOSITS. Withdr		005	17299	7 735	7 712	7981	7417	59 593 58 788
+ -2305- b. 480 Council of India Chancery PRIVATE. { Bankers		718	5 12 2b.	1352	1 13 361	0 1 313	5 1 435	-114 +717 +988	Discounts. ON	$ \left\{\begin{array}{c} L\\ C \end{array}\right. $	7 8	+ 421 - 7 38	- 033 7 29	- 139	_ 68 14 30	- 91. 16 18	- 1195 52 129
+ + 9627 440 Other Private Deposits DEPOSITS TOTAL, POST BILLS,	- 2209	33 920	533 b 44	+33921	6 33 581	133 531		- 70/	Total On		15	45	36	7 6	44	34	181
CAPITAL & REST.		17 851		25			25		Off Tomus Off		15	47	45	11	5	30	153
TOTAL LIABILITIES <b>Interstand</b> <i>Government Securitie</i>	=	1 582	1 1 580	2 2464	4 2 46 4	+ 2464	51 507	-517 + 882To	TOTAL OFF		25	- 9-	72 - 36	רי - יס.	19 + 25	34	- 40
Deficiency Advances - + 8 172.2 Discounts, {London Country	+ 1 200	5 1200 808 5 914	8 80.	5 803	0 1 000 5 788	o 900 5 780	0 900 0 780	- 300 - 28 - 12	<b>Advances.</b> ON - 40 1.682	$ \begin{cases} L \\ S \\ C \end{cases} $	た 112 4	- 22	- 14 1	68 3	25 9	- 30 5	3271
<u>-1.8-1</u> <sup>3</sup> <u>4.1.3 9</u> Advances, <u>S-8 6 1</u> Unproductive Securiti	es _ 63	s 198 5 260	0 26	5 198 0 26	5 iqt 1 200	0 iqu	+ 197	+ 9	TOTAL ON -999 2.140 Rus after -20 Brishe Cropp	$\int L \begin{cases} \mathbf{B} \\ \mathbf{S} \end{cases}$	118 500 85	22 200 43	15 200 113	72 - 94	34 3 1	35 - 27	29b 903 369
Other Securities 7 Rev. Advs SECURITIES TOTAL.							8 36 550	- 348	- 80 East ton metrop TOTAL OFF	tc37.	4 589	243	- 313	5	6	4 31	19 1291
Int. Antd. 33 Sundries. 227 200 Cash in Silver Coin Silver Coin	_ 109		8 46	6 46-	7 45.	2 44		- 179To + 29 - 19	TAL ADVANCES ( + 0 Discounts & Advan								11
RESERVE TOTAL. Reserve—London.	_ 900	51512	615 23:	3 14 96	21505	215 130	1 14 957 8 14 051	-169 -262	LONDON. Paym	pts 11 nents 11	370 339	17.71 b 17 880	7 731	7803 7823	8009	7501	60 188 60 469
TOTAL ASSETS.							151504	-517								- 17-	
Total Bullion. London Silver—Available Reserve & Ct. of Deposits and Post Bill	le 🕂		6 37.	2 36	7 360	+ 36.	8 26 6 23 2 3 62 8 44.4		Sovereigns—LOND CLEARING HOUSE.			14:732   17 659					221

MINIMUM	RATE	OF	Discount_	2/2	1
---------	------	----	-----------	-----	---

BALANCES.

1 0	TZ-station	CTTT 1 1	-	-				1		1				<i>(</i> <b>1</b> )		XX7 1
July 1881	Variation from previous	Wednesday,	Thursday,	Friday,	Saturday,	Monday,	Tuesday	la.	ly 1881	Thursday,	Friday,	Saturday,	Monday,	Tuesday,	Wednesday,	WEEK'S Total.
_	Wednesday.	13	14	15	16	18	19			14	15	16	18	19	20	
Issue Department.								Issue I	enartment	1						
Gold Bullion	+ 30	02b-	9 268	a268	0260	9218	0 710		(BOUGHT	1	-	1	-	1		3
" Coin			10 232					- 48	SOLD				51			51
Silver	_ 0 _ 4	10 2 2 2		_ 10 _01	- 10 100	10 100	10 212	- 10 Gold	COINED							
									-							
BULLION TOTAL.	_ 285	25 4 80	25500	25 470	25 435	25 38-	25431	- 58	COIN(+ or -)	+ 10	- 30	_ 36	+ 3	+ 43	- 19	- Jupert 29
NOTES TOTAL.		4123	41250	11 4 50	11195	41130	1		9	In Australia bo						Sports -
		71-00	17.200		41 1 00	11.10	41.01	1	-					Dete	il increase	d South 15
Viz.—with Public	- 28-	27 261	27381	27733	27 447	27263	5 27 333	+ 72						0000		T. T.
" Bank	+ 2	- 13979	513869	13 487	13 7 38	13 874	13848	- 130 TOTAL B	ULLION $(+ \text{ or } -)$	+ 11	_ 30	_ 35	- 48	1 44	- 19	- 77
Banking Department.	Short issu	d) 1.50		and the second s		350			_					T		
( Audit Roll	To Audit Rol							160	Department.				~ · · ·			
Exchequer	- 10	1319	1 466	1453	1186	1 233	5 1 298	LON LON DEPO	arma						7477	60.757
PUBLIC. Other Public Deposits	- 129:	987	88.5	971	1045	1 086	1174	+ 187 + 24	In unaraion	16 883	9819	10 177	8 520	8286	7582	61.207
-1726 4754 Council of India	- 131	619	834	826	813	798	871	+ 252	1	15	_ 80	3.54	+ 112	13	- 105.	- 510
T Chancery	+ 703		3 1 411					- 23)	( r							
PRIVATE. S Bankers			013 451					Disco	ounts. $O_N \begin{bmatrix} L \\ G \end{bmatrix}$	13	24	1 28	18	13	5	80
+1277 28 717 Other Private Deposits	- 28	1492	114894	+14801	14823	14936	14772	- 1551-47	3 [0	12	00	20	11	10	7	103
DEPOSITS TOTAL.		2.5					<b>b</b> 5 <b>b</b> · <b>-</b>		TOTAL ON	25	59	35	29	23	12	183
Post Bills.			133297					- 226	Ĺ	25	12	27	11	a	5	89
Capital & Rest.	+ ''		7 25	25		25	25		OFF C		26	1		20		
	+ 14	1 0 0 0	517880	5 1 000		11000	000			17		32	18	37	10	140
TOTAL LIABILITIES.	_ 414	- 51 610	51420	251127	51110	51 342	- 51 375	235	TOTAL OFF	42	38	59	29	46	15	229
TREASURY BILLS Government Securities	+ 88.	2 2461	4 2 4 6 .	1 2464	2462	1 2464	2464	TOTAL D	SCOUNTS (+ or -)	- 17	+ 21	_ 24		23	_ 3.	46
Deficiency Advances	-		1 13 00-					1 1 14 Merer 2'	12 °/0	1/1			-			
	- 40							Adva	<b>Inces.</b> ON $\left\{ L \right\}_{s}^{2}$	845	87	2	4	11 34	b	978
- 40 1682 Discounts, London Country		0 792 + 890				0 0 1				1	90	9	-1	6	8	121
London	[ 99			1		2 741		- 34/ 1639	TOTAL ON	ghh			F	F.		
-995 3144 Advances, Country	1 1	3 199			1 1-1			+ 65 -103	3	866	178	11	5	51	15	1.126
<u>4826</u> Unproductive Securitie	1 / · · · · · · · · · · · · · · · · · ·	+ 282			252	2.55	- 440	+ 156 Rev. 4	$L_{\rm L}^{\rm B}$	1055	-	-	6	68	ī	8
Other Securities	+ 100	1508	0 15 212	15 217	- 15 210	15210	0 15 236	+ 150 124 500	midad wel Ball	6	79	10	-	- 08	0	1.224 48
Continuing Tomas	1.31	36 46	36355	536434	36202	36 30-	36 381	- 86	$\begin{array}{c} \begin{array}{c} \begin{array}{c} \begin{array}{c} \begin{array}{c} \begin{array}{c} \begin{array}{c} \end{array}\\ \end{array}\\ \end{array}\\ \end{array}\\ \end{array}\\ \begin{array}{c} \begin{array}{c} \end{array}\\ \end{array}\\ \end{array}\\ \end{array}\\ \end{array}\\ \begin{array}{c} \begin{array}{c} \end{array}\\ \end{array}\\ \end{array}\\ \end{array}\\ \end{array}\\ \end{array}\\ \begin{array}{c} \begin{array}{c} \end{array}\\ \end{array}\\ \end{array}\\ \end{array}\\ \end{array}\\ \end{array}\\ \begin{array}{c} \begin{array}{c} \end{array}\\ \end{array}\\ \end{array}\\ \end{array}\\ \end{array}\\ \end{array}\\ \end{array}\\ \begin{array}{c} \begin{array}{c} \end{array}\\ \end{array}\\ \end{array}\\ \end{array}\\ \end{array}\\ \end{array}\\ \end{array}\\ \end{array}\\ \end{array}\\ \begin{array}{c} \begin{array}{c} \end{array}\\ $					1.0	,	
Rev. Advs. 26 SECURITIES TOTAL.										1001	121	10	14	68	6	1.280
Int. Antd. 2-7 Sundries. 231 Cash in Notes	+ '	21397	813860					- 130 TOTAL A	DVANCES(+ or -)	- 195.	+ 57	+ 1-	- 9-	- 17.	+ 9-	- 154
tran Cush in Gold Coll	+ 3.							- 5								
_284 Silver Coin	- 1	8 651	+ 653	5 646	642	. 643	6 640	- 14 Disco	unts & Advances.	- 212.	+ 78.	_ 23_	- 9-	- 40	+ 6-	- 200
Reserve Total.	+ 1.	1514	31506.	114 690	14908	15 035	14 994	-149	∫ Receipts	17 338	9943	10222	8 100	8472	7.734	62.409
Reserve—London.	- 270	14031	4 14 097	1 14 067	14 025	13991	14063	+ 29 LO	NDON. Payments	17 275	9973	10 264	8729	8405	7667	62.313
Licocrite Lionuon.																
TOTAL ASSETS.	- 414	151010	051427	231124	51110	51 344	151 3 75	- 235		+ 63.	_ 30.	- 42-	- 29-	+ 67.	+ 67-	+ 96
Total Quillion	55	026654	26 698	326673	26 605	26548	3 26 577	- TT SOVER	ugns-LONDON.					and the second	9-0	
Total Bullion.	1															+ 60
LONDON SILVER-Available						1 State			ING HOUSE.	59 303	20 330	18 694	10 822	17737	14 538	147424
Reserve $\mathfrak{P}$ Ct. of Deposits and Post Bills	+ 't	44.	8 44.0	1 44.1	44.9	44.0	1 44.7	1								and the best of the second sec
			and and and and and	and the second second		-										

### BALANCES.

July_ 1881	Variation from previous Wednesday.	Wednesday, 20	Thursday,	Friday,	Saturday, 23	Monday, 2.5	Tuesday		July	1881	Thursday,	Friday,	Saturday,	Monday, 2.5	Tuesday, 26	Wednesday,	WEEK'S Total.
Jssue Department. Gold Bullion " Coin Silver		9219						- 181	te Department Bough Gold Coined	гт	65	- 8&	1	16	- 13		1182
Bullion Total. Notes Total. Viz.—with Public		25412	41162	41041	41043	41 031	40991	- 171	COIN ( -	+ or -)	+ 65	_ 33	+ 1	+ 4	<u>-</u> 2٦	- 2.5 Jotal devi	-Importo = Exporto = case of lov? 36
" Bank	481 Thort issued	13930							FAL BULLION (+		-	_ 121	+ 2	_ 12	_ 40	_ 25	_ 196
Banking Department. PUBLIC. Audit Roll Exchequer Other Public Deposits	to Judit Rolls	302	274	251	286	266	290 1428	- 12 + 224							ጊ 44ጊ ጎ 114		45 28b 45 344
t - 964.6.58 Council of India Chancery PRIVATE. [ Bankers	+ 24b - 61 - 98	13 692		13 634	1255	1240	1290	- 279 - 72 - 72 - 60	Discounts.	$O_{N} \begin{cases} L \\ C \end{cases}$	+ 31	- 262 16	2	۱	+ <sup>333</sup> 9	- 130	- 58 53 65
H -240 28 477 Other Private Deposits DEPOSITS TOTAL.		14 785 33 1 3 5 :					1	- 403	- 1 6 7 Total (		ין 31	21	19	18	14	6	118
Post Bills, Capital & Rest,	+ 18	259		25	25	25	25		Тотаl (	$O_{\rm FF} \begin{bmatrix} L \\ C \\ C \end{bmatrix}$	8 12 20	15	23 58	15	22	0 13	91 123
TOTAL LIABILITIES. TREASURY BILLS Government Securities	-	51 292 2464 13121	2464	2464		2464	2464	= 412 $= Tor$	TAL DISCOUNTS (	-	+ 17	- 9	81 _ bo	- 7	36 - 22	21 _ 15	- 9b
Deficiency Advances — 46 1.6.36 Discounts, {London Country	- 500 - 9 - 37	300 783 853	300 195 858	796	775		748	- 4b]-	<b>Advances.</b> () - 81 1555	$O_{N} \begin{cases} L \begin{cases} B \\ S \\ C \end{cases} \\ - \end{cases}$	100 b	2 27 11	- Ъ	35 17	- 25 12	26	2 213 b1
London - 154 2.990 Advances, London Country - Unproductive Securitie	- 227 + 73 * 145	2719 271 429 15239		284	290	303 264	306	+ 35}- - 136 %	Тотац ( + 43 3033	$D_{\rm N} = \int_{\rm OFF} \left\{ L \left\{ \begin{matrix} \mathbf{B} \\ \mathbf{S} \end{matrix} \right\} \right\}$	106	40 - 20	- -	52	37 - -	35 - 33	276
Other Securities Rev. Advs. 177 SECURITIES TOTAL. Int. Antd. 21 (Notes	- 290	36177	36176	36 1 38	36017	35968	36003	- 174	TOTAL (		109	20	-	4	9	1 34	18
Sundries. 231 <u>429</u> Cash in Notes Gold Coin Silver Coin	+ 34	13 930 545 640	476	514	472	475	494	- 51	Discounts & Ad			+ 20		_ %. _ 15	+ 28	- 14	+ 44
Reserve Total. Reserve—London.		15115						-238	LONDON.	eceipts ayments					7 546 7291		45 938 46 038
TOTAL ASSETS.		51 292						-412		-						- 137	
Total Bullion. London Silver—Available Reserve & Ct. of Deposits and Post Bill		26 597 352 452	_	26 337 341 44.7	26293 337 45-2	334	331		overeigns—LO						14 679 11 992		+ 23 91 415

- 14 ·

# BALANCES.

anninon terre or piscourt		DALIANCES.						0122				
Jul + Au 11881	Variation (Wednesday, Thursday	, Friday, Saturday,	Monday,	Tuesday	11/1/1/1001	(Thursday,	Friday,	Saturday,	Monday,	Tuesday,	Wednesday,	WEEK'S Total.
July + August 1881	from previous Wednesday. 27 28	29 30	١	2	July + August 1881	1 28	29	30	1	2	3	
Jssue Department.					Issue Department.				4			
Gold Bullion	- 181 9038 863	3 8634 8 651	•	8261	(Bought	1	1	11		10	-	29
" Coin		0 16 09410 009		16 111	Sold	406				400	28	834
Silver					Gold Coined				-			
Bullion Total.	- 196/252162484	2 44 478 74 660		24 372	Coin (+ or -)	+ 12	- 96	_ 85	_	+ 102	- 101	-1 168
Notes Total.					- 844	F. Anotralia to	1			mhistralia		Importo 316 Exporto 100
NOTES TOTAL.	40960405-	3 40 47840 410		40 122		Jo Lisbon 100				145	Total decreas	
Viz.—with Public	- 26526 96y2y2	0 27 601 27 556		27 713	+ 746	Vo diston 100				-		1
" Bank	+ 69 13 999 13 36	3 12 877 12 854		12 409		- 393	- 95	_ 68 .		- 288	- 129	- 973
Banking Department.	Short issued 200 20			150	Banking Department.	1						
Audit Roll	- 29 273 25		-	262	LONDON [Received	16 565	8913	10 836	ŀ	11 604	9302	59 220
Exchequer	+ 133 1337 131			839	- 498 DEPOSITS. Withdrawn	17 133					9487	58 654
PUBLIC. Other Public Deposits	- 65 860 74 55 810 50			1252	+.592 - 252							
- 87 4.571 Council of India Chancery	- 55 810 50 - 71 1291 120			757	- 53	- 568	- 115	- 337.		- 232	185.	
PRIVATE. (Bankers	440 13 252 12 89		4	11 953	Discounts. ON	16	21	Ь		41	21	105
- 147 28 330 Other Private Deposits				15046	32 -1331 [0	23	39	27		21	9	119
DEPOSITS TOTAL.			p	51510	TOTAL ON	39	bo	33	2	62	30	224
Post Bills.	- 234 32 901 3222		4	31318	_1583	12	1	29	fa	14	5	67
CAPITAL & REST.		1 17 901 17 901	He	17 901	OFF C	20	22	26	Li.	31	10	109
			. 0		TOTAL OFF	32	29	55	0	45	15	176
TOTAL LIABILITIES.	- 201510315030		8	49469			+ 31		3		1	
TREASURY BILLS Government Securities		24 2464 2464	xx	13121	TOTAL DISCOUNTS (+ or -)	+ 7	+ 01	- 22.		+ 17	+ 15.	+ 40
Deficiency Advances		00 300 300	B	300	Advances. $O_N \begin{cases} L \\ s \\ s \end{cases}$	511	210	26	y	3	-	54.5
- ab <u>1540</u> Discounts, London	- 38 745 74	a our out	-	767 806	+ 11 + 33 + 11 + 33 1575 $c$	26	17	b	ar	56	3	747
Country	- 58 195 70 + 1 2 1 20 2 b.			2618	- 102) TOTAL ON	537	229	33	B	59	3	861
+ 44 <u>SOS4</u> Advances, Country	13 314 3			367	+ 53/ 49		-2-1	00				
<u>4574</u> Unproductive Securitie	133 296 2		主义传	240	- 50 Rev Adur to On L}	555	243	35		21	10	31 834
Other Securities	- 15 237 15 2	36 15 286 15 284		15462	+ 22 St 72 Inividual ic C	29	8	2		13	-	52
Rev. Advs 44 SECURITIES TOTAL.	- 185 35 992 35 9	443599135953		36 151	+ 159 TOTAL OFF	584	251	37		35	10	917
Int. Antd 20 (Notes		3 12 877 12 854		12 409	-159° TOTAL ADVANCES (+ or -)	- 47	- 22	- 4.		+ 24	- 4	- 56
Sundries 232 Cash in Gold Coin		1 500 419		392	-132							
296 Silver Coin	_ 124 516 5:	8 529 524		517	+ 1 Discounts & Advances.	- 40	+ 9	- 26.	-	+ 41	+ 8.	- 8
Reserve Total.	- 46 15 039 144	48 13 906 13 797		13 318	-1721 Seceipts	16 800	9070	10 928		11 755	9452	58005
Reserve—London.	_ 100 14 030 13 52	13 384 13 041		12 635	-1395 LONDON. Payments					12 161		59131
				49469	-1562	491	Tha	_ 343.			- 231	
TOTAL ASSETS.	- 201510315030											
Total Bullion.	_ 3412625625qc			25281	- 975 Sovereigns-LONDON.	14 712	14 656	14 500		14 670	14 650	_ 30
London Silver—Available	- 23 329 31	5 309 300		303	- 26 CLEARING HOUSE.	48.618	17 464	18 553	-	22 817	17 343	124.795
Reserve & Ct. of Deposits and Post Bills		4 43.4 43.3		42.1	- 3.2							
				1								

### BALANCES.

August 1881	Variation	Wednesday,	Thursday,	Friday,	Saturday,	Monday,	Tuesday	-	/ / 1001	Thursday,	Friday,	Saturday,	Monday,	Tuesday,	Wednesday,	WEEK'S Total.
August 1881	from previous Wednesday.	1 3	4	5	Ь	8	9		August 1881	1 4	5	6	8	9	10	
Issue Department.									Issue Department.					38		39
Gold Bullion	- 805				8223		7841	-	- 392 BOUGHT SOLD		10		110	310	2	432
"Coin Silver	- 168	16 0 10	15 844	15 797	15 779	15 042	15 773		-2.37 GOLD COINED							
		í					6 . h.		$C_{OIN}(+ \text{ or } -)$	166	47	_ 18	- 137	, 131	L 30	- 209
BULLION TOTAL. NOTES TOTAL.	- 973		24 077					1	-629		1		- 101	Fr Anstralia 97 "Brazil 7	T	Importo 104 Esporto 140
			39 827	The second s						To Buenos 100 Ayres 100	-	7o —	2 40	Dota	il décrease à	1 Jor! 139
Viz.—with Public	+ 701	27 668	27 658	27 729	27 588	27 526	27403		- 265							1
" Bank	- O	and the second s	5 12 169	12 041	12164	11 979	11 961	-	- 364 TOTAL BULLION (+ or -)	_ 166	- 57	_ 18	- 247	_ 141	+ 29	_ 000
Banking Department.	to Audit Roll	3	150	100	100	100	100		Banking Department.							FEAST
Audit Roll Exchequer	- 371	966			956	869			+ 5 - 31 LONDON Received DEPOSITS. Withdrawn	10263	1 1 1				12949	55.936
PUBLIC. Other Public Deposits	+ 144	1004	908	893					- 28 + 174 (Withdrawn	10 518	8166	8 696		8607	13 881	57.657
- 410 4161 Council of India	- 100				982				+ 105 + 123	- 255	- 192	- 189	- 222	+ 69	- 932	•
PRIVATE. ( Bankers			11 470						_lobi Discounts. ON	11	14	7	26	8 32	72 44	138
-1071 27 259 Other Private Deposits		- 15 47	015624	15342	15331	15820	15653	×	+ 183} - 878	22		4-7	98		116	239
DEPOSITS TOTAL.	- 1 4 8 1	3142	031167	30890	30999	30793	30716		TOTAL ON		47	54		40		377
Post Bills.	+ 7	231	0 25	25	25	25	25		OFF I	32	19	29	1-2_	16	11	119
CAPITAL & REST.	+ 29	1793	017930	17 930	17930	17930	17930			34	35	64	1 12	28	5	178
TOTAL LIABILITIES.	_ 1448	54958	6 49 34-	149079	49 179	48 973	48 896	1	- bgo Total Off		54	93	'24	44	16	297
Treasury Bills Government Securities		2464	13121	+ 2464	13119	2404	2464		TOTAL DISCOUNTS (+ or -	) - 44	- 7	_ 39	+ 74	- 4	+ 100	
Deficiency Advances	=	300			200	-	-		-300 $-42$ Advances. ON $\begin{cases} L \\ \\ \end{cases}$	- - 	15	- 3	107	-	80	15
+ 48 1588 Discounts, London Country	+ 38								+ 22 - 20 10	1	3	16	4	10	4	38
2978 Adrances SLondon	- 115		8 2 5 5 9	2 57:	3 2 5 7 4	2565			- 68 TOTAL ON	34	30	19	111	10	84	288
4.566 [Country									+ $\frac{10}{2930}$ + 10 Rev. Adv. OFF $\begin{bmatrix} L \\ L \end{bmatrix}$	3 -	- 12	-	3	-	2	2
Unproductive Securitie Other Securities			5 15 545							83	-	-	113 5	25	662	301
Rev. Advs 16 SECURITIES TOTAL.	+ 268	53625	36154	+ 36 060	036030	3589-	35896		- 361 TOTAL OFF	85	12	2	121	32	70	322
Int. Antd. 12 (Notes			5 12 169					-	-364TOTAL ADVANCES (+ or -)	_ 51	+ 18	+ 17	_ 10	_ 22	+ 14	_ 34
Sundries. 233 Cash in Gold Coin			6 510	481		611	559		+ 73							
<u>261</u> (Silver Coin		2 519				486									+ 114	
RESERVE TOTAL.	- ידי	13 32	9 13 193	13 010	13140	13070	13 000		- 329 - 324 LONDON. Receipts Payments		8214	8591	1944	8 836	14 488	58 522
Reserve—London.			4 12 252													58964
TOTAL ASSETS.	- 144	54958	649344	49070	149179	48973	48896	-	- 690 .			and the second se			- 118	
Total Bullion.	_ 1000	2524.	25101	24 999	3 24 978	24 852	24 653		-594 Sovereigns-LONDON	14.406	14.396	14 412	14 178	14 257	14 273	- <sup>3</sup> 77
London Silver—Availabi						1	1.		- 42 CLEARING HOUSE.	24 381	18 008	17 767	16 049	16 564	15 937	108.706
Reserve & Ct. of Deposits and Post Bild		42	1 41.0	41.	1 42.	42.1	41.0	P	- '2							
							-	18 1	Anna							

BALANCES.

		1		1	1		1				14	1		1 25 2	<i>(</i> <b>1</b> )	TIT I and I and	Warn's
August1881	Variation from previous Wednesday.	Wednesday,	Thursday,	Friday,	Saturday,	Monday,	Tuesday	-	Augu	st 1881	Thursday,	Friday,	Saturday,	Monday,	Tuesday,	Wednesday,	WEEK'S Total.
Issue Department. Gold Bullion	- 393							· · · ·	Issue De	partment. BOUGHT SOLD	-	1	1		1 6	207	3 290
"Coin Silver	- 207								+ 130 GOLD	COINED COIN(+or -)	_ b.5	13	. 8	- 88	+ 42	+ 25	1 155
BULLION TOTAL. Notes Total.		39 393	23708 39458	3q 38b	39395	39 406	39 443		+ 50		F. Jreland 50	Fredaris 11 Jo Scotland 20	+	9. Brazil 50 Australia 80	F. Australia 6	tal inverse	Importo 149 Exporto -
Viz.—with Public ,, Bank	_ 323	12 002	27 374	11 934	12 030	12209	12 229			(+  or  -)	+ 65		+ 9	+ "	+ <sup>3</sup> 7	- 182	_ 132
Banking Department. Audit Roll Exchequer	5 Andit Roll	242	100 231 890	100 221 902	75 241 844	75 235 930	228	-	Banking - 14 + 38 LOND DEPOS	TTTTC S		15228			8651	7243	56 974
PUBLIC. PUBLIC. Other Public Deposits Council of India Chancery	- 104 + 36 + 84	446	835	953 112 1319	695	546			+ 529 + 172	t (in anarawn	7705 + 254		1 1		8 629 + 22	7510	
PRIVATE. Bankers 25 768 Other Private Deposits	- 1 707	10 082	10214	10 741	10980	10793			+ 718 Discon - 447 + 27	1 ( <i>C</i>	10 15 25	45 92 137	5 26 31	9 12 21	9 9 18	93	87
DEPOSITS TOTAL, Post Bills.	+ 20	265	- 25	25	25	25	30365		+ 445	TOTAL ON $OFF \begin{cases} L \\ \sigma \end{cases}$	5	1	33	- 11	1	1	14
CAPITAL & REST. TOTAL LIABILITIES.			48389	2.11.					+430	Total Off	] 12	14	59	13	15	2-0	131 205
Treasury Bills Government Securities Deficiency Advances	- 920	1544	13120	1544 13120		1544			=	SCOUNTS (+ or -) $\begin{bmatrix} L \end{bmatrix}_{a}^{B}$	+ 13	+ 113 18 486	_ b1	- 3	- 4 13	- 19.	233
+ 40 1668 Discounts, London Country	+ 10		874	949	916	815 915 2691	909		+ $15$ Advar + $43$ + $58$ + $145$ + $145$		323	510	163	34	7	25	1094
- 34 2944 Advances, Country 4612 Unproductive Securities		2 392 271		2.50	395	393	3 394		+ 2}+ 147 + 2}+ 147 + 6 Rev Addi: - 3 Cay Low B	$\mathcal{L} = \frac{1}{2} \int L \left\{ \mathbf{B} \right\}$	117	524	10 165 26	6 27 36	1 8 6	100	111 842 86
Rev. Advs 26 SECURITIES TOTAL. Int. Antd 12 (Notes			35 280				35299			TOTAL OFF	121	536	201	bg	15	103	1045
Sundries. 233 271 Cash in Gold Coin Silver Coin	+ 68	554	540	538	512	566	541		$\frac{+227}{-13}$ $\frac{+3}{-13}$	ints & Advances.			- 4 _ 65	- 32 - 35		- 98. - 117.	+ 49 + 88
RESERVE TOTAL. Reserve—London.	_ 445	11 962		12 177	12240	12 331	12 392		+222 +430	<b>NDON.</b> $\begin{cases} Receipts \\ Payments \end{cases}$	8 138 8 104	15 383 15 202	9 775 9706	8412 8327	8 790 8 729	7403 7566	59 901
TOTAL ASSETS.		-					48554		+ 430							- 163.	
Total Bullion. London Silver—Availabl Reserve & Ct. of Deposits and Post Bill	e — 43		24 7 33 255 43		266	264	266		+ $45$ Sovere + $7$ CLEAR: + $1$	-	14 281						+ 151

MINIMUM RATE OF DISCOUNT  $\frac{2\sqrt{2}-3}{2}$ 

BALANCES.

MINIMUM RATE OF DISCOUNT $\frac{2\sqrt{2}-3}{3\%}$ BALANCES.	OPERATIONS.
August 1881 Variation from previous Wednesday, Thursday, Friday, Saturday, Monday, Tuesday Wednesday. 17 18 19 20 22 23	August 1881 Thursday, Friday, Saturday, Monday, Tuesday, Wednesday, WEEK's TOTAL.
Issue Department. Gold Bullion - 287 7553 7554 7153 7153 b925 b932 "Coin + 15515958 15945 15904 15921 15921 15845 Silver	Jssue Department.         1         -         -         17         3         21           - 621         BOUGHT         1         -         -         17         3         21           - 113         GOLD         SOLD         401         228         10         153         792
BULLION TOTAL. NOTES TOTAL. - 132 23 511 23 499 23 059 23 074 22 846 22 997 39 261 39 249 38 809 38 824 38 596 38 529	$\begin{bmatrix} -734 \\ Coin(+or-) \\ -13 \\ -41 \\ +17 \\ = \\ \begin{bmatrix} -1b \\ 35 \\ Jo \\ J$
Vizwith Public , Bank Bank - 374 27 017 26 979 29 085 26 855 26 7 28 26 753 - 242 12 244 12 270 11 722 11 969 11 868 11 774	- 264 - 470 TOTAL BULLION (+ or -) _ 12 _ 442 + 17 _ 228 _ 69 - 142 _ 876
Banking Department.       Short issued to Audit Roll       75       75       25       -         PUBLIC.       Audit Roll       24       218       212       258       272       268       263         PUBLIC.       Exchequer       324       1270       1435       1648       176       1858         PUBLIC.       Other Public Deposits       +       226       1126       1096       928       958       1071       1194	Banking Department.       Hereived       b q 4 2       q obb       b 331       1 855       8 274       8 118       4b 58b         + 45       LONDON {Received       b q 4 2       q obb       b 331       1 855       8 274       8 118       4b 58b         + 598       DEPOSITS.       Withdrawn       1 038       q 2q 3       b 34 2       1 691       1 878       1 893       4b 135
+ $343$ $4495$ Council of India Chancery _ 51 12b7 1255 123b 123q 1233 1297 PRIVATE. Bankers + 810 10 892 10 334 10 539 10 512 10 408 10 571	$\begin{array}{c ccccccccccccccccccccccccccccccccccc$
+ $108 \frac{2589b}{0ther Private Deposits} - 702 14984 15080 14474 14442 14 54 14527$ DEPOSITS TOTAL. + 451 30371 30300 2979929918 30074 30430	$\begin{bmatrix} -459 \\ -778 \\ Total ON \\ + 59 \end{bmatrix}$ $\begin{bmatrix} 10 \\ 14 \\ 01 \\ 23 \\ 51 \\ 54 \\ 241 \\ 362 \\ 250 \\ 981 \\ 981 \end{bmatrix}$
Post Bills.     29     236     25     25     25     25       CAPITAL & REST.     +     31     17970     19970     19970     19970     19970	$\begin{array}{c ccccccccccccccccccccccccccccccccccc$
TOTAL LIABILITIES.       +       453       4857748520       48019       48138       48294       48650         Shearing Bills       -	$\frac{1}{2} + \frac{13}{10 \text{ TOTAL OFF}} = \frac{25}{25} + \frac{57}{57} + \frac{57}{107} + \frac{57}{10$
$\begin{array}{c ccccccccccccccccccccccccccccccccccc$	$\begin{array}{c ccccccccccccccccccccccccccccccccccc$
+48 $\frac{299^{2} Advances}{4 b 98}$ $\begin{cases} London \\ Country \\ + 2 \\ 394 \\ 39b \\ 39b \\ 39d \\ 39b \\ 39q \\ 39c \\ 39c$	$\begin{bmatrix} + 113 & TOTAL ON & 8q 5 7 202 124 54 481 \\ + 3 + 110 & 3108 & & - & - & - & - & - & - & 100 \\ - 83 Fix Add & OFF \begin{bmatrix} L \\ 8 & 94 & 2 & 2 & 94 & 1 & 15 & 208 \end{bmatrix}$
Rev. Advs. 143 SECURITIES TOTAL. + 201 352923517235182350953534535802 Int. Antd. 10 (Notes + 242122441227011722119691186811774	1 + 510 TOTAL OFF 19b 3 .5 101 b 15 32b
$\frac{5 \text{undries.}}{389}  \begin{array}{c} 23b \\ \hline 389 \end{array}  \begin{array}{c} Cash in \\ \hline 389 \end{array}  \begin{array}{c} Gold \ Coin \\ Silver \ Coin \end{array} + \begin{array}{c} 2 \\ 8 \\ \hline 8 \\ \end{array}  \begin{array}{c} 55b \\ 485 \\ 488 \\ 48b \end{array}  \begin{array}{c} 590 \\ 480 \\ 480 \\ \end{array}  \begin{array}{c} 592 \\ 482 \\ 482 \end{array}  \begin{array}{c} 592 \\ 482 \\ 482 \end{array}$	$\begin{array}{c} -470 \text{ TOTAL ADVANCES}(+ \text{ or } -) - 107 + 2 + 2 + 101 + 118 + 39 + 155 \\ + 36 \\ - 3 \text{ Discounts & Advances.} - 109 - 4 - 11 + 309 + 420 + 264 + 869 \end{array}$
Reserve Total.       +       252       1328513348       12837       13043       12949       12848         Reserve—London.       +       267       12229       12201       1207512051       11892       11919	-437 -437 -310 LONDON. Receipts 7213 9178 6413 8018 8407 8177 47 406 Payments 7181 9364 6437 8197 8380 8240 47 779
TOTAL ASSETS. + 453 485774852048019481384829448650	+ $73$ + $32$ - $18b$ - $24$ - $15q$ + $27$ - $b3$ - $373$ - $701$ Sovereigns-LONDON. 14 435 14.46b 14.44b 14.442 14.372 14 413 _ 11
Total Bullion.       -       122 24 552 24 577 24 172 24 148 23 927 23 851         LONDON SILVER-Available       +       7       266       268       266       263       264       267         Reserve & Ct. of Deposits and Post Bills       +       '2       43.3       43.6       42.7       43.2       42.7       43.2       42.7       43.2	- 105 - 105 - 100

BALANCES.

MINIMUM RATE OF DISCOUNT 3 - 4 BALANCES.	OPERATIONS.
August 1881 Variation from previous Wednesday, Thursday, Friday, Saturday, Monday, Tuesday Wednesday. 24 25 26 27 29 30	August1881Thursday, 25Friday, 26Saturday, 27Monday, 29Tuesday, 30Wednesday, 31WEEK'S 
Jssue Department. Gold Bullion _ 771 b 782 b 783 b 783 b 783 b 733 b 734 "Coin Silver	Jssue Department. - 48 BOUGHT I - 60 GOLD SOLD COINED I - 48 SOLD COINED I - 48 SOLD COINED I - 48 SOLD - 51 Journal I - 51 Journal
BULLION TOTAL. $ 87b$ $22b3522bib22bib2248b225532250q2252q$ NOTES TOTAL. $ 87b$ $22b3522bib23522b3522b3532250q2252q$ Vizwith Public $4402b57q2b57q2b5352b8002bbab2555b2b71q$	$\frac{108}{200} \begin{pmatrix} COIN(+OP-) & 20 \\ \hline 20 \\ \hline 377 Australia bl \\ \hline 377 Aust$
Vizwith Public       440 2b 577 2b b35 2b 800 2b bqb 2b 58b 2b 719.         "Bank       43b 11 808 11 731 11 43b 11 b07 11 b73 11 558	$\frac{142}{-250 \text{ TOTAL BULLION}(+ \text{ or } -)} = 19 - 130 + 67 - 44 + 18 - 5 - 113$
Banking Department.       +       40       258       253       248       246       242       239         PUBLIC.       Audit Roll       +       40       258       253       248       246       242       239         PUBLIC.       Exchequer       +       733       2003       2049       2095       2263       2334       2310         PUBLIC.       Other Public Deposits       -       81       1045       1056       1171       781       785       814	Banking Department.         - 19       LONDON Received       304 7322 8842 7252 7561 18379       57 660         + 307       DEPOSITS. Withdrawn       8 290 7292 9004 7238 7568 17683       57 075
+ 811 5306 Council of India + 54 668 905 1063 837 806 912 Chancery + 65 1332 1304 1316 1306 1286 1336 PRIVATE. Bankers _ 268 10624 10375 9867 10520 10205 10044	$\begin{array}{c} +244 \\ + 4 \\ -580 \end{array} \begin{array}{c} Discounts. 0 \\ N \end{array} \begin{cases} L \\ -580 \end{cases} \begin{array}{c} -580 \\ -580 \end{array} \begin{array}{c} Discounts. 0 \\ -580 \end{array} \begin{pmatrix} L \\ -580 \\ -580 \\ -580 \end{array} \begin{array}{c} -162 \\ -580 \\ $
-415 25 461 Other Private Deposits - 147 14 837 14771 14 667 14 584 14962 14 809	$\frac{-28}{\text{Total ON}} = \frac{16}{14} = \frac{16}{$
DEPOSITS TOTAL.+3 q b 30 q b q 30 q 1 3 3042 q 30 5 3 q 30 b 20 30 4 b 4POST BILLS.+1 q 253 25 25 25 25 25 25 25 25 25 25 25 25 25	$\begin{array}{c ccccccccccccccccccccccccccccccccccc$
TOTAL LIABILITIES. + 401 48978 48921 48 635 48 745 48 828 48 672	TOTAL OFF       14       20       3q       14       3q       23       14q         TOTAL DISCOUNTS (+ or -)       =       +       4q       5       +       33       b       +       58       +       12q
Government Securities $13 120 130 130 1$	- 4 23 Advances. $O_N \begin{cases} L \begin{cases} B \\ S \end{cases} = \begin{array}{c} - \\ 2 \\ 3 \end{array} = \begin{array}{c} - \\ 3 \\ 2 \end{array} = \begin{array}{c} - \\ 1 \\ 3 \end{array} = \begin{array}{c} - \\ 3 \\ 2 \end{array} = \begin{array}{c} 3 \\ 2 \\ 1 \end{array} = \begin{array}{c} 3 \\ 0 \\ 0 \\ 1 \end{array} = \begin{array}{c} 3 \\ 0 \\ 0 \\ 2 \\ 2 \end{array} = \begin{array}{c} 3 \\ 0 \\ 0 \\ 2 \\ 0 \\ 2 \\ 0 \end{array}$
+714 $2420$ Discounts, Country + 5 897 898 941 942 951 945 3147 Advances, London + 150 2748 2748 2736 2733 2735 2734	$\begin{array}{c ccccccccccccccccccccccccccccccccccc$
+ 153	$ \begin{array}{c ccccccccccccccccccccccccccccccccccc$
Rev. Advs. 60 SECURITIES TOTAL. + 761 36053 36043 36125 36104 36 11936 117 Int. Antd. 10 (Notes - 436 11 808 11 731 11 436 11 607 11 673 11 558	$\frac{+ b_4}{-250 \text{ TOTAL ADVANCES}(+ \text{ or } -)} = \frac{1}{-1} + \frac{49}{49} + \frac{5}{49} + \frac{4}{49} + \frac{4}{49} + \frac{10}{49} + \frac{10}{4$
$Sundries. \frac{223}{293} Cash in \begin{cases} Gold Coin + 76 & 52 & 655 & 600 & 566 & 569 & 533 \\ Silver Coin = 485 & 482 & 474 & 468 & 467 & 464 \end{cases}$	$\begin{array}{c ccccccccccccccccccccccccccccccccccc$
Reserve Total.       3 60 12 9 25 12 8 7 8 12 510 12 641 12 7 09 12 555         Reserve-London.       3 7 3 11 8 5 6 11 8 4 8 11 8 4 2 11 7 3 2 11 7 0 3 11 6 90	-370 -166 LONDON. Receipts 8395 7402 8956 7290 7644 18519 58206 Payments 8403 7408 9066 7319 7657 18595 58448
TOTAL ASSETS. + 401 4897848921 48 635 48745 48828 48672	-306 $-8 - 6 - 110 - 29 - 13 - 76 - 242$
Total Bullion.       -       800 23 752 23 763 23560 23587 23545 23524         LONDON SILVER-Available       +       2       268 264 254 259 254       252 252         Reserve p Ct. of Deposits and Post Bills       -       117 41.6 41.5 40.7 41       40.9	-228 Sovereigns-LONDON. 14 425 14 285 14 340 14 331 14 342 14 288 _ 125 - 16 CLEARING HOUSE. 14 911 14 425 15 799 14 405 14 737 63. 360 137 637
Reserve $p$ Ct. of Deposits and Post Bills _ 1.7 41.6 41.6 41.6 40.7 41 41.1 40.8	

### BALANCES.

0					76.1	<i>m</i> 1	0		( 111	Friday,	Saturday,	Monday,	Tuesday,	Wednesday,	WEEK'S
August & September 1881	Variation from previous Wednesd	ay, Thursday,	Friday,	Saturday,	Monday,	Tuesday	Septem	ber 1881	Thursday,	Friday,					Total.
0.	Wednesday. 31	1	2	3	.5	в	1 '		( 1	L	3	.5	6	1	
Issue Department.							Issue Di		4			-	34	-	45
Gold Bullion		1 6 775					- bo	BOUGHT	t	103		2	-1		105
", Coin	- 102157	51 15 71	1 15 509	15 493	515490	15 487	- 264 GOLD	Sold		for America		-			
Silver								COINED							
Bullion Total.	_ 113 22 5	22 22 480	9 22 182	+ 22 169	22100	+22198	_ 324	COIN(+ or -)	- 40	- 202	_ 16	- 3	3	- 24	- Imports 65
Notes Total,										Jo America 130 " Liebon 50			F. Australia 65		Exporto 180
		72 38 23.											Dota	l decrease	of lov? 255
Viz.—with Public	+ 111 26 6	88 26 90.	726 931	026 834	26 700	526 730	+ 42								
" Bank	_ 224 11 5	84 11 33.	2 10 999	811 085	11 200	11 218	_ 366 TOTAL В	ULLION $(+ \text{ or } -)$	_ 33	_ 305	_ 15	- 5	+ 34	- 24	- 348
Banking Department.							Banking	Department.							
( Audit Roll		33 229					- 21 ) LON	DON Received	11 531	9049	7891	b 830	7340	11954	54 595
Exchequer	+ 180 21			3 2072	Cal		_ 50 DEPO	SITS. Withdrawn		9405		7 097		11 998	55 197
PUBLIC. Other Public Deposits		03 993		, ,	1		+ 101 - 111								
- 155 5 151 Council of India		38 1 1 50					- 62		+ 41	- 35b	_ 106	- 204	+ 124.	- 44.	- 602
Chancery PRIVATE. (Bankers		681104					- 139 - 417 Disco	ounts. ON $\begin{cases} L \\ \end{bmatrix}$	24	33	7	20	32	16	132
+ 781 26 242 Other Private Deposits		741487					555 - 59		7	18	45	9	33	25	137
								TOTAL ON	31	51	52	29	65	41	269
DEPOSITS TOTAL.		933119					- 707	Ĺ	8	14	42	2.5	16	18	123
Post Bills.		44 25	25	25	25	25		OFF C	10	10	51	27	2.2	14	134
CAPITAL & REST.	+ 309 18 2	071820	7 10 20	11820	10 20	110 20		Total Off							
TOTAL LIABILITIES.	+ 926499	044970	849370	949403	549 199	949203	- 701	TOTAL OFF	18	24	93	52	38	32	257
Government Securities	= 15	44 154	4 154	4 1541	+ 1 544	+ 1544	TOTAL D	(+ or -)	+ 13	+ 27	- 41	- 23	+ 27.	+ 9.	+ 12
Deficiency Advances	= 10 1	20 10 12	0 10 1 -	013120	01012			$\left(L\right)^{\mathbf{B}}$	-	-	-	-	-	-	-
+ 120 2549 Discounts, London	+ 78 16	01 161	7 1631	6 1601	1 1 59	6 1612	+ 11 Adva		39	23	22	95	- 8	20	199
+ 129 LS49 Discounts, Country	+ 51 9	48 94	5 95:	3 94-	1 920	940	- 8/2552	(C	22				0		81
London	+ 691 31	39 345				6 3075	-364 -319	TOTAL ON	61	54	25	105	8	27	280
+ 700 6462 [Country	T 5 1 L	14 49 70 66					+ 46 3595	$O_{\rm FF} \left\{ L \right\}_{\rm S}^{\rm B}$	1	15	3	-	1	-	26
		29 15 52					-	OFF (s	13	21	-	403	80	6	523
Other Securities		-			1		-304						1		29
Rev. Advs SECURITIES TOTAL.	+ 1 27237 3							TOTAL OFF	24	36	4	417	90		578
Int. Antd. 450 (Notes	- 224 11 5	84 11 33				0		DVANCES $(+ \text{ or } -)$	+ 37	+ . 18	+ 21	_ 312	- 82.	+ 20.	- 298
Sundries. 218 Cash in Gold Coin		37 54					- 19 Disco	ounts & Advances.	50	. 45	20	33.5	55	, 20	286
byo Silver Coin		58 45			1										_ 200
RESERVE TOTAL.		79 12 33					-394	<b>NDON.</b> $\begin{cases} Receipts \\ \end{cases}$	11 637	9219	7997	7291	7513	12116	55.773
Reserve-London.	_ 242 11	14 11 64	6 11 32	311 220	9 11 22	711425	- 189	Payments	11 605	9542	8091	7 293	7315	12 072	55.918
	. 926 490	044970	849370	949403	5 49 19	949203	- 701		+ 32	_ 323	- 94	- 2	+ 198	+ 44	- 145
TOTAL ASSETS.								EIGNS-LONDON.							
Total Bullion.		17 23 49		and the second se			55								- 2.4.2
LONDON SILVER-Available		44 22.						RING HOUSE.	22 989	17 103	17 336	16 066	14 344	15092	102 930
Reserve & Ct. of Deposits and Post Bill	- 1.9 3	9.7 39.	2 38.	4 38-3	5 39.	2 39.3	- '4								
			EL Star		-						120				

-1

### OPERATIONS.

a provide a second s

MINIMUM RATE OF DISCOUNT BALANCES.	OPERATIONS.
September 1881 Variation from previous Wednesday, Thursday, Friday, Saturday, Monday, Tuesday	September 1881 Thursday, Friday, Saturday, Monday, Tuesday, Wednesday, WEEK'S TOTAL.
Issue Department. Gold Bullion _ bo b 711 b b b 7 b b 74 b b 94 b b 97 b b 96 b 711 b b b 74 b b 94 b b 97 b b 96 b 711 b b b 74 b b 97 b b 9	Jasue Department. $7$ $20$ $3$ $1$ $ 31$ $-15$ BOUGHT $7$ $20$ $3$ $1$ $ 31$ $-45$ GOLDSOLD $1+14$ $2$ $ 46$
BULLION TOTAL.       348       32114       32113       32201       320	$-58 \qquad (COIN(+Or -)) = 7 + 43 + 8 - 133 + 46 - 10 - Inports 78  \overline{78} Jo Liebon 50 \overline{78} Jo Constantingle 50 \overline{78}$
Vizwith Public _ 170 26518 26397 26528 26343 26 224 26 304 ,, Bank _ 17811 406 11 476 11 395 11 608 11 597 11 562	-214 + 156 TOTAL BULLION (+ or -) - 51 + 50 + .28 - 130 + 45 - 10 - 68
Banking Department. $-28$ $205$ $199$ $194$ $194$ $192$ $188$ PUBLIC.       Audit Roll $-37$ $214b$ $21b7$ $2251$ $2253$ $2182$ $21b4$ PUBLIC.       Other Public Deposits $+202$ $1005$ $990$ $948$ $1039$ $1109$ $1233$ $-117$ $5034$ Council of India $82$ $612$ $688$ $643$ $646$ $643$ $645$ $631$	Banking Department. $17$ LONDON Received $1422$ $5257$ $5267$ $5287$ $5448$ $5499$ $39$ $180$ + 18       DEPOSITS.       Withdrawn $1496$ $5370$ $5325$ $5340$ $5268$ $5340$ $5268$ $5340$
Chancery $-172$ 1066       1036       958       943       939       889         PRIVATE.       Bankers $+194$ 11362       1192       1168       1042       1093       11017 $-461$ $25781$ Other Private Deposits $-553$ 14419       14530       14425       14550       1460       14428	$ \begin{array}{c} -177 \\ -345 \\ + 9 \\ -336 \end{array} \begin{array}{c} \text{Discounts.} & \text{ON} \\ C \\ + 9 \\ \end{array} \begin{array}{c} L \\ C \\ -33 \\ \end{array} \begin{array}{c} 1 \\ 20 \\ -33 \\ \end{array} \begin{array}{c} 27 \\ -33 \\ -33 \\ \end{array} \begin{array}{c} 3 \\ -33 \\ -33 \\ \end{array} \begin{array}{c} 5 \\ -33 \\ -33 \\ -33 \\ \end{array} \begin{array}{c} 5 \\ -33 \\ -33 \\ -5 \\ -5 \\ -5 \\ -5 \\ -5 $
DEPOSITS TOTAL. $ 57830815307723058930bb730b5b30550$ POST BILLS. $+$ $27$ $271$ $25$ $25$ $25$ $25$ CAPITAL & REST. $+$ $2182b9182b9182b9182b9182b9182b9182b9182b$	$\begin{array}{c ccccccccccccccccccccccccccccccccccc$
TOTAL LIABILITIES.       549       49 355       49 291       49 108       49 186       49 175       49 069       9         Dreasury Bills Government Securities       106       1438       143	$\begin{array}{c c c c c c c c c c c c c c c c c c c $
$\begin{array}{c ccccccccccccccccccccccccccccccccccc$	$= \frac{18}{43} \frac{\text{Advances.}}{2500} = 0 \times \begin{cases} L_{8}^{B} & 5 & 1 & 1 & - & - & - & - & - & - & - & -$
$-298 \qquad \frac{3 b 15}{b 17 b} Advances, \begin{cases} London \\ Country \\ \hline \\ $	$ \begin{array}{c c c c c c c c c c c c c c c c c c c $
Rev. Advs.       3       SECURITIES TOTAL.       392 30 933 30 820 30 703 30 050 30 002 30 50 7         Int. Antd.       448       108       118       400 11 470 11 395 11 008 11 597 11 502	$\begin{array}{c c c c c c c c c c c c c c c c c c c $
Sundries $219$ Cash in       Gold Coin       +       33       570       542       50b       482       534       503         byo       *       Silver Coin       12       44b       447       444       440       442       437	$\frac{-67}{9}$ Discounts & Advances. $\frac{-104}{9} = \frac{103}{103} = \frac{44}{57} + \frac{57}{34} = \frac{343}{543}$
Reserve Total.       -       157       12       42212       46512       34512       53012       573       12       502         Reserve-London.       -       145       11       469       11       477       11       488       11       524       11       507       11       734	+ 80 + 265 LONDON. Receipts 7568 6448 6430 6367 6643 6538 39994 Payments 7560 6437 6394 6384 6416 6689 3980
TOTAL ASSETS. $549493554929149108491864917549069$ Total Bullion. $327231902311223123231232304723056$	$\frac{-286}{-134 \text{ Sovereigns}-LONDON.} \frac{+8+11+36-17+227-151+}{140431404813.94713.9791913.988} 58$
Total Bullion.       -       327 23 198 23 112 26 120 23 123 23 04 120 000         LONDON SILVER-Available       -       36       208       207 205       204 203         Reserve p Ct. of Deposits and Post Bills       +       '2       39.9       40.1       40'       40.5       40.6       40.5	$ \begin{array}{c ccccccccccccccccccccccccccccccccccc$

BALANCES.

P		
all Hunder 1881 fr	Variation m previousWednesday, 14Thursday, Friday, 16Saturday, 17Monday, TuesdayVednesday.141516171920	September 1881 Thursday, Friday, Saturday, Monday, Tuesday, Wednesday, Week's TOTAL.
Jssue Department. Gold Bullion " Coin Silver	15 b bqb b 746 b 768 b 768 b 768 b 769 53 15 410 15 333 15 364 15 356 15 451 15 433	Jessue Department. + 75 + 23 GOLD SOLD COINED SOLD
BULLION TOTAL. NOTES TOTAL. Vizwith Public	b8 22 106 22 019 22 132 22 124 22 219 22 202 37 856 37 829 37 882 37 874 37 969 37 952 293 26 225 26 195 26 425 26 175 26 120 26 200	+ $qb$ COIN (+ or -) - $17$ + $31$ - $8$ + $95$ - $18$ - $34$ - Importo 135 $\frac{37}{100}$ Australia 101 $\frac{37}{100}$ Australia 344 $\frac{3}{100}$ $\frac{3}{100}$ $3$
	225 11 631 11 634 11 45 11 699 11 849 11 752	- 25 + 121TOTAL BULLION (+ or -) - 27 + 53 - 8 + 95 - 17 + 156 + 252
Banking Department. PUBLIC. - 38 4996 Audit Roll Exchequer Other Public Deposits Council of India Chancery	20 185 181 175 168 165 159 84 2230 2236 2261 2629 2814 2416 68 1073 941 1110 997 847 1504 9 621 877 666 655 649 656 179 887 843 797 769 733 708	Banking Department.       Image: Second secon
PRIVATE.   Bankers -122 25 59 Other Private Deposits	q5 11 267 10521 10 643 10 668 10 613 10 822 27 14 392 14943 14 690 14 674 14 809 14 541	$ \begin{array}{c ccccccccccccccccccccccccccccccccccc$
DEPOSITS TOTAL. Post Bills. Capital & Rest.	160 30 655 30 542 30 342 30 56 0 30 6 30 30 60 6 6 265 25 25 25 25 25 25 25 25 25 5 18 274 18 274 18 274 18 274 18 274 18 274 18 274	$ \begin{array}{c ccccccccccccccccccccccccccccccccccc$
TOTAL LIABILITIES. Government Securities	101 49 194 49 066 48 866 49 084 49 154 49 130 1438 1438 1438 1438 1438 1438 1438 13 120 13 120 13 120 13 120 13 120 13 120	$= \frac{1}{10} + \frac{1}{10$
Deficiency Advances	13 1597 1597 1603 1572 1576 1566 50 901 920 928 922 911 873 282 2807 2658 2680 2631 2670 2611	$ \begin{array}{ c c c c c c c c c c c c c c c c c c c$
- 280 <u>3335</u> Advances, London Country <u>5833</u> Unproductive Securities Other Securities	2 528 531 502 502 503 519 36 706 661 708 749 694 840 1 15528 15528 15528 15528 15502 15502	$ \begin{array}{c ccccccccccccccccccccccccccccccccccc$
Rev. Advs. 45 SECURITIES TOTAL	308366253645336457364623641436469	- 156 TOTAL OFF 734 166 8 24 128 31 1091
Int. Antd. 440 Sundries. 221 <u>Job</u> Cash in {Notes Gold Coin Silver Coin	225 11 b31 11 b34 11 457 11 bqq 11 849 11 752 24 54b 588 5bb 539 505 523 54 392 391 386 384 386 386	$\begin{array}{c ccccccccccccccccccccccccccccccccccc$
RESERVE TOTAL. Reserve—London.	147 12569 1261312409 12622 12740 12661 114 11583 11628 11826 11916 11962 11833	+ 92 + 250 LONDON. Receipts 15 988 9075 8376 7271, 7874 5997 54581 Payments 15943 8877 8486 7225 7803 5706 54040
TOTAL ASSETS	101 49 194 49 066 48866 49084 49154 49130	$-b_{4} + 45 + 198 - 110 + 4b + 71 + 291 + 541$
Total Bullion. London Silver—Available Reserve & Ct. of Deposits and Post Bills		+ b7 Sovereigns-LONDON. 13 949 13 972 13 961 13 992 14.002 14.014 + 26 = CLEARING HOUSE. 46 734 18 260 17 184 15 725 14 770 12 604 125 277 + 4

### BALANCES.

1		Λ				1	TTT I I	XX7 1.
September 1881 Variation from previous Wednesday, Thursday, Friday, S. Wednesday. 21 22 23	Saturday, Monday, Tuesday 24 26 29	September 1881	Thursday,	Friday, Sature 23 2		Tuesday,	Wednesday, 28	WEEK'S Total.
Jssue Department. Gold Bullion + 263 6959 6995 6995 "Coin 11 15 399 15 365 15 301 1. Silver	6 qq5 6 qq6 7013 5 282 15 231 15 201	Jssue Department. + 54 - 198 Gold Coined	36		1	17		54
BULLION TOTAL.       +       252       22358       223b0       2229b2         NOTES TOTAL.       +       252       22358       223b0       2229b2         Vizwith Public       -       1702b05525929292b1932	80213797737964	- 144 + 209	3.4 Do River Glate 50 Jo d	b 2+ _	19_ 51	30 5 50 Dota	_ 19 5 50 deirease	A
$\begin{array}{c} - & - & - & - & - & - & - & - & - & - $		- 353TOTAL BULLION (+ or -)	+ 2-	b4	19 - 50	13	- 19	_ 163
Banking Department. $-30$ $155$ $150$ $147$ PUBLIC.       Audit Roll $-38b$ $2b1b$ $2b42$ $2b67$ PUBLIC.       Exchequer $+38b$ $2b1b$ $2b42$ $2b67$ $+307$ $5403$ Other Public Deposits $+229$ $1302$ $13b4$ $1327$ $+407$ $5403$ $Council of India$ $+9$ $630$ $816$ $800$ $Chancery$ $-187$ $700$ $678$ $643$	146 144 141 2773 2887 2491 1158 1094 1322 695 675 904 620 602 569	Banking Department. 124 125 + 20 + 214 + 214 + 214 + 214 - 131	6218 1	0 079 7 10 6 246 7 2 . 167 - 1	10 6 212	8 204 + 84		41 284 41 837 553 3b
PRIVATE. Bankers _ 68 11 19910 885 10 690 1 25 486 Other Private Deposits _ 105 14 287 14 342 14 200 1		$ \begin{array}{c} -378 \\ -400 \end{array} \begin{array}{c} \text{Discounts.} \\ -778 \\ -778 \end{array} \begin{array}{c} 0_{N} \\ 0 \\ c \end{array}$	31		22 b	1	3	100
DEPOSITS TOTAL.       +       234       3088930877304743         POST BILLS.       +       1       266       25       25         CAPITAL & REST.       +       25       182991829918299182991       182991	25 25 25	$   \begin{array}{c} & \text{TOTAL} & \text{ON} \\ & & & & \\ & & & \\ & & & \\ & & & \\ & & & \\ & & & \\ & & & \\ & & & \\ & & & & \\ & & & \\ & & & & \\ & & & & \\ & & & & \\ & & & \\ & & & & \\ & & & & \\ & & & & \\ & & & & \\ & & & & \\ & &$	37 15 10 25	7 2 20 J	4     18       8     8       55     15       3     23		9 16 8 24	136 91 146 237
TOTAL LIABILITIES.       +       2604945449426490234         Incasury Ritts       -       14381438         Government Securities       -       14381438         1312013120130751	1438 1438 1438	45 Thames Inthe Bonds			9 - 5			
$\begin{array}{c ccccccccccccccccccccccccccccccccccc$		$ \begin{array}{c} - 4.5 \\ - 4.5 \\ - 4.1 \end{array} \begin{array}{c} \text{Advances.} \\ - 8b \\ - 34b \end{array} \begin{array}{c} O_N \\ C \\ C \\ C \end{array} $	- 30 17 47	/+ '2 - 6	- - - - - - - - - - - - - - - - - - -	- 38 10 48	10 26 36	4 94 55 153
$\begin{array}{c ccccccccccccccccccccccccccccccccccc$	524 521 529 694 682 674 1550215501 15501	$\frac{+}{-} \frac{10}{54} \frac{30}{20} \frac{30}{1}$ $\frac{+}{-} \frac{154}{154} \frac{8}{8} \frac{1}{0} \frac{1}{1} \frac{1}{0} \frac{1}{1} \frac$	- 128 12		- b 1 1 - 3	- 20 2	8 - 24	14 150 43
Rev. Advs. 178 SECURITIES TOTAL 176 36 449 36 31 5 36 2693		-344 TOTAL OFF	140	2	1 10	22	32	207
$\begin{array}{c ccccccccccccccccccccccccccccccccccc$	493 5.42 509 373 373 372	$\begin{array}{c} -3 \overline{S} \operatorname{3} \operatorname{TOTAL} \operatorname{ADVANCES}(+ \operatorname{or} -) \\ - & b_1 \\ - & 1_2 \end{array}$ Discounts & Advances.	- 81 +	8_1			11	- 54
Reserve Total.       +       43b       1300513111       127541         Reserve-London.       +       541       1212412233       12140	2 040 11 994 12 081	-42b -43 LONDON. Receipts Payments	b 384 1 b 275 1	0205 7 11 0298 72	68 b 226	839b 8309	7520 7827	41 893 42 243
TOTAL ASSETS. + 260 4945449426490234			1	93 <u>1</u>				
Total Bullion.       +       2662331023290231975         LONDON SILVER-Available       -       1       204       200       201         Reserve & Ct. of Deposits and Post Bills       +       1.1       41.7       42.1       41.5	23 1 43 23 1 42 23 0 93 201 183 185 41.8 41.8 41.4	- 217 Sovereigns-LONDON. - 19 CLEARING HOUSE. - 3		3 913 13. 8 3 895 15 C				- 378 87702

### BALANCES.

Λ	0						1		1 0		16					III. Jacobar	WEEK'S
September & Oct: 1881	Variation	f Wednesday,	Thursday,	Friday,	Saturday,	Monday,	· Tuesday	1	lound	7ct: 1881	f Thursday,	Friday,	Saturday,	Monday,	Tuesday,	Wednesday,	TOTAL.
ognamed . Och 1001	from previous Wednesday.	1 28	29	30	۱	3	4		- ogu e	1001	1 29	30	١	3	4	5	
Arena Dannetmant					-				Issue Dep	urtment							
Issue Department.	E.			hage	6001	bagy	h			(BOUGHT	1	18	8	1		1	29
Gold Bullion			7014		-			U	- 26	Sold		50	4			101	155
" Coin	- 217	15 182	15128	14 596	14 482	14 305	14 305		- 8-17 GOLD	COINED							
Silver																	
Bullion Total.	163	22 195	22142	21 578	21468	21 352	21292		-903	COIN(+ or -)	- 54	_ 532	- 114	- 117	7.5 4600	296	- Inporto 73 Exporto 404
NOTES TOTAL.		1 1						1	-900		-	Jo Brazil 10		20 - 10	20 6g ypt 200	NO AUTSHAMAR 00	Exporto 404
		51940	37892	37 328	39218	37102	37 042	1			20 - 44	" Ireland 230 " Scotland 50			20	tal di creas	e of Durs 1245
Vizwith Public	+ 255	26 310	26601	27 089	27 001	27137	27 309		+999			" scorrana 50					
" Bank			11 291						-19 02TOTAL BUI	LION(+ or -)	_ 53	564	_ 110	_ 116	_ 60	- 396.	- 1299
	- 410	11 000	11 291	10 2.59	10 21	9 900	9 100	-									
Banking Department.	22	133	131	128	126	124	+ 122		Banking L								
Audit Roll	290						1470		LONDO	$\sum_{n=1}^{\infty} Received$	18 211	11 024	11337	10 034	13.008	20 418	85.252
PUBLIC. Exchequer Other Public Deposits							2885		+1676 + 610	TS. Withdrawn	17 700	12 437	11-186	10 694	13072	16 166	81.855
- 327 - 5076 Council of India	1 26					1 034			_ 19b		511	- 813	- 449	_ 40	64	+ 4 252.	+ 3.397
- 32 Chancery	- 174	-			-				- 12	( -	1						
PRIVATE. (Bankers	1		10 608	9959					Discou		28		٦	31	89	268	432
- 524 24 962 Other Private Deposits	· _ 204		314 531						+ 542 -1.600	a ( <i>c</i>	24	33	29	15	27	85	213
									1	'otal On	52	42	36	46	116	353	645
DEPOSITS TOTAL.	- 851		30416	29438	529274	29226	29039		-999	( I	13	16	25	9	53	10	126
Post Bills.	+ 3			25	25		25			OFF J C	9						
CAPITAL & REST.	=	18299	18 299	18290	18 299	18 299	18 299	ŀ		( C	D	15	28	19	31	16	115
TOTAL LIABILITIES	848	48 bot	48965	47 987	47823	547 7 7 5	47 588		-1018 1	COTAL OFF	21	31	53	26	84	26	241
Ineasured Bills	_	1438	1438	1439	3 1438	1439	1438		TOTAL DIS	COUNTS $(+ \text{ or } -)$	+ 31	+ 11	- 17	+ 20	+ 32	+ 327-	- 404
Government Securitie	- 45	13075	13075	13 075	513075	13 078	513075		-	() (P	224			-	. 56	555	838
Deficiency Advances	-								+ 48 Advan	ces. $O_N \begin{cases} L \\ s \end{cases}$	993	67	21	159		422	2.413
- 101 2331 Discounts, London	_ 55		1530		The second				+ 201+ 1		112	g	15	7	1	19	53
(country	_ 41		1				845		+1172	408	1465	5 h	36	166	808	o o h	2.2.04
- 54 5075 Advances, London									+1.172 + 118	BUNE ON	1222	76	50		000	996	3.304.
5406	T								- 78 Inthant	$L^{B}$	14	65	-	15	555	-	29
Unproductive Securiti Other Securities			15501						- 78 with and - 27 Sole opin	an doan ref	464	16	3	11	532	168	1.2 4 1 2 2
		1	36 85 2									81		5.5			
Rev. Advs. 27 SECURITIES TOTAL.	_ 05	00099	30 00 2	- 00 041	00000	00100	0 1200			Cotal Off	478		4	2.7	532	170	1.292
Int. Antd 428 (Notes	- 419	3 11 635	11 291	10 230	10217	996.5	9733		-1902TOTAL AD	VANCES(+ or -)	+ 744	- 5	+ 32	+ 139	+ 276	+ 826.	+ 2.012
Sundries 222 Cash in Gold Coin	- 7:	3 493	5 447						- 258								
<u>byy</u> Silver Coin	n	5 370	375	361	0 350	1 361	363		_ ib Discou	nts & Advances.	+ 775	+ 0	+ 10	+ 104	+ 208	+1.153.	- 2.416
Deserve	40	12 500	12113	11 130	11 014	10 823	510 333		-21-76	∫Receipts	18 383	11 817	11507	10 816	13885	20,615	87.023
RESERVE TOTAL.			11 5 5 2					1	-1.957 LON	DON S	18 605	12 567	11912	11 041	14240	20902	89.267
Reserve—London.	1000						and the second of			care guine a							
TOTAL ASSETS.	_ 849	48 bot	048965	4798-	147 823	347 773	547588	_	-1018		- 222	- 750	- 40.5	- 225	- 355	- 287.	- 2.244
	51	123 obc	22964	22 479	27 7 60	522217	21892			GNS-LONDON.	13 549	13 176	13 045	12 982	12685	12.584	- 1.052
Total Bullion.			1 1	182		and the second second	-	1			1						
LONDON SILVER-Availab	1				1 1 1 1 1 1				CLEARI	NG HOUSE.	54 310	21029	21 231	1857	22 266	22 183	158 882
Reserve & Ct. of Deposits and Post Bil	lls5	AL.	- 39.5	37.3	5 13-1-3	\$ 36	35.2		- p.				E market :				
			Antima	1	1 and 1	1. Kin				allownall		1. A		Section and			San and a strend

MINIMUM	RATE	OF	DISCOUNT	4	 5

BALANCES.

1			5%													X17 1
October 1881	Variation from previous Wednesday.	Wednesday, 5	Thursday,	Friday,	Saturday, V	Monday,	Tuesday	Octor	ber_1881	Thursday,	Friday,	Saturday, V	Monday,	Tuesday,	Wednesday,	Wеек's Тотаl.
Issue Department.				1				Issue Dept	artment							
Gold Bullion	156	6887	haga	hant	6050	haar	- h a n n		(BOUGHT	-	35	2	١	2-	172	212
								+ 40	SOLD	-						
,, Coin	- 1. 173	14 009	13 997	13393	10 0 10	13431	13 290	- 713 GOLD	COINED							
Silver																
BULLION TOTAL.	- 1.299	20896	20884	20 517	20 497	20357	20 2 2 3	- 673	COIN(+ or -)	7-4 + 1:75	- 402	272 Platers	- 141	136	20 Egypt 19 17	-Importo 747
NOTES TOTAL.							· · · · · · · · · · · · · · · · · · ·			F. Australia 75 70 _ 50	To River Plate 10	" Egipt 20	JoEgypt 80	Jo _ 50	Jo _ 100	
		-30 040	30 0 0 4	30 207	30 241	30107	35973									ease of Sor! 839
Viz.—with Public	+ 813	27 123	27 243	27317	27 023	27 094	- 27 1 40	+ 17					-		,	
" Bank	2112	9 523	9 3 9 1	8 9.50	9 2 2 4	9013	8833	- 690 TOTAL BUL	LION(+ or -)	_ 12	- 367	- 20	_ 140.	_ 134	+ 138	535
Prubing Danutment	Thort issued		the second se			and the second s										
Banking Department.	to tudit Roll							Banking D			25	12				11 1.53
Exchequer		1462					1041	AUXIDO		14 049						64 477
PUBLIC. Other Public Deposits	+ 1.584						2410	_ 383 - 357	TS. Withdrawn	13 766	10 952	13 571	10 139	9 624	9400	67458
+3942 9.018 Council of India	_ 249							+ 158							_ 666_	2 981
Chancery	+ 335	861			191	792	4 732	129	( T		0	2		0	26	60
PRIVATE. ( Bankers	1.4 5	9423	11 637	12240	012100	11 4 80	11 354	+1931 Discour	nts. ON $\begin{bmatrix} L \\ C \end{bmatrix}$	11	32	12	4	23	24	124
- 24 868 Other Private Deposits	+ 1365	15448	515580	14949	14 865	14822	214233	-1212/ 7	q to		U L					
74						- 1			otal On	33	40	15	15	31	50	184
DEPOSITS TOTAL. Post Bills	+ 3848			33102			31081	-2805	$\int L$	13	22	29	7	21	43	135
CAPITAL & REST.		301		3	3	-	3		OFF C	28	12	33	18	25	4	120
CAPITAL & REST.		17013	517013	5 19013	11013	17013	517 613			-						- F
TOTAL LIABILITIES.	1 3194	51800	51553	51015	50 708	49 542	48994	-2806	OTAL OFF	41	34	bz	25	46	47	255
Treasury Bills		1438	1438	1439	6 1 081	1081	1081	- 357 TOTAL DISC	COUNTS(+ or -)	_ 8	+ 6	- 47	_ 10	_ 15.	+ 3-	- 71
Government Securities							13061	-200	" in reduct of col	8	-	_	1	4	5	18
Deficiency Advances							2900	- 58 Advance	es. $O_N \left\{ L \right\}_s$	91	25	4	2	13	50	185
+ 404 2.735Discounts, London Country	+ 30	8 914		8 929			898	- 16 - 74	lc	4	13	1	4	13	5	40
(7,		4 520			and the second second second			-433 T	OTAL ON	103	38	11	5	30	60	249
, 2012 0.08 Advances, {		562						+ 22 -1411						56		
T.822 Unproductive Securitie	es _ 10	3 598						- 134 anter - and	$O_{FF} \int L \begin{cases} B \\ S \end{cases}$	106	225	103	844	240	29	310
Other Securities	_ 54	1544-	11552	615526	5 15 526	15521	015520	+ 79 Met. Bolie	the Works Stack C	3	5	5	1	5	-	19
Rev. Advs.	+ 5381	41478	341440	41157	40 655	39641	39369	_2109_T	'otal Off	109	237	108	845	301	64	1664
Int. Antd 373 (Notes	2115	9 52:	3 9 3 9 1	8950	09224	901	3 8 8 3 3	- booTotal ADV	ANCES $(+ \text{ or } -)$	_ b.	- 190	- 97	838	- 271.	_ 4	1415
Sundries 225 Cash in Gold Coin								+ 5								
598 Silver Coin		3 376	5 372	2 3 6 8	3 3 6 4	364	+ 364	— 12 Discour	nts & Advances.	_ 14	- 193	- 144	_ 848	_ 286.	_ ! .	- 1486
		10 25 -	10.10/	- 0 8.59	310 0.53	0.001	9625	-697	∫ Receipts	14 431	10 0/1	13 668	10 160	a 622	0.587	68 4 18
RESERVE TOTAL.								LONI							9543	
Reserve—London.							8797	- 733	(Payments	14 002				9100	9040	69107
TOTAL ASSETS.	+ 3194	51 800	51 5 5 3	51013	550 708	\$ 49542	48994	-2806		_ 201	- 138	- 23	_ 213	_ 158	+ 44-	- 689
Total Bullion.	1.374	121 695	521597	21425	521326	21245	521015	-680 Sovereig	ens-LONDON.	12 524	12 392	12343	12 243	12 024	11913	- 671
London Silver—Available		+ 194						- 38 CLEARD	NG HOUSE	16 505	17 115	17 000	17 731	17 634	17 388	103 / 21
			1				30.6	+ .2				1 19	11-	1 0000	1 00	103 474
Reserve p. Ct. of Deposits and Post Bill	- 11.1	001	4	1 - 1	000											· · · ·
and the second s										1		Charles				Contraction in the local distance

### BALANCES.

	1					1				n. 1					*** * *	117 1	
October 1881	Variation from previous	∫ Wednesday,	Thursday,	Friday,	Saturday,	Monday,	Tuesday	ant ant	ober 1881	Thursday,	Friday,	Saturday,	Monday,	Tuesday,	Wednesday,	WEEK'S TOTAL.	
	Wednesday.	1 12	13	14	15	17	18		1001	13	14	15	17	18	19		
Issue Department.							1	Acento	Department.								
		2000			5 5 5 5	4 2 2 3	5 540		(BOUGHT	124	21	30	109	166	9		459
Gold Bullion		7099						+ 450	0								
" Coin	- 747	1 13 2 6 2	-13 2 2 5	5 13 14 1	013077	12 844	12 855	- 407 Ga	DLD								
Silver									COINED								
Bullion Total.	535	20361	20 449	3 20 390	20351	20 2 2 1	20 404	+ 43	COIN(+ or -)	- 37	Todisbon 50	- bg	233	+ "	+ 15	Importo	392
NOTES TOTAL.								1 40			Indisbon 50		Jo Egypt 50	Jo - 50		Exports	
HOLES TOTAL.		136 111	36 198	5 36 140	36101	35977	36 154	1-			Jrinidad 12			5	tal decreas	a chilord	268
Viz.—with Public	_ 218	szb qos	26 911	0 27 09:	326 897	26 750	26 9 61	+ 56						4/6	car morene		
", Bank									L BULLION (+ or -)	. 87	58	30	121	144	+ 24.		67
	Short issue				and the second se		9 193			+ 1	_ 00	9	+	+ . 11	<b>T</b>	T	
Banking Department.	to Audit Rol	13		300					1g Department.								
Audit Roll	- 2741			1 1 1 1 1 1 1 1 1 1					$(ONDON) \int Received$	7995	17019	10 611	9166	9086	7935	61	812
PUBLIC. Exchequer									EPOSITS. Withdrawn	8161	17 491	11 318	9412	9212	8 5 5 4	64	148
hab a il al li	- 93:							- 423 -	120							4	336
-4322 4 bqb Council of India	_ 149				1			+ 12		_ 106	- 472	- 707	- 246-	- 126.	- 619-	L	000
Chancery		8 11 4 51						- 118)	Discounts. ON $\begin{cases} L \\ \end{bmatrix}$	3	16	10	21	8	14		72
PRIVATE. Bankers +1143 26011 Other Private Deposits		5 14 5 60						- 55 by D - 405]	961 [C	22	33	20	3	46	5		129
+1143 20 011 ( Other Private Deposits	-			14				- +00	TOTAL ON	25	49	30	24	54	19		201
DEPOSITS TOTAL.	_ 3170	30 70-	30519	829670	129180	28931	29016	-1691						4-			
Post Bills.	i		and the second se	3	3	3	3		$O_{\rm FF} \left\{ \begin{array}{c} L \\ \end{array} \right\}$	15	19	19	23	35	16		127
CAPITAL & REST.	+ 40	517 653	5 17 653	17 65:	3 17 6 53	5 17 6 53	5 17 653			18	18	46	17	18	30		147
								-1675	TOTAL OFF	33	37	65	40	53	46		274
TOTAL LIABILITIES. Dreasury Billo	and a	,48 044	+4647	47 035	247 133	40884	40909			Q		5+	16		54		
Government Securities	- 357	12 88	012 83	112580	12380	12330	12 339	- 547 Cond	$\frac{\text{Discounts}(+ \text{ or } -)}{\sqrt{2}}$	_ 8.	+ 12	_ 35	_ 16_	+ .	- 27-	-	73
Deficiency Advances	_ 300	2 800	2 2 7 00	2 500	2200	2100	2000	- 800	$L^{\mathbf{B}}$	-	-	-	-	10	-		10
- 71 2664 Discounts, London	- 7.	5 1741	6 1 7 31	+ 173	1 1722	2 1720	1693		dvances. $O_N \begin{cases} \mathcal{L} \\ \mathcal{L} \\ \mathcal{L} \end{cases}$	5	509	92	6	56	10		629
- 71 2664 Discounts, Country		4 918				0		+ 7/21	018		-						97
3672 Advances, {London	_ 144	2 3083	3 307					- 152	TOTAL ON	β	511	110	14	77	18		736
-1415 6336 Country		1 580			1 1				( (B	-	100	10	-	-	-		110
Unproductive Securitie	es _ 128							+ 244 Rev	UFF) (S	12	448	141	7!	1	17		690
Other Securities				the second s			-14 600	- 53 Z VAVEL	na Bolst Delitice (C	8	1	Ь	4	2	10		51
Rev. Advs. 19 SECURITIES TOTAL.	- 275:	38728	5 38 433	5 37 878	837213	536 496	36938	-1787	TOTAL OFF	20	549	157	75	3	27		831
Int. Antd 225 (Notes		1 9 2 0 1						— 13 Тота	LADVANCES (+ or -)	14	39	- 47	_ b1_	+ 74.	0		Q.F.
Sundries. 226 Cash in Gold Coin								+129	( ) ( )						- 9-	-	95
470 Cash in Silver Coin			2 38:						iscounts & Advances.	- 22	_ 26	_ 82	- 77-	+ 75	_ 36		168
								1.1.0		0 2 2 2 2	17	11 1.45	0 570	0 1 0 0	shra	h.	
RESERVE TOTAL.	- 403	3 9910	1 0031	9132	+ 9920	10000	0001	+112	LONDON.	8 4 4	1902	11 1 7	9 - 10	9490	8 650		457
Reserve—London.	- 680	8841	8982	9118	9112	9139	9310	+469	(Payments	8 232	1700	11 478	9023	9 339	0 028	04	966
TOTAL ASSETS.	3 151	648644	+48 47	1 47 63	247 133	46884	46969	-1675		+ 141.	+ 136	6	+ 47-	+ 151.	+ 22.	+	491
IUIAL ASSEIS.										-	-		2				
Total Bullion.	- 62			and the second sec			21242		VEREIGNS-LONDON.	11 420	IT OLL	1 101	11 0 20	1 000	11010		398
LONDON SILVER-Availabi	le _ 10	1 175	177	1 177	164	149	150	- 25 CLI	EARING HOUSE.	15 532	55 530	22 101	19 337	18 130	16 981	147	611
Reserve & Ct. of Deposits and Post Bill	18 + 120	32.	32.5	32.5	33.6	34.5	34.2	+ 2.2								-	
							1										
and the second se			and an and the second	- And - And -	and the second second	the state of the s	and the second second	and the second s	the second second	the state of the s	Marin mark	a manual and	and the second second	and the second	and the second s	a second and a second as	

BALANCES.

	(m. 1. Friday, Monday, Tuesday, Week's
October 1881 Variation Wednesday, Thursday, Friday, Saturday, Monday, Tuesday	Actolics 1881 Thursday, Friday, Saturday, Monday, Total.
Wednesday. 19 20 21 22 24 25	000000 1001 20 21 22 24 25 20
Issue Department.	Issue Department. 58
Gold Bullion + 459 7558 7614 7614 7615 7615 7616	+ 58 (BOUGHT 56 - 1 - 1 - 58
"Coin 392 12890 12839 12 619 12 569 12 601 12 661	209 GOLD SOLD
Silver	COINED
	Coin(+or-) _ 31 _ 222 _ 48 + 32 + 60 + 50 - 159
BULLION TOTAL. + 67 20 428 20 453 20 231 20184 20216 20 277	-151 " Jo - 50 Jo Liston 50 Finshustralia 138 " Malta 10 " Marto 148"
NOTES TOTAL. 36 178 36 203 35 981 35 934 35 966 36 027	To Speland 70
Vizwith Public _ 240 26 665 26 54726 5872631326 243 26 340	- 325 Destand 50. Scotland 90
Bank	+ 174TOTAL BULLION (+ or -) + 25 - 222 - 47 + 32 + 61 + 50 - 101
+ 307 9313 9030 9394 9021 9123 9081	+ (4101  AL DULLION(+ 01 -) + 23 - 2222 - 4 + -+ -+ -+ -+ -+ -+ -+ -+ -+ -+ -+ -+ -
Danking Department. CAndit Koll 3	Banking Department.
the said she are she and	- 59 LONDON Received 7040 7281 7082 7672 7267 7404 43 746
PUBLIC.     Exchequer     140     14     809     944     840     870     928       PUBLIC.     Other Public Deposits     803     1058     1095     1172     1047     991     1079	+ 54 DEPOSITS. Withdrawn 7174 7396 7500 7658 7126 7406 44 260
-13b2 3324 Council of India _ 28 5b2 b16 b10 b03 581 bq8	$\begin{array}{c} 1 \\ 1 \\ 1 \\ 1 \\ 1 \\ 1 \\ 1 \\ 1 \\ 1 \\ 1 $
Chancery 179 534 532 521 505 519 465	- 6a (
PRIVATE. Bankers _ 124 11 327 11 138 11074 11 083 10889 10895	-432 Discounts. ON San it is in the in the is a second sec
-523 25 488 Other Private Deposits _ 399 14161 14155 13925 13729 13963 13728	_ 433 5 800
	TOTAL ON 25 43 27 17 39 11 162
	L 35 10 20 70 34 17 19
Post Bills. CAPITAL & REST 57 227 25 25 25 25 25 GAPITAL & REST 57 227 25 25 25 25 25 25 25 9 19 660 19 660 19 660 19 660 19 660 19 660 19 660 19 660	OFF C 5 10 17 14 27 10 143
	Total Open 10 50 25 40 61 54 24
TOTAL LIABILITIES 1935467094659546415460154600145950	
Government Securities 547 12 339 12 239 12 239 12 239 12 239 12 239 12 239	= 100  TOTAL DISCOUNTS(+  or  -) = 15 + 23 - 70 - 72 - 22 - 16 - 172
Deficiency Advances 1300 1500 1400 1400 1100 1000 1000	-500 [L] <sup>B</sup>
-73 2591 Discounts, London _ 55 1691 1665 1680 1663 1598 1586	$\begin{bmatrix} -105 & \text{Advances.} & 0_N \\ -51 & -15b \end{bmatrix} \begin{bmatrix} 2\\6 \\ 20 \end{bmatrix} \begin{bmatrix} 2\\5 \\ 20 \end{bmatrix} \begin{bmatrix} 2\\5 \\ 3 \end{bmatrix} \begin{bmatrix} 2\\5 \\ 20 \end{bmatrix} \begin{bmatrix} 2\\5 \\ 3 \end{bmatrix} \begin{bmatrix} 2\\5 \\ 20 \end{bmatrix} \begin{bmatrix} 2\\5 \\ 3 \end{bmatrix} \begin{bmatrix} 2\\5$
Country _ 18 900 911 919 080 009 049	
3577 Advances, [London _ 161 2922 2899 2899 2758 2659 2664	-258 -183 TOTAL ON 20 57 15 5 23 16 131
$-q^{3}$ h the Country + 00 033 0 13 121 120 124 100	$ \begin{array}{c ccccccccccccccccccccccccccccccccccc$
	$= \begin{array}{c ccccccccccccccccccccccccccccccccccc$
Rev. Advs. 271 SECURITIES TOTAL 2363 363623612036196355893531135330	-1032 TOTAL OFF 25 9 151 106 12 13 316
Int. Antd. 218 (Notes + 307 9513 9656 9394 9621 9723 9687	$+ \frac{1}{4}$ TOTAL ADVANCES (+ or -) _ 5 + 48 _ 136 _ 101 + 11 + 3 _ 180
Sundries. 227 Cash in Gold Coin + 124 455 438 451 427 586 556	+101 Discounts & Advances 20 + 71 206 173 11 13 352
<u>16</u> Silver Coin 3 379 381 374 378 381 377	
RESERVE TOTAL. + 428 10347 10475 10219 1042610 69010 620	+273 +429 LONDON. Receipts 7365 7408 7614 7895 7469 7516 45264 Payments 7251 7499 7581 7150 7241 7478 44801
Reserve-London. + 491 9332 9446 9355 9388 9533 9761	+429 Payments 7251 7499 7581 7150 7241 7478 44 800
the thread hearth hust have the and the and the same	
Total Bullion. + 188 21262 21272 21056 20 989 21 183 21210	- 52 Sovereigns-LONDON. 11 464 11 269 11 219 11 382 11 420 11 450 - 6.
London Silver-Available - 27 148 146 144 146 147 147	- 1 CLEARING HOUSE. 14 505 14 949 10 197 15 242 10 980 15 803 93 476
Reserve to Ct. of Deposits and Post Bills + 3.6 35.6 36.2 35.5 36.7 37.7 37.5	+ 1. d

### BALANCES.

									TTT- In color	WEEK'S
October & November 1881 Variation from previous Wednesday.		day, Tuesday	Oct & Nov * 1881	Thursday,	Friday, 28	Saturday,	Monday, 31	Tuesday,	Wednesday,	WEEKS Total.
Issue Department. Gold Bullion + 58. 76	1 1 12 703 12 410 12 440 12 3		Jssue Department. + 69 - 463 GOLD SOLD	1	1	-	624	8 5	2_	765
NOTES TOTAL.	52720 320200342005819 077300703578435808351	6 6 2 3 5 6 8 3		Bustralia + 48	- 287 +	- 24 -	_ 210.	To M. Video 30	+ 50-	- Importo 413 Exporto 30 Sou? 462
Dank	9526163264992649126: 829907928593179:		+ 467 - 861 TOTAL BULLION (+ or -)		- 286+	- 24 -	_ 146.	+ 21	+ 52-	- 342
Banking Department. (Audit Roll — 31 2.	75 254 241 281 2	283 986 4	Banking Department. - 16 LONDON Received DEPOSITS. Withdrawn		14 585 14 8b5					58050 59398
PUBLIC. Other Public Deposits _ 42 1 C - 30 3304 Council of India + 91 b	53 840 635 622 1	611 555	+ 52 - 48 (munuraum) - 98 - 60		- 280 -		1		_ 386_	- 1348
PRIVATE. (Bankers _ 347100	1801049310175999199	831 10 038	$\begin{array}{c} -942 \\ -392 \end{array} \xrightarrow{\text{Discounts.}} 0_{N} \begin{cases} L \\ C \end{cases}$	ь 5	15	5 29 34	8 11 19	25 9 34	22 5	81 81 162
Post Bills 10 2	23228 1132729027184275	2 2	TOTAL ON -1382 OFF $\begin{cases} L \\ C \end{cases}$	11 5 b	16	62 36	22	21	17	149
TOTAL LIABILITIES 59746	06317663176631766317	13444713	-1399 TOTAL OFF	11	35	98	33	39	33	249
Government Securities 100 12 2 Deficiency Advances 500 10	081 1081 1081 1081 1 23912 239 12239 12 239 12 239 12 239 12 239 12 239 12 239 12 239 12 500 1 000 1 5	23912239	TOTAL DISCOUNTS (+ or -) $ 100 $ Advances. ON $\begin{cases} L \\ s \\ C \end{cases}$		+ 2 -	- 64 - 62		- 5	- 0 -	8
$\frac{-172}{33a} = \frac{1}{4} drances \begin{bmatrix} Country \\ -257 \\ 2t \end{bmatrix}$	846 845 848 841	841 838 586 2565	$ = \frac{8}{2338} = \frac{100}{35} = \frac{100}{3262} = \frac{100}{3262} = \frac{100}{100} = \frac{100}{3262} = \frac{100}{100} = \frac{100}{100$	4	9 426	5 64	32	23	q.	75 588
<u>5816</u> Unproductive Securities 99 6		567 573 -	- 140 Railway Deb Stocks	- 1 '2 '2	478	51 20	1 37 20	12	3 2 5 3 -	18 845 107
1	311 35 289 35034 34948 34 882 9 907 9285 9317 9		- 500 TOTAL OFF - 861 TOTAL ADVANCES (+ or -)	14	533	- 9-	58 _ 3.	3b _ b.	- 247-	970 - 382
Sundries. <u>227</u> Cash in Gold Coin + 85 S big Silver Coin = 55	540 396 452 402 379 384 382 380	571 501	+ <sup>3</sup> 9 Discounts & Advances.						253	
Reserve-London. + 467 9	80110 687101191009910 7999720963794289	448 9377	-422 Payments	9328	14 966	8784	9 793	8 502		59 566
	11245970451534504945		- 1399 - 432 Sovereigns-LONDON.						- 71-	
LONDON SILVER—Available + 3			CLEARING HOUSE.	15 143	54 5591	9554	22 263	16 366	16930	144 815

### BALANCES.

											h					1	1
Normber 1881	Variation from previous Wednesday.	Wednesday,	Thursday, 3	Friday,	Saturday, 5	Monday,	Tuesday T		Novem	ber 1881	Thursday,	Friday,	Saturday,	Monday,	Tuesday, T	Wednesday,	WEEK'S Total.
Issue Department.									Issue D	enartment.				-		1	
Gold Bullion	+ 11	7 687	7689	7689	7730	7730	7730	7	+ 43	BOUGHT	2	-	41	-	-	1	44
" Coin	_ 413	12298	12316	12088	12 051	12075	12 130		- 168 GOLD	SOLD						2	2
Silver									GOLD	COINED							
BULLION TOTAL.	510	IL- DOT	1					-		Coin(+or -)	+ 18	5 5 0	34		L 55	, bi	107
NOTES TOTAL.	_ 342	19 985							- 125		+ .0	D	1	+ 4	+ 30	+	-Imports -
NOTES TOTAL.		135735	35755	35 527	35 5 3 1	35555	535 610					To Ireland 140		Jos. Johno 20			aporto 20
Viz.—with Public	+ 281	26476	26371	26 494	26 2 20	26261	26 324		- 152			" Scotland 65			Jotal	decrease of	John 196
", Bank		9259						1		ULLION $(+ \text{ or } -)$		_ 228		+ 24	+ 55	, be	_ 65
Runhing Dannaturant	Thort issued	12 100		and the second designed where the second designed in the second designed and t	9011		50	-			+0		+ 4	+ -4	+ 00	+ 60	_ 00
Banking Department.	to tudit Roll 28	3					244		5.	Department.							
Exchequer	+ 199	1111	877	859	1	948	903		LON DEPC	OTTO S		7901	7962	8013	7 584	6 7 50	49 489
PUBLIC. Other Public Deposits	+ 17	1033	1186	1230	1125	1102	1198		+ 165 - 7		10 845	8346	8099	8 179	7 5 9 5	6 8 5 5	49919
- 11 3293 Council of India	- 126								+ 137		+ 434	- 445	- 139	_ 166	- 11	- 105	_ 430
Chancery	- 73	375							- 167		29	16	b	3	5	18	44
-1548 PRIVATE. Bankers 23 380 Other Private Deposits	- 003	510317						1	1 1	Sounds. ON $C$	5	55	32	41	12	1	146
-1548 -1548 -1548 Uniter Private Deposits	_ 000	13063	10 29	12900	12   32	12 930	120-10		- 3871 -	TOTAL ON	34	71	38	44	14	19	223
DEPOSITS TOTAL.	_ 1550	126 673	27134	26608	26611	26462	26384		- 289	Contract of the second		1		-	.1	.9	220
Post Bills.	+ 36	253			25	25	2.5			$O_{\rm FF} \int L$	12	46	42	36	21	40	197
CAPITAL & REST.	=	17 663	17663	17 663	17663	17663	5 17 6 63				12	34	31	12	17	13	119
TOTAL LIABILITIES.		344 589	45 044	44 5 21	44524	44 3 7 5	44 297		- 292	TOTAL OFF	24	80	73	48	38	53	316
Government Securities		1081	1081	1081	1081	1081	1081	+	TOTAL D	SCOUNTS (+ or -)	+ 10	- 9	_ 35	_ 4	_ 21	_ 34.	_ q3
Deficiency Advances	200						200		- 600	30/03 doans repaid (B	20		_	_			20
- 87 232 Discounts, London	_ 200		1				5 1407		- 98 Adva	unces. $O_N \begin{cases} L \\ s \end{cases}$	-	-	10	93	10	q	122
- 87 <u>2532</u> Discounts, Country	_ 10	827	820	1					+ 39/ 2273	t la	-	25	2	8	1	Ť	43
382 3015 Advances, London	_ 349	8 2317	2335	2323	2320	2335	5 2335		+ 181	TOTAL ON	20	25	12	101	11	16	185
5347 Country					1				- 09 297	4	-	12	-	-	-	6	18
Unproductive Securitie		570							+ 280 India 13	OFF (S	. 2	-	13	78	10	8	111
Other Securities					1					leans repaid C	-	83	-	7	5	-	95
Rev. Advs. 140 SECURITIES TOTAL.	- 826	34 4 5 5	34800	34621	34388	34271	34205		- 250	TOTAL OFF	2	95	13	85	1.5	14	224
Int. Antd. 206 (Notes	- 623	3 9 259	9381	9033	9311	9294	+ q28b		+ 27 TOTAL A	DVANCES $(+ \text{ or } -)$	+ 18	- 70	_ 1.	+ 16-	_ 4	+ 2	- 3q
Sundries. 224 Cash in Gold Coin		1	1	483				1	- 90		-						
570 Silver Coin	· + ·	5 384	- 382	370	377	379	405		+ 21 Disco	unts & Advances.	+ 28	- 79	_ 30	+ 12	- 2.5	_ 32.	- 132
RESERVE TOTAL.		10134							- 42	<b>NDON.</b> $\int Receipts$	11 713	8225	8 285	8 2 7 8	7874	6952	51 327
Reserve—London.	- 493	9306	941-	19203	gzgt	9241	9387		+ 81 LO	NDON. Payments	11 602	8439	8192	8 3 3 3	7728	6 939	51 233
		3 44 589				1			-292			514	. 0.3	.5.5	. 106	+ 13.	
TOTAL ASSETS.		+															
Total Bullion.	- 381	020860	20859	20 639	and the second sec	1			- 194 Soveri	IGNS-LONDON.	10 910	10725	10 686	10 697	10 708	10 737	- 186
LONDON SILVER-Available	e — 8	8 143	137	135	135	135	(Friding 22)	-	+ 19 CLEAF	ING HOUSE.	20 523	18 177	17 991	16 866	15 697	13 355	102 589
Reserve & Ct. of Deposits and Post Bill	s_ · 3	37.6	37.3	36.8	37.7	37.8	37.8		+ 2			11			11		- og
						in the		1									

### BALANCES.

November 1881	Variation	∫ Wednesday,	Thursday,	Friday,	Saturday,	Monday,	Tuesday	h	Naul 1, 1991	( Thursday,	Friday,	Saturday,	Monday,	Tuesday,	Wednesday,	WEEK'S Total.
1001	from previous Wednesday.	19	10	11	12	14	15		November 1881	1 10	11	12	14	15	16	IUTAL.
Issue Department.					i			1	Issue Department.					1.		66
Gold Bullion	+ 42	7729	7730	7731	7731	7731	7795		н 66 (Воиснт	1	1	-7	-	64	-	00
,, Coin	- 107	12191	12164	12078	12 011	12 044	11862	-1	-329 GOLD COINED							
Silver		6														5
BULLION TOTAL.	- 65	19920	19894	19800	19742	19775	19 657	X	(COIN (+ or -)	- 27	F. Australia 27	- 67.			F. Australia 50	importo 77
NOTES TOTAL.		35 6 70	35 644	35 5 50	35 49:	235525	35 407			Jo Egyptie 51		Jo Spain 100		"Egypt 25		
Vizwith Public	_ 36-	26109	26053	26 200	26 000	25 900	26 007		- 102		To Scotland bo			"Malta 12	Jotal decrea	ecoperat 120
" Bank	+ 302	9561	9591	9350	9 492	- q b 25	9400		- 161TOTAL BULLION (+ or -)	_ 26	_ 85	_ b7.	+ 33	_ 118	+ 15-	- 248
Banking Department.	Thorf issue to tudit Rol		50	-				1	Banking Department.							
Audit Roll	- 9	239		268					+ 2 LONDON (Received	11 746	8885	8 530	8822	10 708	17 799	66 490
PUBLIC. <i>Exchequer</i> Other Public Deposits	_ 161	945							+ 33 DEPOSITS. Withdrawn	12 216	8887	8 715	8748	10 194	17 180	66 540
- 282 3011 Council of India	+ 50								+ 3 + 12	470	_ 2	_ 185	1 74	+ 514	+ 19-	50
Chancery	- 17				the second second				- 19 [7	15		3			11	bg
PRIVATE. Bankers	+ 42						10256		-484 Discounts. ON C	3	16	27	12	5	4	64
+ 133 23 513 Other Private Deposits	- 299	ייי זקפ	512911	112 030	1203	112963	5 12 876		TOTAL ON	18	27	30	24	22	15	136
DEPOSITS TOTAL.	- 140	26 524	+ 25973	325980			26215	1	- 309	18	23	64		35		
Post Bills. Capital & Rest.	- 9		5 25				25	+	OFF C			55	38 53		70	248
	+ . 7	17665	\$ 17 6 63	5 17 002	5 17 000	19 063	17 000	. 1	TOTAL OFF	65	14		4	20	11	158
TOTAL LIABILITIES.	_ 153	5 44 434						1	- 304	23	37	119	91	55		406
Ireasury Bills Government Securities	- 175	1081	525		12510	912519	5 525		+ 30 5 Convole + (dean repart)	- 5	- 10	- 89-	- 67.	_ 33 .	_ 66 _	- 270
Deficiency Advances	- 70	0 100	0 100	0 100	-	-	-		-100	39	14	8	83	10	251	286
- 93 2239 Discounts, London Country		0 1385		1		1 1 2 8 3			$ \begin{array}{c c} - & 120 \\ - & 84 \end{array} \begin{array}{c} \text{Advances.} & O_N \\ - & 204 \\ 2035 \end{array} \begin{array}{c} c \\ c \end{array} $	12	2	13	4	4	2	677
. (London	+ 2.					7 2341			+ 9] + TOTAL ON	54	28	21	87	26	784	1000
$-39 \qquad \frac{2976}{5215} Advances, Country$	_ 5%		6 643	5 64	1 639	8 639	8 639		2978	2	4	-	2	_	186	194
	- 17	558							$- bi Rev. Adv = OFF \left\{ L_{s}^{B} \right\}$	39	12	-	89	24	435	59942
Other Securities									+ 293 India Dels seption (Connepad)	13	.=	22	4	3	-	42
Rev. Advs. 126 SECURITIES TOTAL.	- 380	1340bt	5 33 4 0 9	833650	3344	133304	33 743		- 321 TOTAL OFF	54	16	22	95	27	621	835
Int. Antd. 205 Sundries. 227 Cash in Cold Coin	The second se	2 956				and the second second			- 161 TOTAL ADVANCES (+ or -)	-	+ 12	_ ' _	_ 8.	- 1	+ 1634	+ 165
558     Cash in     Gold Coin       Silver Coin		1							+ 173 + 5 Discounts & Advances.	_ 5	+ 2	_ 90	- 75	_ 34	+ 97-	105
		+ 10 3 6 9				10505	510385		+ 17 Receipts	12 419	aoba	8 700			18 480	68 671
RESERVE TOTAL. Reserve—London.		4 9400						1	+ 154 LONDON. Payments	12 342	9203	8 796	8928	10 768	18 551	68 588
		5 44 434							-304	+ 75					- 71-	
TOTAL ASSETS.								-		the second se						
Total Bullion.				and the second se	and the second	the second se	20642	Y	- 85 Sovereigns-LONDON.						10.498_	
LONDON SILVER—Available	100000000000000000000000000000000000000	-	150	0					CLEARING HOUSE.	16 708	14 804	18 390	17 798	17516	62 045	147261
Reserve & Ct. of Deposits and Post Bills	+ 1.1	38.4	39.7	1 39	39-1	40.1	1 39.2		+ .2							
		-		and the second second												A CONTRACTOR OF A CONTRACTOR O

### BALANCES.

North 1001 Variation (Wednesday, Thursday, Friday, Saturday, Monday, Tuesday	Thursday, Friday, Saturday, Monday, Tuesday, Wednesday, WEEK'S
Nouver 1881 from previous	TOTAL.
Wednesday. 10 17 18 19 21 22	1 19 18 19 21 22 23
Issue Department.	Issue Department.
Gold Bullion + 66 7795 7796 7797 7797 7799 7799	+ 4 (BOUGHT 1 - 7 - 1 3
"Coin 314 11 877 11 973 12 014 12 083 12 047 12 087	+ 210 GOLD SOLD 114 114
Silver	COINED
BULLION TOTAL 248 19 672 19 76919811 198801984619886	$\frac{1}{1000} (1000 + 000 - 1) + 90 + 41 + 09 - 30 + 40 - 09 + 0000 + 141$
	+ 214 + 40 + 41 + 09 - 50 + 40 - 09 + importo 56 3" Hustralia 56 Do Cape 50 Syporto 227
NOTES TOTAL. 354223551935561356303559635636	Jos America 20 JoEgypt 72 Jo Cape 40 " Brazil 20
Vizwith Public _ 123259862599226009257232555025680	- 306 · Egypt 25 Jotal increase of vor: 20
"Bank _ 125 9 436 9 527 9 552 9 907 10 046 9 956	+ 520 TOTAL BULLION (+ or -) + 97 + 42 + 69 - 34 + 40 - 182 + 32
Banking Department.	
(Audit Roll _ 5 234 227 220 214 210 204	Banking Department.
Exchequer + 127 1072 1281 1606 1864 2037 2105	
PUBLIC. Other Public Deposits + 58 1094 1048 894 922 820 957	+1033 DEPOSITS. Withdrawn 988410342 7735 8029 7496 7914, 51400
+ 112 3123 Council of India _ 32 554 877 657 642 574 552	- 2 + 130+ 343+ 115 - 309 - 193 - 152 - 66
Chancery _ 36 169 164 165 193 214 207	+38
PRIVATE. Bankers _ 413 10327 9668 10127 10376 9841 9793	-534 Discounts. ON C 20 28 20 1/2 12 18 121
-190 23 323 Other Private Deposits + 223 129961324713220128591309912767	- 229
DEPOSITS TOTAL 78 264462651226889270702679526585	TOTAL ON 26 51 31 23 15 75 221
Post Bills. 26 219 2 2 2 2 2	$OFF \left\{ L  18  4b  q4  20  30  b5  273 \right\}$
CAPITAL & REST. + 517670176701767017670176701767017670	C 14 11 31 27 15 29 127
TOTAL LIABILITIES. 00 44 335 44 382 4475044 040 44 b b 544 455	+ 120 TOTAL OFF 32 57 125 47 45 94 400
Preddury Bills FEL ESE ESE ESE ESE ESE ESE	
Government Securities + 305 12 7 19 12 7 19 12 7 19 12 7 19 12 7 19 12 7 19 12 7 19	= TOTAL DISCOUNTS (+ or -) - b - b - 94 - 24 - 30 - 19 - 179
Deficiency Advances	$-165$ Advances. ON $\begin{cases} L_{s}^{B} & 2\\ 15 & 16 & 12 & 3 & 24 & 6 & 76 \end{cases}$
- 270 1969 Discounts, [London - 199 1206 1194 1171 1079 1068 1041 Country 91 763 769 786 784 771 768	1 - 1 - 1 - 1 - 1 - 1 - 1 - 1 - 1 - 1 -
[London , 170 2500 2500 2500 2510 2164 2052	-4482 Toru On 31 54 53 4 40 15
+ 165 3141 Advances, Country 5 641 639 643 644 645 661	+ 20 - 428
<u>5110</u> Unproductive Securities 12 546 538 612 550 515 562	+ 1 Rev. Advi a LB I I I I I I I I I I I I I I I I I I
Other Securities + 292 14 990 14 990 15 340 15 340 15 340 15 340	+ 350 Indra Boniste OFF (s 17 1 2 208 36 1 2 17 I to 4 - 5 39
Rev. Advs. 119 SECURITIES TOTAL 176 33 89033 874 34 305 341 60 33 747 33 668	-222 TOTAL OFF 33 11 12 362 136 56 610
$\begin{array}{c ccccccccccccccccccccccccccccccccccc$	$\frac{+520 \text{ TOTAL ADVANCES}(+ \text{ or } -)}{-187} = \frac{2+13+11-354}{-187} = \frac{96-43}{-43} = \frac{471}{-187}$
546 Silver Coin + 8 413 415 414 412 420 422	+ 9 Discounts & Advances. 8+ 7_ 83_378_12b_ b2 650
82 2483 2 bib 2 by 2832 28 bi 2 822	+342 LONDON. Receipts 10177 10871 7999 8142 7566 7942 52 697
Reserve-London. + 83 9483 9616 9654 9833 9863 9840	<u>+354</u> Payments 10044 10833 7820 8112 7589 8057 52455
TOTAL ASSETS 99 443354438244759449404466544455	+ 133 + 38 + 179 + 30 - 23 - 115 + 242
Com Junion.	
LONDON SILVER—Available —	+ 7 CLEARING HOUSE. 19495 17202 18212 16 335 16 565 16 731 104 540
Reserve & Ct. of Deposits and Post Bills + '4 39.1 39.3 38.5 39.5 40.4 40.2	+ 1-1

### OPERATIONS.

and the star of the second second star and the second second second second second second second second second s

### BALANCES.

Nr P	Variation	( Wednesday,	Thursday,	Friday,	Saturday,	Monday,	Tuesday			( mu and and	Friday,	Saturday,	Monday,	Tuesday,	Wednesday,	WEEK'S	
November 1881	from previous Wednesday.	23	24	25	2b	28	20	Novem	ber 1881	Thursday,	rraay,	2b	28	29	30	TOTAL.	
Issue Department.		LU	24	20	20	28	24	Manual Da		1 24	205	20	20	-1			
Gold Bullion	100	7686	5685	2681	- h&1	n h 81	- hd.	Issue Des	JAIIMENI. (Bought	-	1	~	-	-	Light god	12	28
" Coin							11952	- 5	SOLD	4	2	-	-	-	night Jog	in.	7
Silver	+			1902		11 0 44		- bb Gold	COINED								
	<b>.</b> .	(.							COIN(+ or -)	. 20	1.h	<b>.</b>		1-9	5 5		88
BULLION TOTAL.		19 104						- 71			_ 146			F. Australia 202	F. Australia 31	Imports	233
NOTES TOTAL.		35 4 54	35480	35 3 33	35 302	35275	35 383			Sothe Cape 80.	B.Ayres 100	lo Monte Video 30	"M. Video 20	Rio de Januiro 5	To the Cape 40	coeports	400
Viz.—with Public	_ 435	25 5 5 1	25 617	25717	25515	25 4 49	25561	+ 10		Fricotland 70				e l	stal decreas	e of vers	1-
" Bank							9822	- SI TOTAL BU	LLION $(+ \text{ or } -)$	+ 26	- 147	_ 31	- 27	+ 108	+ 4	_	67
Banking Department.								Banking Z	Department.								
Audit Roll	_ 36							- 28 LOND		7212	8735	7908	12 653	13728	25 938	76	174
PUBLIC. Other Dublic Dependent	+ 1322		5 875		1		1	- 47 DEPOS	ITS. Withdrawn						26 407		438
+1081     4204     Other Public Deposits		537					3785	- 76 + 313 + 3248	52								736
Chancery	+ 21			-				+ 55	6.2		+ 345	_ 33	+ 1 3 3 8	+ 307	- 469	+ -	
PRIVATE. Sankers	1	5 9579						_ 550 Discou	ints. ON $\begin{bmatrix} L \\ C \end{bmatrix}$	13	28	1	12	7	21		88 86
-1033 22 290 Other Private Deposits .	- 285	12711	12857	12736	12860	13161	12969	+ 258) - 20	12 [0]					0			
DEPOSITS TOTAL.	+ 48	26494	26450	26531	26698	28246	29354	4-2860	Γόται Ον	18	59	23	26	10	38		174
Post Bills.	+ 13		- 25	25	25	25	25		$O_{FF} \int L$	12	22	47	14	36	12	1	143
CAPITAL & REST.	+ 8	17 678	17678	517678	5 17 678	17 678	5 17 678			10	12	34	14	15	19	1	104
TOTAL LIABILITIES.	+ 69	44 404	44379	844450	44 6 26	46174	47282	+2878	Fotal Off	22	34	81	28	51	31	2	247
Government Securities	-		525		•			TOTAL DIS	(+  or  -)	_ 4	+ 25	_ 58	_ 2	_ 41	+ 7.	_	73
Deficiency Advances		12 1 9	12 1 19	1121.9	1.7 1.9	12 119	12 119	-	(I)B	-	-	100	648	500	2	12	50
- 179 1790 Discounts, London	- 17:	3 1 0 3 3	1034	+ 1040	994	992	963	- 70 Advan		-	375	58	919	599	607	25	558
- 179 - 140 Discounts, Country	1	757	1 752	- 77	750	759	747	- 10/ 1410	UC	3	14	3	0	T	20		52
- 471 2670 Advances, London	- 493	2 6 6 3	1		5 2400 bbb			+ 3044 + 304	Fotal On B	5	389	161	1570	1106	629	39	360
<u>4460</u> Unproductive Securities	T	551				509		- 75 Revidav	C (B	-	50	78	- a	-	16		94
Other Securities	+ 350	15 340	15340	015340	015340	15 340	015340	=	$OFF \left( \begin{array}{c} C \\ C \end{array} \right)$	46	10	3	6	3	643		120 48
Rev. Advs 125 SECURITIES TOTAL.	- 293	5 33 5 9 5	33 5 8	33940	33934	35466	36488	+2893	Potal Off	10	60	89	14	10	679		362
Int. Antd 197 (Notes	1 46-	9903	9863	abit	0 9 9 84	a 821	9822	81 TOTAL AD									
Sundries 229 Cash in Gold Coin	T 111							+ 42	(+ 01 - )	_ 0.	+ 0 29	+ 12	+1000	+1096	_ 50.	+ 20	998
551 Silver Coin	+ 13	3 421	6 431	44	1 456	455	450	+ 24 Discou	ints & Advances.	- 9.	+ 354	+ 14	+1554	+ 1055	- 43.	+ 20	925
Reserve Total.	+ 364	10800	10797	10510	10 692	10708	10794	- 15	∫ Receipts	7 307	8888	8069	12 742	13913	26 584	77.	503
Reserve—London.							9942	+ 217 LON	DON. Payments	7309					26 700		402
TOTAL ASSETS.							47 282	+2878		_ 2.	_ 16	- 73	_ 58	+ 366	116		101
		20610							GNS-LONDON.	10 .522							
Total Bullion.	1	160	1		189			1 1 1 1									93
LONDON SILVER—Available Reserve & Ct. of Deposits and Post Bills		40.4		10	From Minut 21	0		CLEARJ	NG HOUSE.	13 303	13 100	0 320	1 820	10 821	54 215	133	845
Theories of Condy Deposite unit Der Ditte	+			-42	90	10											1
								and the second sec									

### OPERATIONS.

يتركين يعريهم والمراقب والمحمود وسيستعط والمراقب والمراقب والمراجب والمراقب والمراقب والمراقب والمراقب والمراقب والمراقب والمراقب

BALANCES.

November December 1881 Variation Wednesday, Thursday, Friday, Saturday, Monday, Tuesday Wednesday. 30 1 2 3 5 6	December 1881 Thursday, Friday, Saturday, Monday, Tuesday, Wednesday, WEEK'S TOTAL.
Issue Department.	Issue Department.
Gold Bullion + 21 1101 7712 7712 7713 7713 7759	BOUGHT 10 - 1 - 46 1 58 + 52
"Coin 88 11 930 11 931 11 920 11 914 11 955 11 987	+ 57 GOLD SOLD 5
Silver	Coined
BULLION TOTAL by 19 637 19 643 19 632 19 627 19 668 19 746	Coin(+or -) + 1 - 11 - b + 41 + 32 + 90 + 147
	+109 + - Fridge 5 + + + + I Importo 5 Exporto 70
NOTES TOTAL. 35387353933538235377354183549b	Jo S. America 5 Jo Egypt 30 Jo Egypt 25 Jo Rio 10 7 Scotland 88 Jotal increase of Vor? 119
Vizwith Public _ 11 255402575625894256432556625609	+ 69
"Bank _ 56 9847 9637 9488 9734 9852 9887	+ 40 TOTAL BULLION (+ or -) + $b_{-11} = 5 + 41 + 78 + 91 + 200$
Banking Department.	Banking Department.
Audit Roll _ 33 165 161 152 149 146 141	- 24 LONDON (Received 11 485 8 310 10 107 8 456 9 670 16 744 64 772
Exchequer + 54 2448 2260 2360 2642 2652 2694	+246 DEPOSITS. Withdrawn wahr subru 311 2325 Quboub 108 bb 224
PUBLIC. Other Public Deposits _ 133 752 854 927 867 1012 1032	+ 280 + 544
+ 22 4 226 Council of India + 143 680 949 880 800 660 735. Chancery 9 181 146 155 148 168 168	$+ \frac{55}{13} - \frac{280 - 155 - 1204 - 869 + 510 + 546 - 1452}{13}$
Chancery $ q$ $181$ $146$ $155$ $146$ $168$ $168$ PRIVATE.       Bankers $+$ $203511$ $614$ $169$ $986$ $8750$ $q282$	Discounts. ON L 18 28 6 9 5 1 67
+2588 24 878 Other Private Deposits + 553 13264 13297 13186 128911316712967	$-2032$ $-262q$ $\begin{bmatrix} c & 10 & 42 & 25 & 8 & 16 & 7 & 108 \end{bmatrix}$
	TOTAL ON 28 10 31 17 21 8 175
DEPOSITS TOTAL. POST BILLS. + 201029 1042859228448273832055527019 + 4 236 25 25 25 25 25 25 25 25	-2085 [L 12 13 78 20 13 1b 152
Post Bills. + 4 236 25 25 25 25 25 CAPITAL & REST 33 17 645 17 645 17 645 17 645 17 645 17 645	OFF C 4 23 75 12 22 13 149
TOTAL LIABILITIES. + 2581469854646946343452784445044914	
Dreasury Bills         525	= TOTAL DISCOUNTS (+ or -) + 12 + 34 - 122 - 15 - 14 - 21 - 126
Deficiency Advances	$ \begin{array}{c ccccccccccccccccccccccccccccccccccc$
$ - 13 \frac{1}{117} Discounts, \begin{array}{c} London - 55 978 984 999 927 916 908 \\ Country 18 739 745 764 714 719 704 \end{array} $	$ \begin{array}{c ccccccccccccccccccccccccccccccccccc$
+2998 0000 Advances, Comment 1 h b 7 b b 8 b b 3 b 50 b 3 7 b 52	+ 15) 1816
<u>7388</u> Unproductive Securities 75 476 431 441 419 415 415	- biker Additio OFF Lis 363 26 797 699 9 39 1933
Other Securities _ 259 15081 15081 15079 15079 15079 15079	- 2 Met. Ada Works (C 20 12 - 18 1 1 52
Rev. Advs. 52 SECURITIES TOTAL. + 2591 36 186 35923 35935346563374534142	-2044 TOTAL OFF 383 40 1167 1073 335 140 3138
Int. Antd. 196 (Notes _ 56 9847 9637 9488 9734 9852 9887	+ 40 TOTAL ADVANCES (+ or -) - 230 - 30 - 1135 - $892 + 411 + 432 - 1444$
Sundries. 228 Cash in Gold Coin + 16 496 456 452 424 394 429	- 67 Dia 1 0 0 1
476 (Silver Coin + 30 456 451 468 464 459 456	= Discounts & Advances 218 + 4 - 1257 - 907 + 397 + 411 - 1570
RESERVE TOTAL. 10 10 1999105441040810 62210 70510 772	- 27 LONDON. Receipts 12 077 8481 11 413 9588 10 136 16 915 68.610
Reserve-London. + 101 9826 9777 9661 9673 9690 9826	= Payments 12 126 8 597 11 401 9 571 10 000 16 797 68.492
	-2071 $-49 - 110 + 12 + 17 + 130 + 118 + 118$
Total Bullion 21 20589 20550 20552 20515 20521 20 631	
LONDON SILVER—Atalable 7 1 1 + Multipol	UDEALUNG HOUSE. 20 2 17 1 142 20 01 21 300 17 941 18 190 119 745
Reserve \$ Ct. of Deposits and Post Bills _ 3.6 - 36.8 36.5 30.2 38.4 39.9 39.4	+ 26

OPERATIONS.

### BALANCES.

aucuuber 1881 from previous	nday, Tuesday	December 1881	Thursday,	Friday,	Saturday,	Monday,	Tuesday,	Wednesday,	WEEK'S Total.
	2 10	Manual Demokrat	( 0	9	10	1 2	10		
Issue Department.		Jssue Department. (BOUGHT			1	1	1	2	5
Gold Bullion + 53 7760 7760 7760 7761 7		+ 3						11	11
"Coin + 147 12077 12164 12054 12078 12 Silver	122 12 020	Gold Coined	-	-					
Sucer									-
BULLION TOTAL. + 200,1983719924198141983919	88419783	54	+ 87	- 110 +	- 24	+ 44	- 102	7 Australia 30	+ Importo 30
NOTES TOTAL. 3558735674355643558935	63435 533			701			Jo. M. Video 50		Exports 211
			From Scotland 50	B. Ayres 100	1	o cape : 51	. cgippe 50	F. Scotland 40	rec of Sov? 28
Bank _ 90 20 440 20 0 80 20 0 9 20 2 10 20		- 11							
+ 2931014210291 99951031110	33310165	+ 23 TOTAL BULLION (+ or -)	+ 87	- 110 +	- 25	+ 45	- 101	+ 98	+ 44
Banking Department.		Banking Department.							
	198 3268	LONDON SReceived	7489	8745 .	7 278	8 6 5 6	8165	7892	48.225
PUBLIC.       Exchequer       + $311$ $2739$ $2838$ $2909$ $3125$ $3$ PUBLIC.       Other Public Deposits       + $395$ $1147$ $1007$ $1005$ $1051$ $1$		+ 509 DEPOSITS. Withdrawn	7 3 3 3	8 743	7 303	9 193	7 807	7691	48.090
	651 741	- 13 + 593 + 48			-				
	204 226	+ 56	+ 156	+		- 001	+ 000	+ 201	•
PRIVATE. (Bankers _ 1640 9974 9586 976910024 9		- 129 Discounts. ON {	24	4743	26	16	7	9	99
-2022 22 856 Other Private Deposits _ 382 12 88213240129961271913	01012874	<u></u> {} <u></u> - 137 [C							
DEPOSITS TOTAL 1342 27 7 6227980277252789827	1. h a 22 h a 8	TOTAL ON	30	90	32	22	28	32	234
Post Bills. + 11 249 25 25 25		$O_{\rm FF} \begin{cases} L \end{cases}$	22	16	26	\$	17	23	112
CAPITAL & REST. 517 64017 64017 64017 64017			10	13	33	17	27	9	109
TOTAL LIABILITIES. 1336 45 04945 879 45 015 45788 45		- 151 TOTAL OFF	32	29	59	25	44	32	221
	and the second se		4			2	_ 16		+ 13
Governmient Securities = 1271912719127191271912		TOTAL DISCOUNTS (+ or -)	_ 2	+ 61 -	- 27.	_ 0	_ 10	-	-
Deficiency Advances		Advances. $O_N \begin{cases} L \\ s \end{cases}$	132	6	- 8	495	618	276	21
	904 894	+ 12 $+ 15$ $1604$	13	28	2	8	10	6	67
(T. 1 1 Fo 3 F 4 5 5 5 5 5 6 7 5 6 5 3		- 165 TOTAL ON	154	38	10	509	628	282	1621
-1444 4dvances, Country 1 15 685 683 704 704	bq3 700	+ 185 4077					0 20	202	
Unproductive Securities 55 421 417 422 414	414 425	+ 4 $O_{FF} \left\{ L \right\}_{s}^{B}$	60 -	64 5	20	867	328	56	194
Other Securities _ 2 15079 15079 15079 15079 15079 15	07815078		12	7	2	19	3	4	47
Rev. Advs. 6 SECURITIES TOTAL 1627 34 559 34 635 34 663 34 567 34	13634428	131 TOTAL OFF	72	76	11	936	331	60	1546
Int. Antd. 192 (Notes + 20.5 10 14210291 999510 311 10	333 10 165	+ 23 TOTAL ADVANCES (+ or -)	. 85.	- 38 -	h	455	. 205		
	435 457	- 11						+ 2 22.	No. of the second se
421 Silver Coin + 24 480 475 459 449	455 448	<u> </u>	+ 80	+ 23 -	. 88.	- 430.	+ 281	+ 222.	+ 88
RESERVE TOTAL. + 291 11 09011 2351095211 22111	22311070	- 20 Receipts	7 624	8911 7	1 503	a 3a3	8467	8058	49.956
		+ 192 LONDON. Payments		8871 -					49 768
TOTAL ASSETS 1336 45 64945 870 456154578845				+ 40+					
Total Bullion. + 1962078520868207712074920	77420688	- 97 Sovereigns-LONDON.	10.599	10.513 10	518	10 3 63	10 282	10 355	- 175
LONDON SILVER-Available + 27 219 215 201 193	188 183	- 3b CLEARING HOUSE.	15 585	16 749 19	8 2.42	17 551	16 900	15 396	100. 423
	40.4 39.7	+ •2						1.5	
			A STATE						and the

### BALANCES.

	Thursday, Friday, Saturday, Monday, Tuesday, Wednesday, WEEK's
Recember 1881 Variation Wednesday, Thursday, Friday, Saturday, Monday, Tuesday	Alequiller 1881 Total.
Wednesday. 14 15 16 19 19 20.	15 16 19 19 20 21
Issue Bepartment.	Issue Department.
Gold Bullion - 6 7754 7745 7745 7746 7749	(BOUGHT - 1 - 1 3 - 3)
"Coin + 50 12 12 7 12 244 12 1 05 12 183 12 077 12 110	- 5 SOLD 10 - 10
Silver	Gold Coined
BULLION TOTAL. + 44 19881 19998 19910 19928 19823 19859	$-22 \qquad (COIN(+Or -) + 117 - 79 + 18 - 106 + 33 + 17 = Import 162$
Notes Total. 35 631 35 74835 660 35 678 35 573 35 609	J. Australia 132 Ret fr: Mint 30 Jo Egypt 30 Suports 102 Jo B. Agres 60
Vizwith Public _ 152 252 93 25 329 25 5 63 25 283 25 170 25 220	- 73
"Bank + 196103381041910097103951040310389	+ 51 TOTAL BULLION (+ or -) + 117 - 88 + 18 - 105 + 36 + 17 - 5
Banking Department.	Banking Department.
Audit Roll _ 21 116 113 105 103 99 95	-21 LONDON Received 20 956 10 810 8 908 9 701 10 508 9 501 70 384
Exchequer + 734 3493 3681 3860 4163 4414 4203	
PUBLIC. Other Public Deposits _ 18 1129 990 1116 1016 898 1332	+ 203 + 1047 Withdrawn 18 357 10 196 9 110 10 437 11 693 9 148 69 541
+ 153 5659 Council of India _ 6 637 791 717 784 801 889	+202 +2599+ 14-202- 736-1185+ 353+ 843
Chancery + 04 234 220 209 223 220 187	- 47 (7)
PRIVATE. Sankers _ 478 949611759113801091110109 8799	L bg Discounts. ON
-466 22390 Other Private Deposits + 12128941301213001132171312813121	+ 227
DEPOSITS TOTAL. 2877804030566304483044930419206628626	TOTAL ON 25 62 37 28 34 54 240
DEPOSITS TOTAL. POST BILLS. $+ 28728049305bb304483041729bb928b2b$ - 3b 211 2 2 2 2 2 2 2 2 2 2 2 2 2 2 2 2 2	$+577$ 0 $\begin{bmatrix} L \\ 14 \\ 12 \\ 19 \\ 12 \\ 7 \\ 13 \\ 77 \end{bmatrix}$
CAPITAL & REST. + 417 64417 64417 64417 64419 64419 644	OFF C 14 8 52 18 10 13 115
TOTAL LIABILITIES. + 255459044841048292482014751346470	+ 566 TOTAL OFF 28 20 71 30 17 26 192
Reasury Bills         525         <	= TOTAL DISCOUNTS (+ or -) - 3 + 42 - 34 - 2 + 17 + 28 + 48
Deficiency Advances = 127191271912719127191271912719127191271	- (1) <sup>B</sup> 401 155 - 18 100 - 674
	+ 35, Advances. ON Les 2372 70 71 12 433 682 3640
+13 1604 Discounts, London - 13 880 886 894 882 892 915 Country + 26 724 715 749 727 715 709	- 15 +20 10 21 55 57 29 8 8 198
[Landon , 55 3505 5012 5085 5682 4080 380]	+204] +305 TOTAL ON 2194 280 128 59 541 690 4492
+75 4299 Auvances, Country + 20 702 688 738 793 812 804	+102/4005
5903 Unproductive Securities + 8 429 417 494 491 437 581	+ 152 Rev. Adv? te OFF L & 458 - 326 723 1621 535 3360
Other Securities _ 1 15078150781507815078150781507815067	- 11 Belfast Corporation C 35 5 2 10 16 37 105
Rep. Adves. 12 SECURITIES TOTAL. + 95346543694037184368973616735121	
10.5	
Sundries. 525	+ 51 TOTAL ADVANCES (+ or -) + 2301 + 125 - 250 - $b74 - 119b + 421 + 727$
$\frac{1}{22} - \frac{1}{24} - \frac{1}{22} - \frac{1}{24} - \frac{1}{22} - \frac{1}{24} $	
RESERVE TOTAL. + 160 112501147011108113641134611349.	+ 99 Receipts 21 123 11 112 9364 10494 12289 9738 74.120
Reserve-London. + 188 10132 10390 10373 10374 10299 10338	+ 206 LONDON. Payments 20865 11 129 9363 10569 12 250 9858 74034
155 5000 1811018200 185 b1105131 b150	
TOTAL ASSETS. + 255 45 904 48 410 482 92 482 61 47 513 46 470	
Total Bullion. + 8 207932104920921208972076620819	+ 26 Sovereigns-LONDON. 10 599 10 509 10 515 10 391 10 468 10 406+ 51
London Silver-Available 19 200 199 198 200 190 176	- 24 OTRIDING HONOR TO be a source of the second
Reserve p. Ct. of Deposits and Post Bills + 3 398 372 362 371 379 393	- '5 CLEARING HOUSE. 30 022 20184 18 903 19 004 18 094 10 988 149 917

### OPERATIONS.

.

-

# BALANCES.

December 1881 Variation from previ		, Thursday,	Friday,	Saturday,	Monday,	Tuesday	7. 1 1001	( Thursday,	Friday,	Saturday,	Monday,	Tuesday,	Wednesday,	WEEK'S Total.
Niccurver 1881 from previ Wednesda	y. 21	22	23	24	26	27	December 1881	1 22	23	24	26	29	28	TOTAL.
Issue Department.							Jssue Department.							
Gold Bullion —	5 774	97750	9 7 751	7 752		7752	Bought	1	1	1		-	-	4
,, Coin 💻	1212	7 12 05-	112 032	11 846		11799	-328 GOLD SOLD					-		-
Silver							Coined							
BULLION TOTAL.	5 1987	6 19 80-	119 783	10 208		19 551	- 325 (Coin (+ or -)	- 70	- 2.5	2 Il Video 40	-	For Vigo 47	+ 10	-Importo 5
NOTES TOTAL.	35 62	635557	35 533	35 348		35 301						Jo Egypt 31 BArres 25	Fm Ireland 40	Exports 116
Viz.—with Public b	9 25 22	425429	825 697	25 521		25468	+ 244		e	m Scotland 20		M. Video 20	Total decrease	uop Sov? 383
"Bank + b	4 10 40	210120	9 856	9 827		9833	_569 TOTAL BULLION (+ or -)	- bg	- 24	_ 185.	_	- 47	+ 11.	_ 314
Banking Department.			0.5	OF		82	Banking Department.							
	25 9 14 4 5 0				1	4379	LONDON SReceived	9659	9512	7449		10 635	10 076	47 331
PUBLIC. Exchequer + 10 Other Public Deposits +		5 1 1 8 1				1033	- 128 DEPOSITS. Withdrawn	8875	9620	7648		10 333	9138	45 614
	37 65					678	+ 28		_ 108	- 199 -		+ 302	+ 938.	+ 1717
Chancery _ :	36 19	8 20-	238	247		259	+ 61	+ 10-1	29					
	+7 944				10	9896	+ 441 Discounts. ON C	15	32	- bo		11	17	70
+ 15 22 405 Other Private Deposits +	1295	61296-	115841	13 142	p	13206	+ 250) + 697 [C TOTAL ON	23	61	65	ho	24	37	210
DEPOSITS TOTAL. + 93	372898	0 29675	5-29 387	29 346	lie	29533	+ 547		18		in the second		20	100
Post Bills.	7 20		2	2	C	2	OFF $\begin{bmatrix} L \\ G \end{bmatrix}$	21		19	g	22		
CAPITAL & REST. +	111765	517 655	17 055	17 0.55	J	17 655		6	1.5	22	K	25	13	81
TOTAL LIABILITIES. + 94	+14684			49201	x	47388	+ 543 TOTAL OFF	27	33	41		41	33	181
Government Securities	52	5 525	525	525	un	525	TOTAL DISCOUNTS (+ or -)	- 4	+ 28	+ 24 -	- 2	- 23	+ 4-	+ 29
Deficiency Advances		12-12-1			B			390	204	- 5	B	315	392	1301
· · · · · · · · · · · · · · · · · · ·	+7 92		+ 925		1	900	Advances. $O_N$ $\begin{cases} 2\eta \\ + 25 \end{cases}$	677	45	23	B,	885 50	833	2443
(Country +	1 72					777 5535	+ 52 + 23 + 1617 + 12847 TOTAL ON	1081	2.59	26				
+727 <u>Solo Audunces</u> Country	13 77		6			844	+ 695 +1353	1001		20		1230	1225	3 8 4 1
Unproductive Securities + 13	50 57	9 540	528			415	- 164 Reventerinde OFF) L}	68	150	- 2.		976	190	158
Other Securities	11 1506	715065	5 15 004	15 064		15064	- 3 Met Bely Works de C	12		7		6	1	29
Rev. Advs 165 SECURITIES TOTAL. + 9	4 3556	836524	+36 606	36 578		36779	+1211 TOTAL OFF	80	192	9	-	982	199	1462
Int. Antd. 190 Notes +	4 10 40			9827		9833	- Sby TOTAL ADVANCES (+ or -)	+1001	+ 64	+ 17 -		+ 268	+1026-	+ 2379
550	28 47					421	- 53							
	65 40					355	<u> </u>				-		+1030-	
	1127					10 6 09	LONDON. Receipts		d 808				10 228	48562
	861021			Contract Services		9725	- 493 Payments	10 030	9 970	1 1 1 9		11 048	10 352	49179
TOTAL ASSETS. + 94	+14684.	547530	47242	47201		47388	+ 543	- 201	- 162	- 177-	_	+ 47	- 124.	- 617
Total Bullion. — 4	+2 2075	120684	20 563	20 394		20327	- 424 Sovereigns-LONDON.	10 367	10 309	10 219		10 145	10 182.	_ 224
Contraction of the second seco	sb ib					125	- 39 CLEARING HOUSE.	17 796	17 051	15 710	_	19 180	15 929	85666
Reserve & Ct. of Deposits and Post Bills	2 38.	6 36.8	35.9	35.9		35·b	- 3.						1-7	00 000
				2										

# OPERATIONS.

-

# BALANCES.

December 1881 Variation from previous Wednesday, Thursday, Friday, Saturday, Monday, Tuesday	December 1881 Thursday, Friday, Saturday, Monday, Tuesday, Wednesday, WEEK'S TOTAL.
Issue Department. Gold Bullion + 4 7753 7755 7778 7795 "Coin 318 11 809 11 815 11 654 11 600 Silver	Jasue Department. BOUGHT 12 123 22 GOLD SOLD COINED 5
BULLION TOTAL. $314 \begin{cases} 1952195701943219395 \\ 35312353203518235145 \end{cases}$ NOTES TOTAL. $28725511257832b1752b092$	COIN (+ or -)
"Bank _ boi 9801 9537 9007 9053	TOTAL BULLION (+ or -) + 8 _ 138 _ 37
Banking Department.       Audit Roll       11       80       76       73       bb         PUBLIC.         PUBLIC.         PUBLIC. $Audit Roll$ -       11       80       76       73       bb         PUBLIC.         PUBLIC. $Audit Roll$ -       433       4074       4131       4301       240b         Other Public Deposits       +       133       12b8       1070       10b4       3050         Council of India         A0       610       808       558       905         Chancery       +       88       28b       245       227       218	Banking Department.         LONDON DEPOSITS.       I 9 735 10 031 16 360         Mithdrawn       18 237 10 234 15 366         + 1498 - 203 + 994 -       -
PRIVATE. Bankers + 1330 10 77911 81711 56412 270 + 1826 Other Private Deposits + 496 13 45213 686 13 620 13 883	$ \underbrace{\begin{array}{c} \textbf{Discounts.} \\ \textbf{ON} \end{array}}_{-} \underbrace{\begin{array}{c} L \\ \textbf{O} \end{array}}_{-} \underbrace{\begin{array}{c} 43 \\ \textbf{O} \end{array}}_{+7} \underbrace{\begin{array}{c} 20 \\ \textbf{1} \end{array}}_{-7} \underbrace{\begin{array}{c} 1 \\ \textbf{2} \end{array}}_{-7} \underbrace{\begin{array}{c} 1 \\ \textbf{1} \end{array}}_{-7} \underbrace{\begin{array}{c} 1 \\ \textbf{2} \end{array}}_{-7} \underbrace{\begin{array}{c} 1 \\ \textbf{1} \end{array}}_{-7} \underbrace{\begin{array}{c} 1 \\ \textbf{2} \end{array}}_{-7} \underbrace{\begin{array}{c} 1 \\ \textbf{1} \end{array}}_{-7} \underbrace{\begin{array}{c} 1 \\ \textbf{2} \end{array}}_{-7} \underbrace{\begin{array}{c} 1 \\ \textbf{1} \end{array}}_{-7} \underbrace{\begin{array}{c} 1 \\ \textbf{2} \end{array}}_{-7} \underbrace{\begin{array}{c} 1 \end{array}}_{-7} \underbrace{\end{array}}_{-7} \underbrace{\begin{array}{c} 1 \end{array}}_{-7} \underbrace{\begin{array}{c} 1 \end{array}}_{-7} \underbrace{\end{array}}_{-7} \underbrace{\end{array}}_{-7} \underbrace{\end{array}}_{-7} \underbrace{\end{array}}_{-7} \underbrace{\end{array}}_{-7} \underbrace{\end{array}}_{-7} \underbrace{\end{array}}_{-7$
DEPOSITS TOTAL.       +       156330549318333140732798         POST BILLS.       -       31       173       2       2         CAPITAL & REST.       +       12       176571967176671766717667	TOTAL ON         bo         4q         83 $OFF \begin{cases} L & 40 & 8 & 21 \\ C & 12 & 1b & 34 \end{cases}$ $A = 12 + 12 + 12 + 12 + 12 + 12 + 12 + 12$
TOTAL LIABILITIES. + 1544 48 389 49700 4927450 665	TOTAL OFF 52 24 55
Deficiency Advances	$\frac{\text{TOTAL DISCOUNTS}(+ \text{ or } -)}{[L]^{\text{B}}   0 9 9   12   180} = -$
+ 29 1681 Discounts, {London _ 30 897 900 912 898 Country + 59 784 789 802 844	$ \begin{array}{c ccccccccccccccccccccccccccccccccccc$
$\frac{7405}{2379} \frac{Advances}{9086} \begin{cases} London + 2311 & b5b2 & 8120 & 8200 & q51b \\ Country + & b8 & 843 & 837 & 853 & 919 \\ \hline 0000000000000000000000000000000000$	=
Rev. Advs. 23 SECURITIES TOTAL. + 2365 37833393743949140886	- TOTAL OFF 545 149 65
$\begin{array}{c ccccccccccccccccccccccccccccccccccc$	- TOTAL ADVANCES (+ or -) + 1552 + 96 + 1382
<u>439</u> (Silver Coin 55 346 344 344 339 RESERVE TOTAL. <u>721 10 556 10 326 9783 9779</u>	$- \frac{\text{Discounts & Advances.}}{(n-1)} + \frac{1500 + 121 + 1410}{(n-1)} - \frac{1000}{(n-1)} - \frac{1000}{(n-1)} + 1$
Reserve Total. $ 421$ $633610326$ $9783$ $9119$ Reserve—London. $ 617$ $9601$ $953$ $9364$ $9098$	LONDON. Receipts 19959 10168 16546 Payments 19927 10437 16812
TOTAL ASSETS. + 1544 48 389 49700 4927450665	+ 32 - 269 - 266
Total Bullion.       434 20317 20359 20208 20121         LONDON SILVER-Available       39 125 126 124 122         Reserve & Ct. of Deposits and Post Bills       43 34 32.2 30.9 29.6	Sovereigns-LONDON.         102051013810075           CLEARING HOUSE.

### OPERATIONS.

.

					EXCHAN	IGES ON LONDON.	
		RATES OF DISCOUNT.	1	Con- London	PARIS. HAMBURG.	PETERS- BURG. NEW YORK.	Price of Silver
1881.	WHEAT,       Average       BULLION,       Reserve,         Weekly       Bank of England,       Bank of         Price.       Issue Department.       England.	Bank of Bank of of Prussia.	Average Daily Clearing for the Week. Bills.	solidated Russian and North £3 £5% per Cent. Stock, Railway Annuities. 1822. Stock.	Sight Sight per £	3 Months 60 Days per Rouble. per £	per Oz. per Oz. Standard. Dollars. Bar.
January 5	5 d 41/11 23183 12315	3% 31/2-4 4-5	26 937 Mehogune to	98 % 89 164/2	25.26/2 20.37	25 1 4.80	503/8 511/2
12	43/4 23 081 12 578		17506 + 3/-8/-		25.30 20.41		50 51
19	42/1 23 177 12 914			98 1/16 " "			501/2 511/2
26	42/4 23 571 13 673			98 5/8 " 161/2			50% 515/6
February 2	42/6 24 229 14 146			989/16 " 161/2			
9	42/7 24 942 15 231			·· 90 78 162 5/8			501/4 511/2
16	42/3 25 bq1 16 578			99 5/16 90 3/4 162 1/6			51 521/4
23	41.8 26 383 17 420	17. 370		993/16 92 164			51/4 52/2
March 2	40.92637516830			" 90 159%			51/2 523/4
9	41. 7 26 832 17 742			299%			51 /8 52 3/8
16	42.326 646 17 733	,		991%6 89 158%			
23	43- 1 26 808 11 888	" " "		1003/1 88 158			
30	43.1 20 586 17 023		11.1			24 3/4 4. 80 1/4	
April b	44.1 25 725 15 361			100 /16 101/2			
13.	44.424 911 14 519			100% " 1013/8			
20	44.924 955 15 508			1001/6 89/2 1013/4			
27	44 9 25 191 15 897			1015/16 88 164			
May 4	, 25 030 15 079	28 - 2 1/2	23 56 2	101 1/16 1645/8	25.23/2 20.34	" 4. 84	513/8 513/4
11	" 24 938 15 277	11 11 12	16 830 Mt 13/018/	102 3/6 89/2 168	25.21/2 20.35	24 25/32 4 84 3/4	51/2 "
18	44.10 24 525 14 893		27 567 "	102 %10 80.20 108/2	25-20/2 20.48	4 % FUNDED. 120/4 "	513/8 515/8
0 25	44. 2 24 641 15 369			" 86·30 169 /2			
June 1	44-1 24 091 14 908		-/ -/	100 1/16 86.50 "			
8	43.10 24 659 14 753	4 11 4	18 652 "	100 /8 86.77 168/2	25.23 20.49	1203/4 4.83 3/4	513/8 51/2
15	44.8 25 295 15 971	11 1/ 11	20 013 48-013/	1003/8 86.90 "	25.23/2 20.48	120/4 4. 83/2	503/4 51
22	44 9 25 819 10 370	* * *	18 124 " "	1003/16 86.32 ,	25.28 "	119 78 4 84	51 51/4
29	45 25 982 16 031	4 11 11	25 098 " "	100 13/16 85.95 1695/8	25.24/2 20.50	120/8 4 83/2	
							A los of the second

EXCHANGES O	N LONDON.
-------------	-----------

														EXCHAN	GES ON LOND(	ON.		
				RATES OF	DISCOUN	т.				Con-	FRENCH 3%	London	PARIS.	HAMBURG.	PETERS-	NEW YORK.	Price o	f Silver
1881.	WHEA Avera Weckl Price	e Bullion,		Bank of England.	of France.	Bank of many		Average Daily Clearing for the Week.	Exchequer Bills.	solidated £3 per Cent. Annuities.	Russian £5.% Stock, 1899.	and North Western Railway Stock.	$\stackrel{ m Sight}{ m per} {f {\cal L}}$	$\stackrel{ m Sight}{ m per} \pounds$	LA PerCen 2 Months per Rouble.	60 Days per £	per Oz. Dollars.	per Oz. Standard. Bar.
July b		4 25 774					and a	22 275	M 8/- @ 13/- J 5/ 19/-	101/6	ex div!	1693/4	25.27	20.47	120	4.84	d 51	d 51 3/4
13 20	-	8 25 480		"	. "		-	16 961 24 571	······································	"					1195/8		50/2	51 5/6
August 3		0 25 21t						15 23b. 24 959	1 12/- @ 1-V- 9. 9/- " 14/-	10015/16	841/2	170/8	25.19	20.49	119/2	4.82/4		511/4
10	46.	9 23 643	3 13 033	f1	"			18 118	M 3/-0 3 - J. par 0 5/-	1007/16	841/2	16978	25.27/2	20.50	1203/8	4.82	"	51 1/2
17 24		9 23 511 10 22 635					-	2.1 706 15 766	9. par @ 5/- M. 2/-@ ]/-	100 %1b 99 15/16	851/4+	170/8	25.21/2	20.50	120	4 · 81/4 4 · 79 <sup>3</sup> /4	n "@51	51%
September 7		0 22 525					+.	22 940	1 2/ @ 3/ J 5/- @ par	98 13/16	833/4	104/2	25.27%	20.50		4. 79%		"
14		5 22 174		"	"	"		17 155	n ,,	99%6	84/4	"	25.34/2	20.47	120/8			51 78
21 28		1 22 358				"	1	20 880	" " "	993/6	841/4	164 1/4	25.32/2	20.44	11978	4.80%		51%
October 5	. 47.	9 20 891	0 10 322	6th 5%				26 480	" "	98%16	83/4 Ex div	1641/4	25.35	20.47	1193/4	4.781/4	513/6	517/8
12		9 20 3b 1 20 425			20-5-5/2		-	24 602	1 4/- @ - 4/- MI/- @ 4/-	99 %6	82/2 83 1/4	104/2	25.35	" 20.43	11998	" 4·79 %2	51/8	511/16
November 2		20 32-			,											4-80/2		51 1/8
9	46.	9 19 920	10 368		-4		-	17.098	, , , , , , , , , , , , , , , , , , ,	100 1/16	851/4	167.	25.28	20.44	120	4. 80/2	51 1/4	"
16 23		3 19 67:						17 423	57-@ par	99 376	841/4	168/4	25.22%	4	н	4 · 80 1/4		51 7/8
December 7		19 63-		"				22 308 19 963	" " MJ-@par	100 %	843/4	170%	25.23/2	20.40	121	4. 80		52
14	44.	9 19 88	1 11 250	4	67	-		16 739	9 -2/-@3/- M \$/-e 3/-	ey dura.	"	171/4	25.21	20.37	1217/8	" 4·79¾	51%	513/4
21 28	ji ji	9 19 871 4 19 562					24	24 986	9 6/-e 1/-	99/4	84	17078	25.22	20.40	120/4	" 4.77%	50%4	51 18
							-											

EXCHANGES	ON	LONDON.
-----------	----	---------

