DAILY ACCOUNTS I9I6

DEPUTY GOVERNOR

のうちのの言語の

4. 日本市民民民民民民民民民民人、國外於白漢有十二十五日

INDEX TO TABLES, &c.

	PAGE	
MAXIMUM and MINIMUM TOTALS (DURING EUROPEAN WAR) .	. 1	
MAXIMUM TOTALS (DURING ORDINARY TIMES)	. 2	
BANKERS' CLEARING HOUSE TOTALS	. 3	
PRICES of BULLION	. 4	
WEEKLY STATEMENT of GOLD BULLION, and GOLD and SILVER BRITIST COIN, HELD BY THE BANK	н . 5	
WEEKLY STATEMENT of GOLD BOUGHT, SOLD, and COINED	. 9	
WEEKLY IMPORTS of GOLD and SILVER BULLION and COIN taken from		
CUSTOM HOUSE RETURNS	11	
WEEKLY EXPORTS of GOLD and SILVER BULLION and COIN, taken from CUSTOM HOUSE RETURNS	n . 15	
SECURITIES PURCHASED, and SOLD or PAID OFF	. 19	
PARTICULARS of SECURITIES HELD BY THE BANK :		
Bonds subject to Drawings	. 81	
REDEEMABLE 1916 TO 1920	. 83	
ENGLISH GOVERNMENT AND GUARANTEED SECURITIES	. 95	
COLONIAL GUARANTEED SECURITIES	. 96	
Indian Government Stocks	. 97	
INDIAN RAILWAY GUARANTEED BONDS, &C	. 97	
COLONIAL GOVERNMENT AND MUNICIPAL SECURITIES	. 98	
FOREIGN GOVERNMENT AND MUNICIPAL SECURITIES	. 103	
BRITISH RAILWAY STOCKS	. 105	
CORPORATE BODIES :		
County Councils, Towns, District Councils and School Boards	. 106	
Miscellaneous Securities	. 110	
SHORT DATED SECURITIES	. 112	
RATES of DISCOUNT, EXCHANGES, MISCELLANEOUS PRICES, &c.	. 121	
WEEKLY ANALYSIS of OTHER PRIVATE DEPOSITS	. 125	
DAILY ACCOUNTS	. 135	
	and onwards	s.

MAXIMUM AND MINIMUM TOTALS (DURING EUROPEAN WAR).

	MAXIN	dum.	Mini	NUM.				
	Dates.	Totals. 000's omitted.	Dates.	Totals. 000's omitted.		Dates.	Totals. 000's omitted.	Remarks.
Notes Issued	15 Dec. 1914	91538	7 aug. 1914	44.076	Notes Issued ~ 2	24 June 1896	63587	Notes with the Bank 36,552"
NOTES WITH THE PUBLIC	8 aug. 1914	42961	18 Sept 1915	31409	Notes with the Public	8 fany 1879	34676	Vide below Reserve + Bullion Jollowing Hefailure & 2 Country Barts on Jany, Deported un ou Condon + Country Barts to whom the Bank & Songland advanced 1800000
Exchequer	28 July 1915	158889	21 aug. 1912	471	Exchequer	7 June 1910	25326	Collection of Revenue for 1909 41916 due locked in passing Bharger of 1909
PUBLIC DEPOSITS	n	177636	12	7889	Public Deposits 2.	4 Marchigin	29553	
BANKERS' BALANCES	20	135250	26 July 1915	23137	BANKERS' BALANCES	51 Decemiqia		37558 31 December 1908 37086 31 " 1909
TOTAL DEPOSITS	• • • •	325176	1 ang 1914	68249	TOTAL DEPOSITS	0 fune 1910		Esceptionally high Baling nor Balance (sec ator) legaliter with disperante advances amounting 6 an uncer ase of f 13475000 made by the Banks at end give halo figen
DISCOUNTS AND ADVANCES: LONDON	3 aug. "	117479	24 Nov. 1916 { Dis sing 916 { adv 11 left, 1914	1018.9 		1 may 1903	10 440	Fransvare hvant 28,000,000 leus by the Bank to the mailed
Do. COUNTR	x17	11370	23 Feb. 1915 Stis. 2 Mar 1915 Rady 22 July "	2 956 2 6773	Do. COUNTRY 2.	9. mar 1899	10849	of which advance \$ 6433" largely Provincial Chess Exchange hears
SECURITIES	20 July "	.301444	1 ang 1914	76393	SECURITIES '3	o Dec 1911	69294	TEAMERAL
RESERVE	17 Nov 1914	56600	7	1928	RESERVE 2	-7 Jely 1896	41 000	absence of freeh Capital understatings and stagnahold of monty months legato accumutation of gold in the Bauty
Bullion	15 Dec. 1914	73494	7	26420	BULLION 2.	7 Feby 1896	49185	do do
PROPORTION	30 Mar 1916	36.4	7 " "	2.7	PROPORTION 2.	A Cept 1294		Anshes led in flys of gold throughout the gept haves Reserve to f 3 of 55 and throughout the gept Baring, Leening hed wes Barks act and the consider others of which more trans had been previously reduced
-				*				
and the second second		it is after	(1) the					

10

4

1.

1

MAXIMUM TOTALS (DURING ORDINARY TIMES).

STATEMENT shewing the Monthly,	Half-Voarly on	d Vearly Totals of F	Bills Cheer	les dro	naid at the		Reputed	Price equal to 77s. 9d. per oz. Std.		PRICE	S PAID.			PRICES	OBTAINE	D.
		se during 1915 and		aco, ac.,	Para at the		Fineness.	(Based on last Melting).	Highest.	Lowest.		Last.	Highest.	Lowest.		Last.
						BAR GOLD	Various	77/9	77/02	2-1/2			78%	れんち	75%	28 Bee 1914
	1918	ŏ.		1916.					-							
JANUARY	1034	066000	۱.	253	429 000	LIGHT GOLD COIN AND GUINEAS	11/12 ^{ths}	77/9	rya	77/9			7%5±	73/02		
FEBRUARY	968	144 000	1	152	640 000	-			21.1	76/	24		24/2	467	-	1
MARCH		610 000	1	240	772000	FRENCH GOLD COIN	9/10 ^{ths}	76/2.637	76/6-2	1/2-22	1/2 ==	11 June 14	10/9 2	19/12	10/8	28 feely 1914
April	1057	711 000	١	134	260 000	German Gold Coin		76/2.766	75/6-2	76/4-2	7%	2 mar 09	16/42	76/52	16/6 3	4 June 1913
May	1005	821 000	١	300	873000	CERTAR COLD COL	55	1012100	1.4.2				-			
JUNE	1037	135 000	1	257	116000	Austrian Gold Coin	33	76/2.825	716/4	716/4	716/4	8 april 07	76/4	76/4	.76/4	26 dept rail
TOTAL FOR 1ST HALF-YEAR .	6211	487000	7	3 3 9	090000				76/	26/ .	24			-		0
JULY	1445	684 000	١	316	398 000	DUTCH GOLD COIN	"	76/2.930	76/32	76/3克	7%=	13 Oct 82	16/8	1941	198	1 July 1892
AUGUST	1169	350 000	1	233	382000	Spanish Gold Coin (Alfonso XII.)	,,	75/11.505	76/	75/1	716/	5 lepto4	76/6	76/2	76/2	6 May saut
SEPTEMBER	1099	940 000	1	231	974000	(Alfonso XII.)	1	1				1				
October	1179	578000	1 -	414	418000	RUSSIAN GOLD COIN	>>	76/3·321	16/6 1/2	76/3 ==	76/32	15 10007	76/9	75/62	75/8±	13 lopt 1909
November	1145	099 000	1	393	357 000					-						
December	1161	281000	1	346	427000	JAPANESE GOLD COIN	13	76/3·281	76/5	76/5	1%	24 May 98	76/52	7%52	75/5 2	10 fund 1898
TOTAL FOR 2ND HALF-YEAR	7 196	238000	7.	935	950000		-	12 12	-					1		
TOTAL FOR YEAR	13 407	725 000	15	275	04.6 000	AMERICAN GOLD COIN-Bank Melting	,,	76/3.582	75/6+2	76/3-2	15/3 12	Dec14	75%0	75/2	76/92	20 Dec 1907
						Mint Melting	37	76/3.832								
								-								
															1	
									1							
						4							-			
						-										

American Gold Coin has been accepted for coinage at the Mint at '8998, which is equivalent to payment at the rate of 76s. 5'305d. per or. This, compared with Bar Gold at 77s. 9d, would be 76s. 3'832d, per or.

3

PRICES OF BULLION.

WEEKLY STATEMENT OF GOLD BULLION, AND GOLD & SILVER BRITISH COIN HELD BY THE BANK.

U						, ,	AND	J GOLI		DIT DITTID.	n oom n	and by			0
						GOLD	BULI	LION.					BRITISH	COIN.	TOTAL BULLION.
Week endin 191	ing, 916.	Bar. f.	Light Coin & Guineas.	French Coin.	Japanese Bussian Coin.	American Coin.	German	n Coin. 1 £	Austrian Coin. £	Spanish Coin	American Goin at Ottawa £	£	Gold. £	Silver. £	f
January	5	35 898 691	± 9801	± 2964 598	ž.	± 570	1	9475	21129			•	12129 508	69928	51102560
0 0	12	13 800 000	5 456	2964 598		570		9475	21129		-	Schaside	11 358 013	88 4 58	51 301 834
	19	13 800 000	1 147	2964 598		570		9 475	21129		248 708	"	39491000	116 384	51 168 053
	26	37 498 512	80	2827 423		570	-	9475	21129		297 695	"	39 616 000 11 340 600 38 816 000	230383	52 224 567
February	. 2.	38 290 462	2 25	2827423		570		9475	21129		350138		10882815	304082	52 687 976
	9	39 646 854	4 25	2827423		570	0	9475	21129		350138		10 964 278 39 066 000	460 812	54 279 564
	16	40 253 254	132	2701 680		283	0	9475	21129		350138	~	10 963 800 38 8.91000	520 407	54 819 732
	23	41 134 719	g 62			283	0	9475	21129		350138	0	10 133 742	637056	54 987493
March	`	41926528	8 1392			1398	0	9475	21129		357467	-	10 360 058	7259999	56 109 692
	8	43 191 361				1398	0	9475	21 129		357467	"	9000 44b 40 531 000	789 201	56078359
	15	44 137866 13 800 000				206410	*	9475	21129		357467	"	6918401	837 683	55 127 725
	22	42143719	725	2569659	9 192085		0	9606	21129		357467	4	9631705	837801	55970 306
	29	43525144	0				0	9606	21129		357467		437304199	914587	56661364
april	5	44 210993		2938568	8 192085	206410		9606	21129		357467	"	7636762	892845	56466228
	12	45 934 176	0 "		+ 192085	206410		9606	21129		357467		7589843	981165	57922168
	19	47 138 120	363			9	9	9606	21 129		357467	"	6917327	995323	57 964 779
	26	49033989				-		9606	21129		357467	"	5975343	1000707	58 924 183
May	3	48904853	3 157	1583965	5 192085			qbob	21129		357467	7	5092385	1100 891	57468948
	10	50 539 454		1161009				9606	21129		357467		5724012 43086000	1151 398	59 362 727
	17	51 365 647						9606	21 129		357467	"	5875888	1258 111	60 093 847
	24	52159872		670075	5 192085		0	9606	21129		357467		5095247 43306000	1320141	60032286
	31	13 8 0 0 0 00		1			3	9606	21129				4281365	1350724	60214657
June	1	54 448 463	0 "					9606	21129				5053898 42996000	1424020	61 570 271
	14	50 600 634	0 "					9606	21129			"	5042503	1569298	61577700
-	21	50 747 242					t.	9606	21 129				5121839	1702364	61707696
	28	50 520 400		3478274	4 192085	206410		9606	21129				5149289	1802260	61 379 728

10

5

-

WEEKLY STATEMENT OF GOLD BULLION,

AND GOLD & SILVER BRITISH COIN HELD BY THE BANK.

						GOLD	BULLION.					BRITISH	COIN	
Week ending	no.					uon	BULLION.					DRITION	COIN.	TOTAL BULLION.
1916	0.	Bar.	Light Coin & Guineas.	French Coin.	Japansae Bussian Coin.	American Coin.	German Coin.	Austrian Coin.	Spanish Coin.			Gold.	Silver.	
		£	£	£	£	£	£	£	£	£	£	£	£	£
Juny	5	49 574 912	atacido 275	3386 824	192 085	206 410	qbob	21129			Cet ande	4959754	1970772	60 321 767
	12	48 422 333	" "	3158199	192085	206 410	дьоь	21129			"	5326732	2060406	59397368
	19	45347024	468	3021024	192085	206410	qbob	21 129				6117786	2035601	56951133
	zb	43995092	769	3021024	192085	206 410	9606	21129				6930616	1999280	56376011
august	2	42 831 542	. 191	3021024	192085	206410	qbob	21129				6 653 311	1948 530	54 884 434
U	9	43 157 737	" 797	4 521 024	192085	423	qьob	21129			"	6693019 40 606 000	1954987	28220807
	16	44 9 19 457	797	4621024	192085	4-23	9606	21129				6700965	1848285	57413771
	23		197	620 795	192085	423	qbob	21129				6716012	1873130	57146914
	30		" าฯๅ	621032	192085	423	qbob	21129				6763338	1774118	56197498
September	Ь	45974922	, " 938	621032	192085	423	qbob	21129			"	6778321 40356000	1743347	55341803
	13	45 188 90b		621032	192085	423	9606	21129			*	6955009 40256000	1706825	54 695 953
	20	43 411 214	, 938	2221 153	192085	423	qbob	21129				6972738	1750084	54 579 370
	127	44 270 235	<i>"</i> 938	3491		423	qbob					6984685	1782870	53552248
October	4	45 759 867		3491		423	9606				"	7031923	1824103	54 630 520
	**	46 74 5 909	1107	3491		423	9613			/		7074121	1861765	55696429
	18			3491		423	9616					37 299:65	1898053	56455151
.(25	47061455		3507		431	9624				14	7120993	1866349	56063466
Nove	1	47 298 573	1276	3507		43)	9 632					397 75 2 200	1917210	56363340
	8	13 8 0 0 000		3 507		523	9632					39 78 6000	1 887 123	56495231
	15	47356513	1314	3507		556	9632				0	37526 952	1929947	56476421
	22	47 382 417	1314	3 507		263	9637					1190822 39506000	1819773	56408033
	29	42080174		3 507		563	9634				"	7203792	1744052	56043042 -
Decem	b	46715 566	"	3507		263	9 637				- 0	7518831	1693262	55942900
	13	45931195	"	3507		563	9646				-	3 20 b 000	1625951	55105924
	20	45259406	1	3507		563	9 646				1	7597882 38950000		54 347 800
	27	11		3507		590	9646					7 614 617	1 445325	54304915

14 10

7

. 9

WEEKLY STATEMENT OF GOLD BOUGHT, SOLD AND COINED.

Week endin 191	-	Light Gold & Guineas.	Bars.	Foreign Coin.	Total Gold Bought,	Sold.	Coined.	Week end 19	ling, 916.	Light Gold & Guineas.	Bars.	Foreign Coin.	Total Gold Bought.	Sold.	Coined.
January	5	2.	0 893150		893.170	2 5 3 1		July	5		1056227		1056 227	* 2093165	+ 2000 Bars (S. africa) set
	12		1174808		1174 808	222 569			12	193	5854078		5854 271	* 1 235 282	to 2000" Bar gold Sth aside as lecunty for Bk Hance adu 5000" Bard SA schanged for 5000" Bard SA schanged for
	19	8	0 651 114	248 708	899 902	389			19	-	* 5737284		5737 284	* 8149768	to 1000 the for Bir Hance ado as Lewisty for Bir Hance ado 5000" Bard S. A. Grennyrd for 3000" Bard S. A. Grennyrd for Bard Hance a annue Bard Hance a annue 4 3500 Bard S. Wassed Ja Bardy & Bard adonue
2	26	163	2 987123	48 987	1036 272	1137 564	* 1000" Exchanged for Jord from & rance) % An Haly and "		26	301	4402509		4 40 2 8 10	5000 441	754000
february	2	10		52 443	880 592	36094		august	2	28	842387		842 415	2005937	aride Ja BK of Haly advance.
	9		1363293		1363293	6901	-		9		*	1500000	4241486	2621278	2 Bars (& aprico, released
	16	10-	1	288	640941	159 890			16	-	1 872126	100000	* 1972126		Ja Bank of trance advance
March	23	Profit 12	1 7316	14007	913723	32553		0	23.		8193840	709	8194 549	8501298	In 13h of France advance. 100° Bass (Sapia) Ulrased 100° Bass (Sapia) Ulrased 150° Jacob Charles Vileased 50° Jacob Charles Care
man	8	1200		- 128	987659			Leptsmi	30 6	Profik 7 134	4 610 168 4 021 5060 588	237	4 610 405 4 028 5060 722	×	x to 00" Naid SA fria) set as ide
	15		646 505	205 012	851 517	P8 288	Bass (S Oferia) * Exchanges for Low 1/a	/	13	-	722981		722 981	1508997	+ 2400" Bars (Safrica) released
	22	38	5 1111059	192676	1304120	14961	Bk of Stary adus		20		* 3405954	1600121	\$ 5000 075	5183 64b	Ja Bank of Half advance 4. + 3000 Bars (& africa) uland 1. + Ja Bank I staty acto ance 4 + 500 Thats & advance arche for Bars of the Jaly accounce
	29		881425	1003624	1885049	103271	Waste Pyx P. che.	10	27		3831298		3831298	4903153	\$7500 Tride to 184 Jaly adwance
april	5	2	18 918 411 Gardage 4		918 439	738465		October	4	169	989632		989 801		
	12		1931751		1931751	517216			"		986042	1	986049		
	19	13	1214366		1214 366	513 397			18		699387	3	697390		Bary & africo, at ande Ja Bank of Italy advance
May	26		*		1896004	* 3751 772	Gehange Bars (S. ofrica) 3000". fre Bars (Jeance) of Bk Stacy Advance	Nov:	25	169	137 118	32	137295	500000	do do
	10		* 583b549				Exchange Bars (Safrica) 4000 for Bars (France) To Bk Staly Gidgance	01000	8		×	1600 092			* \$ 1400000 Bars (Ja) and * to bos 00 Finite Com retensed to Barch of Unity advance
	17	q	17 * 4827925	610	4828 632	* 4356101	Exchange Bass S. africa 4000 for Bass (France) Ja D& Hary Rave		15		938631	33	938 664		* Set ande (Baro & africa) % Bh of Italy acuance
	24	Profit	797693		797 693	140 643			22		\$ 5025904	. 12	5025916	5000000	t3900" Bans (Safrica)
1	31		84 * 520.3738	175	5204433	* 4240764	\$ 500 Daws (Saprica) selected of Bank of Stary aavance	-	29		4697760		4697 760	.×.	* 1500" Bar (Safura) set
Since	7	17	3 * 1951813	713	1952 699		of a Baute of Lealy adu "	Decem	Ь	50	1135389			**	
	14		* 5452171	3950 000			Actinia 2350 Breach Court 4050 Bars Saplica + Eschange 1000 Bars Sapries for French Courts Bk Healf Can		13		715629	9	715638	1500 000 50 000	
-	21		4946608		*		Klooo Bans 3000 Amel Safina Licania y 500" Amel Safina) de ande fa Ste Star (Raudance is \$ 1000" Bars (Safier)		20		878211		878211	*1 500000	* #
	28	17	3 × 1776157 21 8146 21 52174 068		57 881 089	2 2 31 624	ulcaren to Bk Stalf a doon to	•	27		970460	27	970487	1000 000	N
			-				elvan I	- AL							

10

WEEKLY STATEMENT OF GOLD BOUGHT, SOLD AND COINED.

11

Weekly Imports of Gold and Silver Bullion

and Coin, taken from Custom House Returns.

																_	unu	00000		.,											
1916.							1	IMPO	RTEI	D.						T					IMPO	ORTEI	D.					TOTAL I	MPORTS.		
Week ending	So	Africa uth.	Wes	t. U	Jnited 8	States.	Cana	ıda.	Mexi West	ico and Indies.	South America.	Belgiu Holland, Scandina	, and	Fra	nce.	T	Germ	any.	Egy	pt.	Indi China,	ia, , &c.	Austral New Z	ia and ealand.		Other C	ountries.	GOLD.	SILVER.		cceived at Bank.
	Gold.	Silver. G	old.	Silver.	Gold.	Silver.	Gold.	Silver.	Gold.	Silver.	Gold. Silver.	1		Gold.	Silver		Gold.	Silver.	Gold.	Silver.	Gold.	Silver.	Gold.	Silver.	Gold.	Silver.	Principally from			Bullion.	Sovereigns.
January.	5 490		50			194	-	21							Ь			•		1	212					3		763	225	894	
U V	12 494	-		16		136		10											4		200				1	2		699	164	1174	
	19 790	7	23					10	10		21				2				4-	1	200				5	5 1	-	1062	1.4	900	
	26 621					346		13		- 1					-	-					200				2	2		842	362		1000
February	2	1	51			229		42		-	16				5			-	13			41				3		80	320		
	9 02	9		20		242		9			17					-A	-							٩	1	4		bzb		1363 642	250
	16 23 540		59	20	107	٦ 33		30			6				12						14					'2		· 31 722	59 64	914	
March	1	1	- 1		1	430					3				1	-												403	.431	987	1000
	8		38			268		23	17	,	45				3													640	295	1265	
	15			h							15					-1			5	2	14					3		34	5	852	
	22	_	-		155	319		60			8				2	-							4		2	- 3		169	384	1303	4145
0, 1	29		_					75	-		25														20	3		45	78	1889	-
april	5		5	40		310		8		-		-			13		:	4										5	371	918	
	12					156		17			32				4				_		5				1	3		38	180	1931	
	19		-			66		63	>						15				3			_				١		3	145	1214	
May	26		2	26		95		120		*	49				-						10	-				3		10	124	189b 3080	
way	3		2		1	150		10							,										1	3		27	461		
	17					104		33	-		-				27				16	,	11								165		
	24					129		33	3		3			-					5							2		8		798	
	31					288				*									5	- 6					1	2		6		5204	
June	7		3			304	- 11	101	Ь	1 1					20	0			11	4					2	. 12	-	17	1.	1952	
0	4	-				205	-	3:		-	28										9				1	1		68	239		
	21								0 1	0					3	-				8	7			4				17	55	4946	
	28	3	231	102	1201	5140		20		2 3	298			1	121	-			3			-7			20	28		3	467	1.776	.6395
	581					5140		801	0 0							a designed	3		80	27	882	48	4	13	39	96		0.1.	5 1	01010	
			-																	-											
											1						-													-	
- Section -															-											1					

100

and Coin, taken from Custom House Returns. Weekly Imports of Gold and Silver Bullion IMPORTED. 1916. IMPORTED. Australia and New Zealand. India, China, &c. Belgium, Holland, and Scandinavia. Africa Week ending Mexico and West Indies. Egypt. Germany. United States. Canada. South France. . South. West. America. Gold. Silver. Principally from Gold. Silver. Gold. Silver. Gold. Silver. Gold. Silver Be forward. July 13 80 27 882 48 4 3583 231 102 1201 5140 808 52 3 298 1 121 40 5 29 2 1 25 2 3 15 78 6 12 439 27 24 19 198 100 168 18 49 28 Publication 26 245 100 discentined

13

39

3

Other Countries.

96

			14
TOTAL I	MPORTS.		
Gold.	SILVER.		ceived at Bank.
		Bullion.	Sovereigns.
6371	6359	57878	6395
27	72	1056	
24	572	5855	
298	235	728	
373	3	4402	

	-
	-
	1
_	

Weekly Exports of Gold and Silver Bullion

150 10

and Coin, taken from Custom House Returns.

1916.			Africa		Un	ited St	ates.	South (excep and	Amen ot Bra Mexic	rica zil) eo.		Brazil.			France		Belgi and	ium, H Scandi	olland, navia.	G	erman	у.	7	Furkey			Egypt.	
Week ending		Go	old.	Silver.	Go	old.	Silver	Gol	d.	Silver.	Go	old.	Silver.	Go	ld.	Silver.	Go	old.	Silver.	Go	ld.	Silver.	Go	ld.	Silver.	Gol	ld.	Silver.
	-	Bullion.	British Coin.		Bullion.	British Coin.		Bullion.	British Coin.	-	Bullion.	British Coin.		Bullion.	British Coin.		Bullion.	British Coin.	1 A. 27	ullion.	British Coin.			Dritich	0.000		n	
Januar	1, 5	-	10			453										2	1	284	3						-			
0	12			8	447	409			100	2						93		226	-									
	19		T.		190											51		396	1									4
	zh			23		1072			25							71	71	939	2									
Februar	4 2					1			25	20						35		258										
	9			13		118										109	31	408										13
	16	1		36		24			155							56	101	219	5									22
	23					103				e						ЬЬ	29	281	3									
March	1			b						-					2	124	1	201		-	-	-						Ь
	8			25	-	10			125							ЬЬ		375	9									3
-	15	-		6	,	bb	2		52			-		-		66	70	637	61	17					-			11
	22	2							200	10						14	35	69	3	1.							-	_
	29					78	3		100							ы	141	150	51	-								13
aful	5	-				48					-					22	175	50	45									1
V	12	2				50	5		25	-				14		119	200	125	96									8
	19			3		40	>		125	20			-			41	465	147	12									
	21	>		23		3!	5		175				_					zob	7			-						10
May	3	5		2	-	4	-		150		-		-			140	97	100	3									10
	1-	>		2:	3	80	0									101	870	zł	9								-	
	1-	1				3.	0			40	5					-	515	30	75									
	2.			11	0			-	50					-		83	138	3	10									7
	3	1							64	- 5	-		-	-	-		48	•	3									
Jun	e -	1		28		3 :	5		32	531		-				57	184	-	5									
0	14	-		30		10	1.	1	60							20	32	1	17			-						
1.000	2	•		5	-		1		150	>		-		-		117	138	8	3									4
	2	8		30	1	50	7		50							51	230	>	17		-							
-			1 10	30	067	8344	4		1956	012	8					1292	437:	3 5127	460									112
														1					-									

17											W	eekly	Expo	rts oj	f Gol	d and	l Silve	er Bu	llion		and	Coi	n, tai	ken f	rom	Custor	m Ho	use .	Ret
1916.			Africa	k.	Ur	nited St	tates.	(exc	th Ame cept Br d Mexi	azil)		Brazi	1.		Franc	e.	Belg and	ium, H Scand	Iolland, inavia.		Ge	rmany			Turkey			Egypt.	
Week ending		Go Bullion,	old. British Coin.	Silver		old. Britisl	Silver		old. Britisl	Silver	•	old. Britisł	Silver.		old. Britisk	Silver.		old.	Silver.		Gold		Silver.	- 1		Silver.	Gol		Silv
134 forward	5	buillon,		300				Bullion	British Coin. 1956 250	128	Bullion	British Coin.		Bullion	com.		4373			Bu	llion. I	British Coin.		Bullion.	British Coin.		Bullion.	British Coin.	***
0	12			20		505		-	160			-				10	229		4										
	19 26			50		1					•			_ P	.1.	92 51	138 92		2			L.		.t.					
											L			_ //	uv				r i		0	ue	car	m	m	no	-		
																				-									
																				-	_								
					-						-																		
							-																						
																	1.000										1		
																				-									
																				-									
																			1 1 1 1 2										

turns.

-		India.		A C	ustrala hina, 8	sia, cc.	Othe	r Coun	tries.	To	otal.
	Go Bullion.	1 - 1		Go Bullion.		Silver.	Go Bullion.		Silver.	Gold.	Silver.
3	241		1028						216	3225	3926
~	2	1				15			1	896	64 342 364
	2	1	108			29	_		. 61	14-8	342
	١		173						93	93	364
		0.									
									-		
						-			_		
						-					
				-							
								-			
				-							*
							1				
					-						

SECURITIES PURCHASED.

Date.		Description.	Nominal.	Price per Cent.	Rate of Interest.	Amount paid.	Date.	Description.	Nominal.	Price per Cent.	Rate of Interest.	Amount received.
Iqib January	3	Trasury Bills, due 3 February 1916	3 000 000	Discound	41/2	3000000	1916 Jan 3	Tracury Bills	14.000.000	Repaid	4/2	14000000
-	5	Italian Treasury Bills, due 19. 12.16	920000	7	4	120000	0	Egyptian Irrigation Toust Certs	2400	, "	4-	2400
	Ь	Thaswry Bills, due 11. 3.16	18000		5	18 000		Timaru Harbour Bouds	700	-	5	700
9		do + 24.6.16	10 000		-	10 000		Quebec 4/2 Bondo 1880	400	"	4/2	400
	7	do " 8 1/22" Marchigib	9.0000000		+	9000000		Danich Bouds 1894	2778	58/2	3	1623
-	15	Italian Trasury Bills, duer 12.16	1240000		4/2	1240000		transvaal 3% Stock 1958	32830	86	"	28234
		Furch Frasury Bills, due 15. 117			53/4	1912 000		Trasury Bells due 31. 1. 16	10.000.000	Discount	412	10 0 0 0 0 000
-		Russian Tracury Bills, due 15.16			4/2	3000		Guaranteed Stock	687	651/2	23/4	450
		Roumanian Trasury Bells. 19.1016			Y	250 000		do	70	71/2	3	50
		Aussian do 1.5.16				2000		Letropolitan Stock	32		272	23
	31	Treasury Bills 8.3.16	1.000,000		5	1000000		London County Stock	40	751/4	3	30
		Russian heasing Bills 1.5.16	20.000		4/2	20000		New galand Stock	4	83/4	31/2	4
	2	Italian do 14.12.16				2080000		Do	14	"	"	12
						/	11	meethyr Lydfil School Board	20	Repard	31/4	20
	-						12	Canadian bother parabeb Ilts	4000	884	4	3521
							6	Casenham lerban Destrictlound	95	Repaid	31/4	9.5
-								Canada Bouds	20.000	95/2	33/4	19074
		and the second						French Jocasury Bills	245000	Repard	5	245000
							5	Local Loans	767	78/4	3	boo
								London Chatham Doors och Sthe	5000			3000
							1	London County Stock	449	89	31/2	400
						/		bar Stork 4/2, 925/45	118		41/2	115
								Corp "of houdon set Itte 1927/57	4176			2704
								- Canada Bouds	10.000		33/4	9512
								Province of Saskatchewan sebs	49500		4	40160
								Caoersham broan District Council		Repaid		93
								Canada Bouds	20000		33/4	19024
							20	Canadian bothen Ry hear beb Sthe				30.81
			2.5					Bininghan Canal Now y Sep Seb	4100			3291
					/			Greek Trasury Bills	10 000	Repaid	4	10 000
	-		-		/			Treasury Pulls	1.000.000		4/2	1000000
-					/			Carradian N. Ry buard Delith		88/4		4 841
			-					BelfrerSchool Board		Refrard	1	31
								borfr. Shunden Debette 1927/57				2488
						19255000		- y o (25400976
	-					19 235 000						
				100000								
											A	

MA MA

SECURITIES SOLD, OR PAID OFF.

21	SECURITIES PU	URCHASED.				SECURITIES SOLD, OR PAID OFF. 22	2
Date.	Description.	Nominal.	Price per Cent.	Rate of Interest.	Amount paid.	Date. Description. Nominal. Price per Cent. Rate of Interest. Amount received.	
1916 February 3 1 10	Description. Bronget forward Praning Bills (Sundry dates) Rumanian hearing Bills in one Praning Bills 26.216 Praning Bills 26.216	3000.000 250.000 1.000.000 10.000.000 250.000	Dise 	Rate of Interest.	19 25 5 0,00 3 000 000 10 00 000 250 000 4 10 000	1914 Brought forward Jeliz 2 bit, of Binnuchamblergap 3 tendenbaunte flech twannetwalker 1 tendenbaunte flech twannetwalker 1 tendenbaunte flech 1 tendenbaute flech	38 b4 440 200 800 140 200 800 140 200 800 140 200 800 140 200 800 140 200 800 140 200 800 140 200 800 140 200 800 140 200 800 140 100 100 100 100 100 100 1
	1				34171000		

SECURITIES SOLD, OR PAID OFF.

Price Rate of Interest. Date. Description. Nominal. Amount paid. Description. Date. 22 Russian frasury Bills, 21/2/17 450.000 Dise 1 Treasury Bills 1 Sept. 1916 3.279.000 Br Forward 1916 34171000 1916 Febry 18 NewfoundlandBds. 190 Febry 6 450000 Mar 19 French hearing Bills 5 3 279000 22 beylow Stk. 1940 Sundry Dates 5.000.000 4/2/5 5000000 4 •• New Jealand Sth. 1943/ 23 beylow Stock 1940 New Jealand Str. 1943/ 24 homestouservancy beylow Stock 1940 25 Canadran N. Rly & Deb. St Newfoundland Ronds. Egyptian Unified Bonds 26 Treasury Bills. 28 Worthing borhorate Queensland Stk 1950/bape forod the 1910/36 Danish Bands 1894 29 beylandthe 1940 , Sydney bity Debs 19,9 Mar dreensland Sthigsoppo Currese 4/2% hoan J, 1898 Jeb 29 Treasury Bills Mar 2 Bristal Enfranction Audenbaunty Stock Metropolitanflock Metropolitan Water B Stee 4 maryny Bills Danish Bunds 1894 L Treasury Bills 7 Egyption Unified Bon 42900000

23

SECURITIES SOLD, OR PAID OFF.

2				
	Nominal.	Price per Cent.	Rate of Interest.	
				39591737
47	10.000	bala	3	6212
0,10/1/17	39000	0	5%	39000
. 7/.1	3 5 0 0 0		3	23493
/63		80%	4	2800
	30000		3	20137
163	6000		4	4800
	333	Repard	3/2	333
	10000		3	6712
tock	2000	8.8/4	4	1760
1947	4800	b2/2	3	2994
2	10000	78	4	7793
	1448.000		5	1448000
ion	1467		3/8	1-467
70	5000		3/2	3493
Sth	10000		4	8437
	15000		3	10124
	(Pt 24000) 556		•	10164
				325
	(Bal 124.000)	67/2		6005
	8200	96	4	7861
	2000	0 .	3/2	1397
		andoff		boo
	1,625,000		5	1625000
	4.000,000			4000000
		Repard	3/4	480
		75/4	3	700
-		71/2	2/2	40
ck	3.000,000	h	3 5	3000000
		58/4	3	3000000
	2.000.000	0	5	2000000
-	2.000.000			2000000
ids		77/2	4	5 807
	1.000	IP-		53839329
	2			
		A CONTRACTOR OF		

25 SECURITIES PURCHASED. 1 Price Rate of Date. Description. Description. Nominal. Amount paid. Date. per Cent. Interest. 8 Treading Wills, duesunder dales 6 217,000 Dise. 4/2-5 7 Stohnstopher Neris Debs. 8 hearing Bills 1916 1916 42900000 March 6217000 Mar. · 11 June 1916 2000000 2000000 20 Russanheasney Bills, 2 aug 1916 50000 Russian heasury Bills, 2 412 500000 .. 10 Reading Bors (late bavershar 10 Traning Bills Egyfrian Unified Bands 11 hasny Bills due 1 ay 13 Egyptian Unified Bind Landen Chatham Dover Rly 14 Romanan hearing Bill Russian do A do Danish Bondo 1894 15 French Treasury Bills New Jealand Stk. 1943/63 16 Damsh Bends 1894 18 Russian hearing Bells due New Jealand Stk. 1923/03 20 Epifitian Unified Bon Danish Bands 1894 Rowley Regis School Boa 21 bafrest Josed Hope Stk. 1936 Daniel Ronde 1894 Coversham UD.C. 22 Queensland Stho 1943 New Jealand Stk Burnyham lanal Nov. Del 23 Russian Treasury Bills due Newlouth Wales Ithe 1930, New Zealandelth 1940. 1943/63 Queensland Stk. 1950/24 51617000

	1	11		-
	Nominal.	Price per Cent.	Rate of Interest.	Amount received.
				53839329
1.1929	8000	91	4/2	7270
	217000	0.	5	217000
21/2/17	20.000		4/2	20000
muse)		Refrard	3/4	95
	54.000		5	54000
	2.000		4	1549
_	85.000	Paidoff	4/2	85000
	1,861.000	o/a Bks. Bgs.	"	1861000
6	2.000	77/2	4	1549
, Debilt	6.000	+ Que Int	3	3029
014/10/1	02.250.000	Disc.	4/2	2250000
1/5/16	313.000			313000
6/1/16	8,000,000		15.	800000
		58/4	3	808
15/0/17	1000	lises 8	54	1 000
	15000		4	11868-
	2778	28	3	1 609
	2778	10	**	1609
2 any ib	5500000	Dise.	4/2	5500000
	5000		4	4000
ids	15000	7-1/4		11578
	6111	58	3	3 540
rd	31	Refrond		31
	15,000	813/5 x.d.	4	12243
	1778	58	3	4506
-	144	lepaid	34	144
	5000	70	32	3493
	10.000	72		7187
Ith	5.300	tbb:13:4	4	3580
ezangib	10.500.000	Dice	4/2	10 500 000
150	10000	693	32	6962
	5000	72		3593
	5000	798	4	3950
٥	5000	695	32	3468
				82737990

27 SECURITIES PURCHASED. Date. Price Rate of per Cent. Interest. Description. Nominal. Amount paid. Date. Description. 27 Rouman Bells, due 14/10/16 250.000 Arse. igib 617000 1916 Brought forward 20000 Mar 24 Egyptian Minfred Brus 27 Do 51617000 March 4/2 Jasmaman Stk. 1920/40 N.S. Wales 1930/50 Stk. Queensland 1945 . D° 1950/70 . New Jealand 1940 Herthy Indfil School Bro 28 Canadian Nontano Rly De N. Jealand Stk. Queensland Stk. 1945 N.S. Wales ltk 1930/50 Jasmaman Stk. 1920/20 29 French hearing Bells, due 15 Manutius Debs 1920 Jamaria Sth. 1934 New Jealand lth Newsberth Wales Stk. 1930/5 go Do 30 9 Rayptian Unified Bands Queensland Sthe 1945 N Jealand Slk Jasmannan Slk Russian hearing Bills, 20 Italian do 190 do 78e 19do 116 20 do 31 A do 15. Funch do 15} Newsmith Wales Ithe 1930/ New Jealand Stk. Egyptian Unified Bands 51867000

	1	-		1
	Nominal.	Price per Cent.	Rate of Interest.	A mount received.
				82737990
ds	10000	774	4	7718
	5000		.,	3 8 5 9
	10000	704	32	7062
	45000 10.000	7034	.,	38318
	35.500	704		24893
	25.000	bgz		17343
	40.000	72		28749
ard		Refinid	34	578
h Sthe	10,000	67	32	6687
	10000	72		7187
	10,000	704		7012
	(Pt 45.000)	70		27950
	(+ 35.000) (+ 35.000)	71		7100
71/17	50.000	Dise 58	54	50000
	300	1002	42	301
	25000	82	4	20 468
	10000	724	32	7212
-0	40.000	70		27949
	(pt 50.000) (bal 50.000)			6 9 8 8
	(\$ 25.000)			10480
-	5.000	774	4	3859
	5.000	704	32	3506
	5000	72-4		3606
	25.000	71	v	17705
ing 1916		Dise.	42	7000000
	8360000		••	8360000
ept	10000000			10000000
oct	6.280000			6280000
••••••	3.720,000			3720000
Nov	3.280.000			3280000
Jan 1917	10.000		28	10000
150	5.000	70	32	3493
	5.000	724	в	3606
0	15.000	77=	4	11 578
				121743197
				1.11

29 SECURITIES PURCHASED. Date. Price Rate of Interest. Description. Nominal. Amount paid. Description. Date. Brought forward 1 Tradury Bills 18/3/17 975.000 Dise 4 Dr Sundry dates 2500000 5 Dr do 5350000 6 Russian Trasury Bills 1/5/16 17000 7 Do 2/8/16 500000 april Brenght forward 51867000 1916 1 hearing Bills plantrisant UDC apl. 5 975000 2500000 French heasury Bills, .. 5350000 Chinese Bonds 1596 42 17000 3 Rowley Regis UD6. 2/8/16 500.000 -1 500000 Jamarca Stk 1934 Brench Treasury Bills, 4 Treasury Bello Metrofislitan Stk Amdenburnty Stk. N. Jealand Stk. D 1943/63 Newlanth Wales Uk. 193 5 Canadian N. Rly Ste Debilts Egyptian Unified Rouds aneensland the 1945 New Zealand the French Treasury Bills b socal hears the. doudenburnty Stk ducensland Strigers Verstareth Wales .. 1930/ Capeopered Hope .. 1916/ Egyptian Minified Bunds French Treasury Bills Russian 7 Cape of Lord Hope 1910/36 St Queensland Itk. 1950/20 New South Wales Utk 1930/2 New Jealand Stk. 1940 61209000

	- 11			
	Nominal.	Price per Cent	Rate of Interest	
	-			121743197
	975000	Ause.	4/2	975000
		Repaid		188
15/1/1-			58	15000
.,		Paid off	5	1300
		Repaid		g b z
	16.000		4	13099
15/1/17	10.000		58	10000
	2.500.000	Pardoff	42	2500000
		フリン	セン	21
	31	754	3	24
	10,000	724	32	7212
	2.000	798	4	1580
	2.000			1580
30/50	(Balance 45-)	70	32	3493
	10000			6988
	28500	824	4	23382
Q	5000	77	" 上	3865
	6000	704	32	4207
1,	12000	724		8655
15/1/17	60000	Dise	58	00 000
	767	784	3	600
	449	89	32	400
1	4000	704	32	2805
150	39000	70		27250
	20.000	17 3	4	16324
15/1/17	5000	Dise.	58	7731
21/2/17	10000	nise.	28 42	5000
th.	5.000	813	4	10000
	2.500	692	32	4081
150	10.000	70		1734 6987
	25.000	724		18031
	(Pt \$ 24.343'%)			3 6 0 6
	(1- 124 343'%)			125484304

31 SECURITIES PURCHASED. Date. Price Rate of Interest. Price Description. Nominal. Amount paid. Description. Date. Brought forward 1916 Brenght forward April 7 French hearing Bills, 13 8 Roumanian hearing Bills Russian do Italian do 1916 61209000 Boston School Board 10 Jamarca Stock New Jealand " Queensland " 1945 11 Russian hearingBills Queensland Stk. 194 New Jealand Stk. New South Wales Itk. 193 12 Irlanny Bills due Sunde Cafreof Good Asped the 1916 St Georges (Bristol) Schoold 13 Canadran N. Ontario Rly & Versouth Wales Stk. 1930 Queensland . 1945 14 Russian Treasury Bills 2 Nerodauth Wales Stk. 1930 Paystian Unified Bonds 15 Russian heating Pills 2 17 Egyptian Unified Bon New South Walls Stk. 1930 Jamarco Stk. 1934 Ducensland Stk. 1945 18 Canadran N. Cutario Rey & D. 15 A 61209000

			0	1
	Nominal.	Price per Cent.	Rate of Interest	
				1051012
-1.1		6	. 9 .	125484 304
15/1/17			516+3	
	50.000		58	
	250.000		42	
	17.000			17000
2/8/16	500.000			500000
15/1,16	4.720,000			4720000
14/12/14	7.000.000			7000000
	54	Refrand	34	54
	5.000	82	4	4093
			32	13951
	(Bal \$24343: 15/4) 10,000	704	p	7012
21/2/17	1.000	0	4支	1000
+5	3.000		312	
		724		36
30/50	20.000	-		13974
•	5.000	2	4	3865
hy Aates	5.000.000	· ·	5	5000000
/36	3500	2	4	2857
Toard	192	Repaid	3-4	192
	21950	67	312	14707
150	(# 25.000) 5000	703	,,	
-	11000	102	"	3518
21/2/17	21.000	40.	42	7741
				21000
0/50	1 Pt t5:000 5000	702	32	1408
		778	4	3865
1/2/17	17.000	Aise 3/2	4/2	17000
rds	10.000	77%	4	7731
0/50	25,000	702	32	17593
	5000	824	4	4106
	13.000	702	32	9148
004	14.300		11	10063
eb. Stk	5.000	67		3341
	(Bal 25.000)			2001.
	(Pt 25.000)			12563
	. 23.000)			143221234

33 SECURITIES PURCHASED. Price Rate of Date. Price Rate of Description. Amount received. Nominal. Description. Nominal. Amount paid. Date. per Cent. Interest. per Cent. Interest. Brought forward Broughtforward 1916 61209000 143221234 1916 9 heading Bills, May april 18 Unterhan School Board 30/9/16 10.000 Disc. 5 5 Repard 34 10000 French Treasury Bills, 8/5/17 2000.000 20 French TreasuryBills, 15/1/17 75.000 Dise 532 6 75000 2000000 25 Remuell School Board 34 190 Repard 190 Newbuilt Wales ltk. 1930/5-5 5000 702 3518 32 10556 15000 Canadian N. Ontariskly, Deb 1th 2.648 b7 \$25.000) 5000 772 1775 1. 27 Egyptian Unified Bonds 28 D 3872 4 5000 3871 8 5000 3872 .. Kussian Treasury Bells, 21/2/17 May 42 2.000 Aise 2000 100.000 100000 French heasnery Bells : 57.17 Amerfool borfin Mortgage 3 Manurcheshire Debs 5/2+/32 125.000 125000 25.000 Repaid 32 25000 3 1000 1000 Ultcham S. B 34 29 29 .. Merthy Lydpe S.B. bity Bonds 20 " 20 32 5000 5000 " 5 Iransvaal Sth. 1923/53 3 341 88 300 hocal hoans Stk 784 27 21 Newsouth Wales Stk. 1930/50 704 ろう 3531 5000 doudant sunty Stk. 65 89 28 Egyption Munfred Bondo 764 3809 5000 4 French heasury Bills 15/17 105000 Ane 5/2+/32 105000 8 Newlanth Wales Stk. 1930/50 5000 70% 3/2 3 5 3 1 Canadran N. Ontario Rhy & Del Ut 3.602 2370 67 10.000 67% 6720 67/2 14.883 10033 9 ducensland Atk. 1950/70 6.000 692 4162 & Niferra Sth. 1930/55 11.000 68 7466 Jamaica tk. (P. 30.000) 824 30.000) 31 4 8 2 2 5 New South Hales Lth. 1930/50 5.000 70% 3/2 3531 hearny Bills, due 20/0/10 4/32 10000 Arse. 10000 10 Southern Nijeria Stk. 1930/55 32 2.500 68 1670 63219.00 143752369

35 Price Rate of per Cent. Interest. Description. Date. Description. Nominal. Amount paid. Date. iqib May 15 French Trasury Bills, 15/5/17 4.000.000 Dise May 10 Jamaica Stk May 10 Jamaica Stk New South Wales Stk. 19: Queen sland Stk. 1950/10 63219000 6 4000000 New Jealand Stk. 1943/ 11 Salgeria Sthe 1930/55 Cafeof & vodkafielth. 191 Jew South Wales Sth. 19 Canadian N. Ontario Rly 4 12 Newlanth Wales Sthing: Do New Jealand Sthing 43/0 Reyptian Unified Bon 15 S. Hyeria Ette 1930/55 Cafred Easd Hofre Stk 1916/3 New South Wales Sth. 19 New Jealand Sth. 1943, Queensland Stk 1950/barradian N. Ontaris Rly Deb 16 New Jealand Stk 1943/ barradian V. Rly. Deb Sthe Worthing Corporation 18 Mitcham School Board New Jealand Dels 1923 19 Stk 1943/ 67219000

SECURITIES SOLD, OR PAID OFF.

	Nominal.	Price per Cent.	Rate of Interest.	Amount received.
				143752369
	. 20000	821/4	4	16412
30/50	(Pr. 30.000)	70%	3/2	3 5 3 8
	(P. 35.000) 3.000	69/2	1	2081
63	12.000	79%	4	9480
	10.000		}	11856
	20.000	794		15824.
	2.000	68	3/2	1357
16/20	5.000	813/4	4	4081
130/50	20.000	70%	3/2	14187
A. Rel Lt	(Bal 7.000)	してき		1413
	(Pal 7.000) 4.233 (P. 5.000)	- 13	4	2853
30/50	5000	70%		3462
	10.000	71%	-	7125
	(Pt 40.000)	70%		7062
63	5.000	79/4	4	3956
rds	10.000	76/2		7643
	50.000	76%	•	38155
	9.500	ps	3/2	6448
36	22.000	813/4	4	17958
130/50	(Bal 40.000)	7'	3/2	21262
	(123879:5:8)	71/8	-	3562
103	18,000	79/4	4	14241
70	4.000	69/2	3/2	2775.
le.Ith	34 441	67/2	**	23075
63	(Bal. 20.000	797	4	7912
	5.000		•,	3956
	(Bal 10 000)	672	32	1003
	5.000	674		3379
	(Pt 5000)			703
	119	Repaid	3	119
d	19		34	19
3	10.000	913/4	4	9162
163	10.000	792		1912
				144026340
			8	

Price Rate of Interest. Date. Description. Description. Nominal. Amount paid. Date. Brought forward May 'g Eastern Lelegraph Del l New South Wales Sth. 1916 67219000 New Jealand Debs. 19 Queke gity Dels. 1918 New Jealand Stk. 1943 20 barradran N. antaristy " 22 Loyhtian Unfred Bon New Jealand Dels. 1923 Provence of Quebec Bands New Jealand Stk 1923/ S. Syena Stk. 1930/55 balle of Good Hope Stk. 191 Queensland Ith. 1950/ 23 Canadian NOntario Rly D S. Nyinadtk. 1930/55 N. Zealand Stk. 1923/63 Ryptian Minfred Bond S. Pastern Rly Perp. Deb & 24 French Treasury Buts due New Zealand Olls 1923 Jamaica Stock 1934 Trinidad crock 1917/42 New Zealand Stock 1943/1 Queensland Clock 1950/4 25 N. Castern Rly Pref Sto 67219000

37

SECURITIES SOLD, OR PAID OFF.

				1
	Nominal.	Price per Cent.	Rate of Interest.	Amount received.
				144026340
lth	1.000	76/2	4	763
1930/50			32	13451
23	5.000	914	4	4455
	000	994	42	594
3/63	12,500	7 5 792	4	9915
Beblik	10 - 579	672	32	390.
ids	12.500	フレシュ	4	7643
3	100.000	915		91625
1919	1640		42	1613
,3	27500	792	4	21827
	(pt 50.000) (pt 9.000) (pt 9.000) 7.500	797		33615:
	(pt 4000)	792	-	3168
	7.500	68	32	5090
16/36	64.790		4	52965
	10.000	814		8162
	(Bal 24500) (Bal 24500) (pt/b2500)	1 3-	 	2040
4-	(pt 13.000	697	32	9068
Deb.Mk	(Bal 5.000)	673		2285
	10.000			6758
	10.000			6787
	(Bal 9000) 5.000	792	4	3975
	5.000	フレデ	"L	3828
ltk	4700	67-2-	32	50b1.
	1 6.000			10733
= 15: 1.17	2000	Disc		2000
	136300	914	4	124 884
	(M \$ 25000)		"	2062'
,	(p1 2500)	80		2000.
63	5000	192 695	, 312	3968
70	49500 (Balf 62500) 5000	698		34 385
		76%	4	3475
- 1-	29500		4	22 567
och	10.000	772		1730.
				144535222
			10	

Price Rate of Date. Description. Description. Nominal. Amount paid. Date. per Cent. Interest. Brought forward May 25 Jamarca Itts 1934 1916 67219000 Irinid ad Stk. 1943/63 N. Jealand Stk. 1943/63 26 Ander N. Western Rlyh N Eastern Rly Pref ltk. Egyptian Unified Bon Preference & Nigeria Stk. 1930,55 & andstralia Bonds 192 Jamaica Stk. 1934 27 d. N. W. Rly Prefitte 19 Barry Rly Cours Deb Eastern Delegrafil b. Ut. 29 Hen Jealand Ith 1943/6 Jamaica Stke 1934 30 New Jealand Stk. 1943/ 8. Niferialth 1930/55 31 new gealand stock 1943/6 (1=+ to do Louthern Nigeria Stock 1930/5 June 1 French Treasury Bills, de Barry Rly Del Stk. L. N W. Rly Pref Stk. N. E. Rly Pref Stk. British Emana Debs. 188 New Jealand Stk 1943, 4 & Nigeria ltk 1930/55 Jamarca Stk. 1934 Do 2 67219000

39

SECURITIES SOLD, OR PAID OFF.

	#	-	-	
	Nominal.	Price per Cent.	Rate of Interest.	Amount received.
				144 53 5222
	22500	822	4	18531
	(Bal 25.000)		**	2062
	(1. 15.000)	80		19965
	(Ral 25.000) 10.000	792		7937
	45.000	25.0193		35686-
10,21/2/17	10.000	Disc.	42	10000
hef. 19-2	10.000	5 792	4	7 830
0	15.000	10 782		11795
rds	20.000	10 763	~	15305
	6.000	66	32	3956
	5000	98		3393
9	5.300	862	4	4 578
	(P 15.000) 10.000	822		4138
02	10.000	5.79		7855
		5. 59	3	5835
Del Sth	15.000	772	4	11595
3	5.000	795		3975
	(Pt 30201 (Pt 47.701) 10.000	822		24824
163	10.000	793		7950
	(P: 6.000)	684	32	3412
63	10000	798	4	7950
	5000	794	"	3981
(10000)	6200	79-8		5 181 .
55	(Bact 6000)	684	32	P82
15.1.17	5000	Disc	53+32	10000
	15.000	592	3	8902
	8.000	5 @ 80	4	6368
_	5.000	80		3990.
Ь	23400	90	*	21030
03	(Pt 15.000)	79*	32	11944
	(pr. 19.000)	68		6120
	(pr 47 701)	822 823 824	4	144844375
	(Pr 20.000)	024		8250
				144852620

41 SECURITIES PURCHASED. Price Rate of Date. Description. Description. Nominal. Amount paid. Date. per Cent. Interest. 3 heasing Bills, dre 30/9/16 1916 Braught forward June 2 New Jealand Stk. 1943/1 Do June 67219000 44 835.000 Drie. 835000 Canadian N. Ontario Rhy. Trindad Stk 1917/42 Surraherne Atte 1938 Newfoundland Stk. 19 3 Couption Unified Bar Treasury Bills due 4 5 North Eastern Rly Prefs N. Jualand Stk. 1943/03 Carladian N. Rly Std Deb. Surra heavelthe 1938/63 S. Nigeria Stk. 1930/55 Inilidad Stk. 1919/42 Metropolitanstk d. b. b. Stk Janariastk. 1934 Iranwaal Stk 1923/53 6 North Lastern Ry Pref. Surra disne ltk. 1938/05 Canadian NontarroRly. Brentford UDG. Coversham UDb. Roston School Board Egyptian Unified Bon Drinidad Etk "917/42 Umin of Ofrica Sthe 1973 68054000

	Nominal.	Price per Cent.	Rate of Interest.	Amount received.
				144 852620
63	20000	794	4	15924
	(Bal 10000)	79 *	-	2769
	(Bal 10000)		19	9918
heb Sthe	(Bal 27.500) 10.000	673	32	6758
	5942	804	4	4761
63	(PE 10.000) 10.000	772		3875
38	10.000	82		8 187
rds	10.000	Paid Sh	"	7668
-6.16	835.000	Dise	5	835000
lth	5.800	792	4	4 599
3	238.500	794		189905
Stk	3400	677	3-2	2298
	20.000	68		13565
	(Pt 30 7. 350	68		4998
3	(Bal 10.000)	772	4	3875
	(Pl 79000)	68 89	32	13600
	(Pt 30.000)	804	4	20063
	56	712	22	40 650
	864	754		
	(Pt 15 1000)	822	4	6156
	(Bal 20.000)	824 824		10368
3	(* 47.701) 23	824	. 3	20.
Stk.			2 4	
	5000	792	-	3965
3 belith	90,000	777	31	69399
so we	(1. 20.000)	Repard	34	131
	95	giard		95.
	39			39
rds	10000	763	4	7681
-	5000	804		3974
	(1Sal 30.000) 5.000			4000
3/03	10000 5000	804	.,	12030
			_	146121937

43 SECURITIES PURCHASED. Date. Price Rate of Description. Nominal. Amount paid. Description. Date. per Cent. Interest. 1916 Brought forward June 7 Canadian N. Ontario Ry & Do 10 hearing Bills, due 10/0/17 2.000.000 Dise 1916 68 054000 fune 5 2000000 8 Unin Month aprice the minded Stk. 1917/22 Newfoundland Bonds. Barry Rly. Deb. Stk. French Treasury Bills 9 Seyptian Preference Bds. Winen JS. africa 1943/63 Alt S. Nyeria Stk. 1930/55 mundad Stk. 191742 Canadian N. Ontario Rhy 5 Russian Treasury Bills 10 Treasury Bills French Treasury Bills 15 Alannust School Board 12 Jamaica Stk. 1934 Jundad Stk 1917/42 Unen of africa like 1943 Canadran N. Ontario Rhy Deb. 13 Tindad Stk. 1917/42 70054000

	Nominal.	Price per Cent.	Rate of Interest.	
,				
				146121937
4 Alber	(Pt 40.000) 30.000	684	32	7231
	30.000	68		20348
	18.150			12350
	(Bal. 30.000) 29421 (Bal. 40.000)	684		20000
	(Pt 30.000)	682		767
	20.000	687		13615
k 1943/6	(Pt 2000)	802	4	8075
	5.000			4018
1947	10.000 4.000	フレン	32	9979
	2.700	ゴーキ	4.	. 1924
	400	59 Anice	-3.1	235
15/1/17	15000	Ance	58+32	20000-
	5000	67	32	3847
	10000	77	4	7693
tr.	(Bal 20.000)	8の芝		1
	15000	804		1 20080
	(Pt 25.000) (Pt 19.000)	68	32	6 800
	(1. 19.000) 5.000	802	4	4018
Jebelts	100.000		32	68577
	15.000	9 9 9 9 9 9 9 9 9 9 9 9 9 9 9 9 9 9 9]	17114
3, 21/2/17	1.000	Dise	42	1000
	2.000.000	Repaid	5	2000000
7./17	30.000	Dire.	532	30000-
l'i	9	Repard	34	9
	(Pt 50.000)	824	4	12412
	(M. 50.000) 5.000	81		4050
	15.000	814		121621
163	(Bal 25000)	804		8075.
	(1)al.25000) 70.000	81		56612
th	25.843	682	32	17600.
	15.000	683		10286
	41541	69		28771
	(Pt 25.000)	812	4	4076
	(M 25.000)			148553161

44

Price Rate of Interest. Date. Description. Nominal. Amount paid. Description. Date. 14 French hearing Bills 12/0/17 6000.000 Dise 20 Treasury Bills, due Lundy Dates 8.000.000 1916 1916 Brought forward June 13 Janiaria Stk. 1934 10054000 June 6 0000000 & Nyerra Sthe 1930/55 5 8000000 gyption Unified Bon 14 Jamarca Stk 1934 & Nyeria Stk. 1930/55 Trinidad Atto 1917/02 Jurness Rly Det Stk Canadian V.Onlano Rly A 15 Ranspate Stk. 19.5755 Horwich UNG mindad Stk 19.7/42 Canadran S. Ontars Rly Del. 16 Uninoff africa Dela 1919 De Stock 1943, 17 agricultural Bankofigyh Carradian N. Ontaris Rly. A 19 Durkish (Egyfetran hiberte) Byfrtian Singation Suist. De Preference Bo agricultural Bk Abgy/ Unidad Stk. 1917/42. Unin of africally 194 20 Preasury Bills, duedundry 2. Jurkish (Egyptian Iribute) B Durness Rhy Deb Stk. Carradian N. Rly & Deb St 22 Neath R. DC 84054000

45

SECURITIES SOLD, OR PAID OFF.

			1	
	Nominal.	Price per Cent.	Rate of Interest.	Amount received.
		· ·		148553161
	(10,000	824	4	8275
	(1. 19.000)	68	32	6800
ids	10.000	フィシ	4	15462
	10.000	824		20 624
	(Bal 50 000) 10 30.000	68	32	20290
	(Bal 79.000) (Pt 15.000)	82	4	4180
		812		16258
	(pt 25.000) 5.000	58-2 58-4	3	3621
ab Stb	1200		32	23300
21/2/17			42	10000
-		10 + arcint	3	3680
	7	Refrard	34	1
	25.000	Repaid 81 802	4	36292
lth	3.104		るち	2143
	43.179			29797
	43.155			30000
9/24	100.000	904	4	90749
/	1Rt 35.000	812		28482
t Bds.	(Pt 70.000) 10000	69	ろえ	6887
eb. Sth	17759		4	12000
Bods.	8.000		4	6155
therts	5.700	755-12	11	13375
mds	5.000	らつえ	32	3372
t Bods	10.000	69		6887
	10.000	82	4	8 110
3/63	(Bal 40.000 1 Rt 25.000	812		20370
	(Pt 70000) 10.000	**	3 .	8110
Sales	(Bal. 70000) 8.000000	Asic.	44/5	8000 000
3ds	10.000	77	4	7 693
	4.000	572	4 3	2304
th	10697	69	32	6903
	4604	6834	ь	3 657
		Repaid		253
	2-1			157009197
			and the second sec	

47

Date. Price Rate of Description. Description. Nominal. Amount paid. Date. per Cent. Interest. 23 French Ircamy Bills 22/6/17 1916 Branght forward June 22 Trindad Str. 1917/42 1916 84 054 000 June 6.000.000 Dise. 6 6000000 23 Bristol borfin. Egyptian Ingation hus 24 Jurners Rly Deb Stk. 27 L. b. D. Rly Del Stock laversham UD.6 Canadian N. antano Rey. De 28 Jumess Rly Del Sth Russian heasing Bills 2, doudenthaltham Dover RS 29 Egyptian Ingation Ims 30 Russian Treasury Belle . 2 L. C. D. Rhy Deb. Stk. July 3 Reyptian Irryation hu Ressian Treasury Bills 24 Furness Rly, Deb Stk 4 Egyptian Irrijation Inst Furness Rly Deb Stk 5 Burton an Trent School R awipsol Stack hendenbeunty Stock Detropolitar Water B Stock Middlesise Stock 1935 handonbounty Ith. 90054000

SECURITIES SOLD, OR PAID OFF.

			11	
	Nominal.	Price per Cent.	Rate of Interest.	
				157 009 197
	15.000	82-]4	16387
		Refraid	32	292
1 Certs	10000	862		17224
	5000 2500	584 x.d. 582 .] 3	4364
d	1281	Repard	394	1281
	4200		3	2307.
	2.8	Repard 692	34	28
b.Sth				3751
	3800	59 58 x.d 573	3	2236
101			42	4047
12/7 Deblek	15000	55/2	3	8 304-
t berto	10000	,	4	8712
21/2/17	10000		42	10000
	5000	57	3	5 635
		-	n	2100
stlert	(P! 5.000) 2000	Paidoff	4	2000
12/17	20000		42	20000
	2.000	59	3	1177
f-Certo	10.000	88	4	6 2 8 7 8 7
	8,000		3	4708
27/57	10.000	558	212	5500
ound		Refrand	34	92.
	10,000	53	22	5287
	20.000	-	312	26137
	20.000	74-2		14900
k	10.000	ちょうう しょうちょう	3	12662
	2100			12674-
	(M. 27.100)	74		18500
	(Bal 27.000) 20.000	743	3支	14937
	(P: 40.000)	742		14811
	10.000	634	3	6368.
				157280924

49 SECURITIES PURCHASED. Price Rate of Interest. Date. Description. Description. Nominal. Amount paid. Date. 3 French Treasury Bills 13/1/17 2000000 Die 1916 Brought forward 1916 90 054000 6 Egyptian Preference Itt 6 July 2 000 000 enfraghanden Del Ut. docal dians Stk 7 Guaranteed Stk Russian Treasury Bill dwerfvolstockberts. Mersey Docks Harbon Rd. Ultrapolilar Water Bilk Birkenherd Stock 8 Binnipanbarfin Ren 10 borfin Shouden Deb Sth. d.b. D. Rly Deb. Stk. diverpool Stock Transvaal Stk. 192353 " Merthy Lydfil School B. Coverbham UDC Burton on Frent School Epylitian Pref Stk. niverpool Stock 12 Juckish Grand Bondo borfin Shindon Deb Utk Iransvaal Stk 1923/53 Epyfitian Grand Bonds 13 hiderfred Stack 1 - Berninghandbard Nar 92054000

				1
	Nominal.	Price per Cent.	Rate of Interest.	A mount received.
				157 280 924
h	10.000	しちえ	32	6 543
h	(Pr 20.000)	633	3	6362
1927/57	25.000	560	2 2 2	19530
	10.000	6478	3	6481
	10.000	647 584 59	24	11762
021/2/1-	2.000	Dise	42	2000,
	70.000	57	23	39812
bellth,	50.000	70	32	34911
	10,000	637	3	9388
	20.000 20.000 90.554	58 -12 -12 -12 -12 -12 -12 -12 -12 -12 -12	24	76336
Abhay b	200	t16:13:4 pert 5-6		3390-
k	25.000	564	1 2 2	53280-
	120.000 (P.200.000)	56		67043
	(Bal. 5.000)	58	3	792
	(PL 122.000)	538	22	
	50.000	53	••	26436
	48402	-	3	33850
board	20	Refraid	84	20
	97		.,	97
Board	3		P.	3
	14380	りしょ	32	9553
thigzys	1 (pt 200.000)	56	22	8400
	(P 122000)	534		6400
	(Bal 122.000)) .		
	(Pt 1.000)	\$ 534		5857
0	50.000	85	4	42468
21927/5	(M 42.000)	56	22	23520
	75.000	70%	} 3	69951-
0	80.000	724		157 9 537 749
	111.000	538	22	59106.
h 11.	(Bal 6400) 9877	534		2800
Arbellh		812 x.d.	4	8029
-	25.000	82		20448.
	(Pt 20.000)		~	7358
				158050836

51 SECURITIES PURCHASED. Price Rate of Date. Description. Nominal. Amount paid. Description. Date. per Cent. Interest. 17 French Treasury Bills, 1/1/17 1.000,000 Dise 19.6 Brought forward July 120 Mersey Dachs & Deb Stk. Corpin Thousan Deb Sth. 1927 D July 92 054 000 7 1000000 2000000 " diverpool Stock. Wersey Docks ne Deb Sthe Dansgate Sthe 1915/55 Egyptian Get Bando 18 Furness Rly Del Stk Hetropolitan Stk. Birmingham banal Nav K Mersey Decks ve Deb Stk 11 Corp" of hondon DEC CUK 27 Rothuham Stock 1927 Egyptian Irrig" Turst be 20 Benjal Naghun Rly Deb. East India Rly Deb Alte Mersey Dacks re do. Transvaal &td Slk 1923/s 2) Guaranteed Stk. Iransvaaf Stk. 1923/53 Confin Mondonkel. Ilk. Birmighan barral sel Mersey Docks . Deb. Stk. 25 Metropolitan Water B St Arverpool Stk. Caversham U. D.C. 95054000

	1	1			
	Nominal.	Price per Cent.	Rate of Interest.	Amount received	
		14		158	050 836
	43924	702	32		31162
7/57	(Pt 50.000) 23.000	56	22		12786
	(pt 200.000) (pt 200.000) 5.000	563			2812
	5000	552			2812
	1P# 25.000) 10.000	538			5325
	200.000	534			107217.
k	(Bal Solod)	702	ろち		4000
	(PL 50.000)	71	.,		21410
-	(15622	+ accelut	3		9588
	50000	+ decent	3		44477
	10000	598			5922
	20,000	603	22		12161-
bel ltk	(Pt 15.000)	82	4		6000
	(1: 15.000) (Bal 50.000)	71	32		14-000
	(1420) (142938)				29309
157	20000 Bat 125000	552	22		11031
	(Bal \$ 25000) 1367	90	4		1228
ets.	8000	8 b 4 x d	4.4		6930
Stk	14.000	812			11381
_	80.000	72	ふえ	F	57455
-	(Bal 4 2.938)	71	4		1100
	14937	フレキ	••		10667
5-3	25.000	683	3		17077
	7470		"		4487.
	10000	608	•		6031
	100.000	682			68436
1927/57	12.144	56	22		6785
l ltk	(Pt 15.000)	82	4		5479.
	(Pt 6.000) 83	714	32	4	4082
	(Pt 13.000) 7	718	14		1918.
th.	9.884		3		6115
	b.000	538	22		3180
	95	Repard	34		95 -
				158 5	583294-
		-			
			-		

53 SECURITIES PURCHASED. Price Rate of Date. Description. Description. Nominal. Amount paid. Date. per Cent. Interest. 27 Pronght forward 27 Transvaal litte 1923/53 2.333.948 Frem Ison 31 French TreasuryPhillo 31/7/17 1.000.000 Arse. 4 D° 3/8/17 2.000.000 July 25 Transiaal Stt. 1923/53 1916 95054000 July 2.333.948 Francisme Dyt 3 1.750461 Guaranteed Stk 1 000000 any 26 Confris. Thunder Deb Sth Untrefrahlan Water Bell 27 Mersey Dacks & Board 2000000 8 8/8/17 3.000.000 3 000 000 dwerfreil Sth. War Sthe 1925/45 28 Mersey Dartes ve Leb. St Madras & Mahrattakly E. Indre Rly Deb Stks Egyptian hef. Stk. Transvaal . 1923/53 Musey Docks ne Deb Alk Burnefrans Canal .D. Belfrer School Beard aug. 2 Transvaal Stk. 1923/5-Birningham Mortgage + Iransvaal Stk 1923/5 docal hours Stk flessey Docks & Board De Birmingham Canal Stoke on Frent 7 hocal dramo Sthe 8 Mold U. De Bristel (St. Georgis) School B Mersey Docks & Deb Itts Metrypelitan blater B Stt Porfrin Sflordon Deb. It 102804461

				1
	Nominal.	Price per Cent.	Rate of Interest.	A mount received.
				158583294
	75.000	683	3	54655
	10.000	した		18368
h	25.000	ちちち	なえ	14 030
the	25.000	62	3	15468
bed std	(Bal. 6000)]	门花	32	182
	(Pl 10022 (Pl 13.000)	715		7125
	30.000	5216	マセン	15843
10	1.681.286		42	1750461
th	10,063		82	7100
	(Bal 13.000)	718		180
n:11	(Bal 13.000) (Pt 10.000)	フレキ		7087 3232
7. Dible		81	312	4655
	10.000	endain bbit	52	6662
	20.000	bz之	3	12487
		68	'n	102000
	(pt. 250.000) 11.000	114	ろち	7817
b. Stk	(pt 20.000) (pt 20.000) 31	82	4	1100
	(1. 20.000)	Refraid	34	31
3	N. 208.000 N. 250.000) 39	68	3	141283
	39	Repard	34	39
53	100.000 (Bal. 250.000)	68	3	67843
	(Bal. 250.000) (Bal. 250.000)			28560
	(Pt 18.054)	62		6200.
el lit	2272	フロキ	32	1705
	10.000	82	4	8190
		Repard	34	21
	(Bal. 18054) 115	62	3	4982
Board	32	Repard	34	115
coard		714	312	3200
th	(pt 8.000)74 18.000	しの之	3	10893.
	(PF25.000)	×.a.		4200-
the	(Bul 25000) 12.500 15.000	568	212	15384
	15.000			160905124
		and the second sec	1. Mar	

55 SECURITIES PURCHASED. Price Rate of Date. Description. Description. Nominal. Amount paid. Date. per Cent. Interest. 1916 Krought forward Brought forward 102804461 1916 any any 10 Mitcham School Poar French Treasury Bills, 11.8.17 4.000,000 Dure. 4000 000 7 Regylstian Cref Stk 5 12 12.8.17 1.500.000 1500000 200 17 17.8.17 5500000 5.500.000 11 6 Indra Rly Deb Stk Birningham Canal Ke N 21 21:8:17 4.000,000 4000000 Mersey Docks re Deb. I 12 Palini UDP. 14 Bruten on huntfeliel Guaranteed Stk A 15 Transvaal Stk. 1923/53 borfon. Sprendon Deb. St. 16 Alamerst School Bran Wyston Magna do Grananteed Sth healthours . Iransvaal 1923/53 Stk 17 Grandeed Stk ascal hears Stk. Mersey Dockson Deb. Stk Bannighan banal de Norton under bannsch Sch 18 doudonbounty Slk 14 Indian Pen Rly. Deb St Benjal Naypur Rly. do 2. Ascaldsons Stk Guaranteed Stk 117804461

	Nominal.	Price per Cent.	Rate of Interest.	
		-		160905124
rd	132	Repard	1 34	132
	20000		3之	13424
	8.000	593	3	4765
	30.000		32	21096
ub. ltk	(PG15.000)7	82	4	500
	5103	8.0		3980
lt	(. 10.000) (Bal 8.000)	门本	32	100
	(Pt 7.000)	门营	n	3666
-	813	Refrand	34	813
lBd.	4	**		4
	16231	558	24	8937
	42.000	598	3	25015
	95.000	672	"	64 - 65
k.	10.000	56	22	2287,
	30000	-		16762
	25000	568		13999
d	107	Refraid	34	107
	235		•	235
	45000	554	24	24833
	(Pt 20000 (Pt 70000)	614	3	12380
	25.000	6734		16921
	110.000			74455
	20.000	594		11937
	(pt 30.000)	598		10198-
	(Pt 70.000)	日本		6200
	(Pt y.000)	718	32	600
	(Pt 10:000)	80	4	800
holl Bd	85	Refraid	34	85
	10.000	604	3	6018
ħ.	(610000)	693	32	3720
	10.000	80 x.d	4	161264 408
	(Pt 50.000)	613	3	15440-
	(Pt 30.000)	595		5960-
				161285808
		-		

SECURITIES PURCHASED.

Price Rate of Date. Description. Description. Nominal. Amount paid. Date. per Cent. Interest. igib ang 28 French hearing Bills 28/8/17 29 Preasury Bills 3-/9/14 30 Brought forward 117804461 1916 Transvaal Stk. 1958 4.000,000 Aise any 21 7 34 4000000 2.000.000 Metropolitan Water Bilth 2400000 30 30/0/1 South Bank in Normante 6000 6.000 22 hanswaal Stk. 1923/53 War Bundo 1925/8 Ascaldrans Stk D Guaranteed Sthe Conservators of River Tha 23 dreal drans liks andoubounty Sthe Metropolitan Water B Slt Gt Indian Pen's. Rhy. Deb. & Mersey Docks ve Board 24 Guaranteed Stk. Benjal Naymen Deb Sth handoubounty Stk 25 Guaranteed Stk Birmyhambanal De Metrof. Water B. Mth Benjal Naymer Deb Stt Indran Vermula Rly. 28 Guaranteed Stk Metropolitan Water B & 29 maranteed ltk De De Reyfstran Pref. Sth 30 124210461

SECURITIES SOLD, OR PAID OFF.

	Nominal.	Price per Cent.	Rate of Interest.	Amount received.
		-9		161285808
	10000	日日本	3	6618
*		602		9074
y UNDE	(15.000) (120.000) 135	Rehard	34	135
1	15000	673	3	10153
	5000	863	32	4315
	15.000	6134	3	9160
	(pt. 70.000) (pt. 70.000) (pt. 50.000)			11143
	(Bal 3000) 333	598		1740
mes	333	Refrard	32	333
	(Bal 50.000)	614	3	4260
	25.000			15440
0	15.000	604		9028
k	(Bal 20.000)	しっち		3000
Sth	(- 10.000)	698	32	3200
	4.500			3114
	(. 7.000)	フレを		700
	(Pt 22.000)	714	24	14965
3	15,000	80	4	8278
	10.000	71	3-2	7093
	30,000	594	3	17905
		554	234	6637
b. lth	(pt 20.000) 8.897	80	4	7190
	25.000	わっ之	3	15111-
4.	10.000	80	4	7980
Deb Ith	12.107	692	31	8398
	8.000 (Balzo.000)	552	234	4400
th	(Bal 10.000)	しっち	3	3000
	(pt 22.000 (pt 30.000) 10000			13212
		554	234	5518
	40.000	597	3	23874
	(pt 15.000)	10-	312	8921-
	20.000	してき	02	13474-
				161547167

59 SECURITIES PURCHASED. Price Rate of Date. Description. Nominal. Description. Amount paid. Date. per Cent. Interest. sept B! Forward 4 French Treasury Bills 4/9/17 5 Treasury Bills due 30/9/16 6 D 19.6 Bt Toward any 30 Aletropolitan Water B & St. Indian Communda Rey Worthing borfin Ma Bristol 124210461 4.000.000 Ause. 7344 4000000 17 000 17.000 6.000 6000 31 Guaranteed Sth. audanbernty Stk. Benchay, Baroda ve Aly A Metropelitan Water B G"Indran Pen'a Rhy Deb I Mersey Docks re Deb St Sept. & goudangementy Stk Corfin. fhand on Deb St. 5 & India Rly Alb Sth Metrop Water B Stk handen Strondon bebl hunden barrenty Sthe Gt Indras Pen'a. Rey. Deb. Graranteedlth Mersey Arcks & Deb Stk Metrof. Water & Stk 128233461

	1	1		
	Nominal.	Price per Cent.	Rate of Interest.	Amount received.
		-		161547167
Ith	(Bal 30,000)	しっき	3	4900
	(1501.30,000) (pt 30.000)		•,	6.37
ly Debtt	(M. 30.000) 2.893	しゅう	32	2 000
lortje.	1.490	Refiaid	3*	1490
	480		34	480
	(Rel 25000)	594	3	6000
	(Bal 25.000) (pl 0.000)			2968
	27.000	bot		16250
Sel Str	(P# 12.000)	704	32	7858
Sth	(pt. 30.000)	bot	3	6075
lth	(6000) 7	692	32	2859
	(Bal 22.000)	フレキ	4	670
	(Pt 5.000) -5			3353
	7.000	7'		4965
k 192757		56	22	2793
	(Bal. 10.000)	594	3	3000
	10.000	. 5		5968
	15.000	698	32	10417
	(Bal 30.000)	boż	3	6000
	(Pt 10.000)			3056
	20.000			12074
	(Pt 15.000)	••	"	6000
	5.000			3 0 37
Uhinzys		56	22	2793-
1 14	20.000	604	3 - 22	12037
b. lth	(Bal. 6.000)	692	32	1300
	5.000	59-4	0	2984
	(At 10.000)			2984
	(Bal 10.000) 5.000			2984
				2984
	(Pt 25.000) 20.000	フレキ	32	3021
		602	3	
-	(Bal 10000)			161713718
				101113 118

61 SECURITIES PURCHASED. Date. Price Rate of Description. Nominal. Description. Amount paid. Date. per Cent. Interest. B^t Forward 12 Treasury Billo 30/9/16 13 A do 19 A° do 1916 Bt Forward Sept 8 Graranteed Stk Dowershap Uhole hurden bounty Stk Iletrepslitan Water B S 19.6 Sept. 128233461 434 74.000 Dise. 74000 41.000 41000 10.000 10000 Bombay Barado - Rly De Mersey Deckove Deb Sth De Indran Pen'a, Rly. Deb Guaranteed Sth 2 dreal hears Sthe Do Guaranteed Sthe D Iletropolitan Wate B St D Barnyhans Rent Cho 13 Graranteed Sthe Iransuaal Stk. 1958 15 borfin Munden Del Sth Jarren m Furness the Guaranteed Sth. 15 Mersey Dackove Det Stk Builday Barsdar Ry De G. Indian Rly. Ven'a Al. 19 Inaranteed Stk. 20 Rosley Regio School Boan 128358461

	1	1	11	1
	Nominal.	Price per Cent.	Rate of Interest.	A HIOHHE ICCCIVCU.
				161713718
	10.000	594	3	5950
	5.000	554	23	2759
		Repaid	34	97
	15.000	604	3	9028
lth	75.000	しっち		45279
	60.000	1. 3	-	36224
	50.000	60,16 604	}	36080
eb. Sth	(Bal-12.000) 824	704	32	550
	(Pt 5,000)			2053
	(Pt 5.000) (Pd 5.000) (Bal 5000) 295	フレキ		200
	(Pt 5:000) 74	-		903
Sth	(. 5000) 29	692		2 300
	(Bal 25.000)	594	3	59501
	(15 85.000)			5933
	(1t 10.000 (1t 15.000)	618 x.d.		6159
	(Bal. 15.000)	····	. 3	3000
	10.000	554	234	5518
H	(Pt: 85.000)	594	3	29900-
th	(Bal . 10.000)	602		2981:
	(. 15.000)	**		3056
	5.000		**	3018
arge	120	t1 b: 13:4 per t	~	2056
U	(Pt 85.000)	597	3 234	10500
	20,000	554		11.037-
	30.000	564	3 22	19705
alBd	10000	Repaid	84	5600
		3	3	1510
	(Bal 35.000) 3.557	714	32	2450
1 Ath	(Pr 5.000) 7 1.840	704		1250
Alta	(.5.000)	692		
	(5.000)		23	161979830
rd		Repark	3	32_
		,		161985380

63 SECURITIES PURCHASED. Price Rate of Interest. Date. Description. Amount paid. Description. Nominal. Date. 1916 Sept. Brought Forward Brought Forward Iqib 128 358 461 23 Grench Treasury Bills 23. 9.17 Sept 20 Cost of houdon set Stre 2000000 Dist 7 2000 000 Butich Treasury Billy various dates) 9000000 21 Caversham hoban Dretfor 6 27 9000000 30 Loudon Jounty Stock 19/9/17 554.000 554000 Oct J'Judian Pennisula Ry 3 A 75.000 75000 French Treasury Bills 11. 10.17 11 2000000 2000 000 -1 Bombay Baroda of sutral Su 22 Slantrusant Alantiont Robert Corpt of houdon set Str netropolitan bater Boan 25 London Pounty tock 26 metropolitan bater Board St Indian Peninsula Ry Set 27 London Pourty Stock nerthy Lyd fil School Boa 29 handenberrenty Stk St. Indran Venia. Rly De 30 bounder or School Boa Treasury Bills due 20/0 2 East Ham School Board Oct. Inaronleed Stk. 3 docal hoars Stk 5 handombarnty Stk G. Indian Perio. Rly. Deb Answain Treasury Bills 11 Carfin Spondon Del Uk 19 Metrofishtan Water B Stk 12 uty Stk stantchest Board George's (Bristal) Schoo G. Inchan Per'a Rly Deb. Mersey Docks re Board 141 987461

	1	-	1	
	Nominal.	Price per Cent.	Rate of Interest.	
				161 985 380
2 -	10000	56./8	21/2	5600
runal		Repaid		146
	20000	bo'/8	3	12011
och Stre	,279	bg1/2	31/2	500
	Back 5000 Pt 10.000	4	"	4452
idia	200	70/4	4	200
ltta	191	Repair	31/4	191
	8000	561/8	21/2	- 4480
d stre	15000	60/2	3	905b
	19150	60%6	"	11490
(B) Stre	10000	60/2	"	6037
fitte	3128 Battio000	6972	3/2	2480
	Batt10000 10000	60%6	3	boood
ind	579	Repaid	31/4	579
	10000	boit	3	6000
b. Stk	7836	10%	ろえ	5432
rd	(Pt tro. 000)	Repaid	34	104
9/17	554.000		44	554000
	518		34	518
	25.000	597	3	. 14952
	100.000	11	15	59624
	60.000	592		35662
1. Stk	Bal 10.000)	b9=2	32	1500
21/2/17	Bal 10.000)		52	100000
s	50.000			50000
927/57	5,000	56	21	2793
2 - C - C - C - C - C - C - C - C - C -		592	3	11900
	(1-30000) 10.000		۲I	5911
	Bal 30,000) p1 20,000 p1 50.000)	.,		11 875
	A. 15.000	bqz	32	10425
(Pt 15.000 Pt 20.000) 55	Repard	34	55
lBoard	195			195-
lto	ainh	683	32	6307-
do	1. 10.000)	フレキ	.,	200
(Bal 5000)			
		-		162926055

SECURITIES PURCHASED.

Price Rate of per Cent. Interest. Price Rate of Amount received. Date. Description. Description. Nominal. Nominal. Amount paid. Date. per Cent. Interest. gib Oct. 162926055 Brought forward hough forward 1916 141 987 461 17 Traching Bills 18 Dr 24 D Oct. 13 pocal doals Stk 90000 592 53493 19/9/17 138000 hise. 3 6 138000 Blaenauer UDE 200 95 Repaid 95 34 0000 6000 Metropolitan Water B Stk 17812 3 30000 592 176000 176000 16 Corfin frienden All Sth 1927/57 568 4.000 A 22 7827 25 69000 69000 512 Russian Treasury Bills 21/2/17 2000 5000 Arec Guaranteed Stock derto 29716 50000 592 3 Transvaal ltk. 1923/53 16296 25,000 654 docal draws Stk. 17868 30,000 59\$ (Pt. 10000) 593 (Balzo00) b92 (Balzo00) 5000 41825 17 douden burnty Stk. 3462 32 Metropolitan Water B Stk 14874 25000 598 3 5 Refrard 18 Mitcham School Board 34 (Pt. 10.000) 593. (Pt. 10.000) 593. 3-2 Bombay Barodarc Rly Del Stk 57320 hocal hours Stk 5975 3 A (Balio0.000) 19 592 Pt 30 000) 41746 .. 593 25.000 75.000) 592 houden burnty lite 11 887 20000 598 35437 60,000 20 Guaranteed Stk 100.000 5916 59244 1: 15.000 5912 20849 190 Repard 21 Bennell School Board 34 190 50000 598 23 Metropolitan Bale B' Stk 29563 3 (Bal 3000 594 docal pours Stk 15000 (* 75.000) 30.000 5916 (P. 50.000) 53692 59 8 (+ 60.000) (+ 60.000) (Aal. 10.000) 683 24 9 Indian Perio. Rly Deb. Stts 32 550 694 dourdon bounty Stk 221695 153384 598 206941 (1 50.000) 3 25 hocal hours Stk (Bal 20.000 59 8 11881 5916 (Pt 50.000) 8977 GuaranteedStk 5416 24 90000 48599 Metrop. Water B Elte 25.000 598 3 14-687 (Bal. 75,000) 142376461 163657415

SECURITIES SOLD, OR PAID OFF.

Date. Price Rate of Description. Description. Nominal. Amount paid. Date. per Cent. Interest. 1916 Oct. Nov. Bt Forward Vigil B: Forward Oct 26 hocal hoans Sth 142376 +61 Treasury Bills, dre 19/9/17 31 42000 Anse. 42000 2940000 2940000 . 18/9/17 60000 60000 27 windomberunty Sth. 28 Merthyr Iydfil School Bro 31 ascal asams Slk 336000 336000 13 French Treasury Bills due 13/11/17 14 Treasury Bills due 18/9/17 2.000,000 2 000000 6 78.000 78000 D Nov 21 14.000 14000 Iransuaal Stk. 1923/53 22 53.000 53000 23 Furch Trasury Bills, dre23/1/7 2.00000 3 Mitchanstehoul Board 2000 000 b Transvaal Sth 1923/53 docal doars Str. Bankay Baradaselly. Deb Sthe 8 barfin Spandon Del. Stk. 192-9 docal hears Alto 11 Rear for Metrypolitan Poli 14 Metropre Wales B Stock docal hears Stack 17 bayin Thurden Deb. Sthigs Dorthingborfingtion 20 Mitcham School Board Ageal heavy Stick 21 barfor Mandouttk 1927 22 areal hears Stk 23 Granswaal Stk. 1958 23 Granswaal Stockberts haral doars Stock 24 Janswage Stat Stk 1958 borfm. Mondan Deb. Sthe 149899461

67

SECURITIES SOLD, OR PAID OFF.

	Nominal.	Price per Cent.	Rate of Interest.	Amount receive	ed.
				163	657 415
-	25000	593	3)	
	(Bal. 50.000)	5916	~	}	35737
	(pt 50.000) (pt 50.000)			/	8837
ard	(Bal. 50000) 21	Report	34	1	21
	(pt 50.000)	- 5	3		5963
	(Bal 50.000)			-	5930
	410000	642 x.d.			264 193
	20000	59 to Repard	34		30
	3.000.000		434	3	000 000
	15000	648	3		48421
	10.000	595			3
2	20.000 (P.100.000)	5916 J	3 312		17868
1/57	Balio.000) 20.000	x.d. 56	22		11174
	80.000	597	3		47587
ce	(Bal 10-00) 3333	Refrand	32		3333
	25.000	584	3		14531
21-	50000	5916	" 22		29749
7/57	10000	Repard	3		121
	19		34		19
	25.000	592	3		14 859-
157	2000	558	22		1112
(15125.000) 30.000	587	3		14734
(30000	64	••		17663
	10000	ふうた	3		5750
	(Pt. 125000)	288			35325,
(Bal 125.000)	"			5808
927/57	4.000	558	22		2557-
. ,				167	296076

SECURITIES PURCHASED.

Price Rate of Interest. Date. Description. Nominal. Amount paid. Description. Date. 1916 Nev. 1916 Brought Jonward Nov. 25 & Indian Bly Deb. Stock 27 hocal hearrs Sth Londenbernty Stk Proceeder forward 149899461 Treasting Bills, due 18/9/17 28 73000 Drie. 6 13000 29 15000 15000 Dec. do 2 1.871.000 1871000 ... 16/9/17 129000 129000 .. 29 hocal hours lik 5 do 34000 34000 6 & seeling ner Bouds 1920 4800 gqit-3-30 4748 Metropolitan Water B ber Mersey Docks re Deb. Ith St. Indran Pen'a Rhy. Deb. 1 Metropolitantiator B. be Dec 5 8t decal deans Stk 2 Treasury Bills 4 Brentford UDE 5 Metropolitan Water B & 4 Juazanteed Stk ascal hans berts Stock 5 Graranteed Stock and mounty Stock & Indran Pen'a Rly Deb. b Treasury Bills due 16/2 MetropolitanWater B. 6 Coverstram UDG. Bestin School Board 7 Mersey Docks re Boardo. handenburnty black Do 152026209

SECURITIES SOLD, OR PAID OFF.

	1	11	1	
	Nominal.	Price per Cent.	Rate of Interest.	A mount received.
				167 296 076
2	10,000	64	32	6384
	(P. 75.000)	582	3	23 400
	9204	してき	32	6207
	15000	574	3	8 577
	(Pt 75.000)	582	"	14625
1	(Pal.75.000)	" 5		5802
rto	(Pt 20.000 (Pt 45.000)	5716	". 上	11463
2. 14	5.000	682	32	3416
Sth.	(P.5.000) 25.000	しして		14 281
0	25.000	574	3	14312
с Э	23,600	5716		13 467'
tk.	(Bal45.000) 1.400			8023
	3 0,000	582		17 530 2
	(1×110.000)	58 18		17468
	(1.10.000) 2.000.000	Dise.	44	2000000
2	133	Repaid	34	133
erts		574	3	14 281
	(P. 70.000)	57		11 8193
	(#25000)	528	24	10425
	(PL 110.000)	288	3	8719
	(Bal 110.000)			37315
	(Bal 25.000)	528	24	2590
11	(125.000)	574	3	57254
Alack	Bal 5.000)	662	32	17005
1/17 berto	5.000		6	5000
berrs	(Bal 70.000) 25.000	57	3	27998
		Repard	34	14218
	39	quita		97
ab. Ith	5000	682	ろち	3416;
	(Pt 25.000)	568	3	5663-
	(Bal 25.000)	574		8571-
_	(Par. 25,000)			1696131261
-				

SECURITIES PURCHASED.

Date.		Descri	ption.	Nominal.	Price per Cent.	Rate of Interest.	Amount paid.	Date		Description.	Nominal.	Price per Cent.	Rate of Interest.	Amount received.
1916		pt forward			T. Could		152026209	191	6	Br. Forward				169 613126
Dec.	9	Treasury Bills	, due 16/9/17	3.000.000	Dise.	Ь	3000000	Dec.	8	Metropolitan Water B berts	10.000		3	5687
	12	do	ds	5.000			5000			handen berrity Stock	10.000	6612 x d	32	6643
	15	do	ds	1 500,000	"	4	1500000	1		19 Indran Pen'a Rly Del Stk	56.000			37006
	18	do	do	1000 000		-7	1000000	1	9	Treasury Bills die 10/12/16	3.000.000	Repard	44	3000000
	19	do	do	45000	-	"	45000		11	Mersey Docks & Deb Alack	50.000	684	32	34 0 39
	20	do	do	56000	7	7	56 000			Metry istantvater B berts	10.000	57	3	2987
			a la serie a						12	handenbarnty Stock	(Pt 25.000)	262		3398
							1	-		Grandfed Stock	10.000	51 Xd	24	5093
										hand subounty Steek	15.000	ちちえ	3	8465
			F					1		<i>A</i> ²	(Bal 25.000)	298	••	5080
								-		Milreputitan Water Brents	2000	57		11 373
alle 1								6		Bombay Barsdo ally beb. Ilto .	6000	642	312	3860
								1.		doudon founty Stock	10000	562	3	5643
								1 then	15	Treasury Bills	1500.000	Repard	5	1500000
12,000							1			Guaranteed Stock	30000	51	23/4	15480
								1		Do Certo	25000	541/2	3	13 607
1		1 20								9= Indean Remineula Ry sebeth	10.000	66/4	31/2	8066
-						-1.11				Horwich arban orstrict Council	7	Repaid	31/4-	7
									18	netrope loater (B) arts	40.000	571/8	3	22 848
										London County Stock	(2 20.000) (2 2000) 25000	5642	4	14109
					-					Ireasny Bills	1.000000	10		000000
									19	guaranteed Stock	15000		23/4	7640
								1	1	D°	15000	51/2	"	7705
										Loudon Pourty Stock	(Pago.000) 5000	661/2	31/2	3322
	-									Loudon fruity Stock	10.000	56/2	3	5643
								and and		metropolitan bater (B) Certs	15000	57%	4	8568
								1	20	5°	(249.0000)	1/-	"	19880
	1									London Bunty Stock	(Bal. 90.000) 10.000	565/4		5671
										Guaranteed Stock	(225000)	51/2	23/4	28 800
										30	15000		"	7753
1.								1		Do Certo	(-22100.000)	543/4		20805
									21	Do Stock	(Pr \$ 15.000) 25000 (Pr \$ 100.000)			12917-
								-		00 00	10.000		"	5176
							157 1. 55		4		(Pt \$ 100.000			175 450 939
							157 6 32 209	1						1 . 1 1
				10					1					
				1 Denterminer			The second s	A.	-	in the second		-		and the second se

SECURITIES SOLD, OR PAID OFF.

Date.		Description.	Nominal.	Price per Cent.	Rate of Interest.	Amount paid.	Date.	Description.	Nominal.	Price per Cent.	Rate of Interest.	Amount received.
1916		Brought Forward				157 632 209	Igib	Brought Forward				175450 939
december	22	Treasury Bills 16.9.17	36.000	orscound	- 6	36 000		metropolitan Stock	647	571/4	21/2	371
and the second second	27	do do	74000		7	74000		Do Cert	9000		"	4002
	-							Corporation of foundon Stock	5000	55 /8	"	2775
						Markan and Share		fondom founty Stock	10.000	563/9	3	5675
						and for the second		Llanelly Harbour Trust	(9-250000) 1301	Repaid	4	1 501
						Male March	22	gt Judean Prinsular Ry det Stk			31/2	1565
						1		London County took	20.000	563/4	3	11350
								30	20.000 (2-250.000) 15000	66%4	31/2	9 938
						and and a second se		Guaranteed Stock	(9- £ 55.000) 35000	513/4	23/4	18000
							27	D°	(Pr& 100.000) 50.000	25 251/4	23/4	25655
	-							50	15000	513/4	^	7740
								De	(Baltico.000) 5000 (9-225000)	"	7	2682
	-							0° Certs	10000	543/4	3	5475
								Transvaal Sto 1923/53	(Przysooo) 50000	25 ma bay 2	3	32 155
								Fracury Bills due 18 hearhigy	2500.000	Stoct	5	2500000
-								Do 10 fune .	2.000,000	4	-7	2000 000
	-							Do " 3 May "	1500.000	4	7	1500000
								Loudon County Stock	10.000	563/4	3	5675
					-			00	(0,000) (0,000) 15000	"	4	8500
	-						28	D°	(Balt 25.000) 40.000	66%4	3%	28465
								2°	(Bal + 55 000) 10 00 0	563/4	3	5643
		and the second sec						mersey other tactour Bd setter	(Bul \$ 50000) 2000	681/4	3/2	1361
	-	and the second second						gt Ludean Smin Ry Och LOR	(Balt 6000)	66/4	4	2400
			_		_			D	(A \$5000)	66/2	.,	316
								Math Rural D.C.	257	Repaid	"	259
					•			Bristol Corporation	292	4	4	292
						1		guaranteed Certs		543/4	3	14735
		· · · · · · · · · · · · · · · · · · ·					*	so Stock	(Ball 75.000) (Ball 75.000) 10.000 (St \$ 25.000)	513/4	23/4	5118
	-							or or	10,000	52	4	5175
	-							Transval Sttp 1958	(Pr \$ 25.000) 12000	63	3	7545
	-							Quaranteed took	(Balt25000)	513/4	23/4	5121
	-					Manager and		D°	15000	52		7809
					L			5	(Bal #25.000) (0-225.000) (0-225.000)	521/4	"	5218
						159942209			2 2 2000)			181681253
Art. Same												
1												

SECURITIES SOLD, OR PAID OFF.

75		SECURITIES PU	SECURITIES PURCHASED.										
Date.		Description.	Description. Nominal. Price per Cent. Rate of Interest. Amount paid.				Date.	Description.					
igit december	30	Brought forward Exchequer Boud 1920	300.000	Par	P	157 742209	iqib Dec 29	Brought Irrward Trasury Bills, due 19 Sep Do - 23 Sep					
		· · ·	-			/	30	Soutay Baroda och sebd. Caoersham hoc mersey books re seb Lthe					
2221 222221 2427 P						158042209		Bombay Baroda ve Ry set					
			meren										
	-												
1114			T all the										
					and and a second								

SECURITIES SOLD, OR PAID OFF.

	Nominal.	Price per Cent.	Rate of Interest	Amount received.
4-1917 (+1917) (the	5.000,000 5.000,000 ' 5500 (Pdin,000)			181 b81 253 5000 000 5000 000 3558
LTA b-Lthe	5500 (Pt 7.000) 28 (Pt 40,000) 4000 (Pt 40,000) (Pt 40	Repuid 67/4 6758 664/2	3%+ 3%- "	28 18565 2500 1700 191 707 604
	•			

SECURITIES HELD

BY THE BANK.

Bonds subject to Drawings.

					Bonds subject to Drawings—continued.						
. Description.	Rate.	Amount.	Final Due Date.	Dates of Amount Drawn. Payment.	Description.	Rate.	Amount.	Final Due Date.	Dates of Payment.	Amount Drawn.	
Egyphan Inigation Trust Gents.	A	45000	1933	Jan & July trans Nan to 2000 3 July	Canada Bonds.	334	1-	1919	1 July.		
Egyphan Inigation Trust Gerls. Quebec Province Bonds.	412		1919	tiroo Jan					01.		
				and Jun							
					Buitish Guiana Bonds	4			15 July		
Belgian Chriting Bonds.	3	375000	19:39	5 teby of not purchases blow par							
Canadian Northern Ry Leaned Nous.	5	125 000	1918	12 Jeby. aug							
Chinise gold hoars 1898	42	41 400	1002	1 proved \$1 11							
Dartmonth Starbout A. Bonds.		17,000	1943	1 march. tooo Illar	0						
	4	950 400	may become	und and	Jullish (Egyptian Ininte) Bonds.	4	18 000	1951	10 Och		
Egyphan Juarantera Bonds.	3	950 400	apier apiera	18 Mat + Jeph							
Chunise gola hoar 1896	5	33900	1932	1 april tison appl.							
Chinese Gola hoan 1896 Grand hunk Riy of Canada Grand hunk Riy of Canada	-	25 000		1 apl + Och							
6 mig & London Jours (Baria) Bruda	·4-			2	Jurleish Guaranked Bouds	4	1893 900 0	au drawn	but not paid		
6 mig of Rondon Towa (Bridge) Bouds. Maunihuis Dets.	32		1916	3 may 5000 3/5/17	1						
	42			15 "	Société des Quais Docks et						
					Entreports de Constantinople	./		e			
					Ordinary Charles. Priference "	3/2		thanco of fea	\$500 each.		
					Proference "	5	3700	·· ·· ·	· · · ·		
Canadian Normen Ry hand most Dels.	5	39.300	1923	June . Dec.							
							mana la				

Bank of England Archive (C1/64)

81

BONDS SUBJECT TO DRAWINGS-continued.

REDEEMABLE IN 1916. (See also previous for	DON	DS SUBJECT TO DRAV	vings.)		REDEEMABLE IN 1916.	-
Description.	Rate.	Amount.	Due.		Description.	Rate.
Ramsgate Corporation Stock.	3		1915/35	Redenuable at par at optim 1 Corp" at Miss inforites Notices un fil 1935)	
Timaru Harbout Board DEbs.	5		lanner			
British Treasury Biels	42	11000 00 0			-	
do	"	-3000000	2 "			
					Russian Incarry Bins	42
French Treasury Bills	F		11 0-		hiverpool borp" mortgage	3之.
f rotte	5	- 145000	- 16 January		Warwienshine Debenhures.	3
1 m m m m m m m m m m m m m m m m m m m			a contraction of		City of houdow (Sower Bridge) Bds.	32.
Greak Treasury Bills	4	10000	28 January.			
					British Jugarray Bills	5
British Ireasury Bills	4/2	1000000	- 31 January - 3 Gebruary - 29	1	British Treasury Bills	
D	*	-3000 0 00	- 3 Sebruary			
90	5	143003	- 29			
N		4000000	- 2 March		British Jeasury Bills	
Ð		3000000		the share of the state	Sunch stacing , ins	
₿°		2.000 000	- 6 .,	and the second second	Middleset Stock	Э.
A		2000000	"			
N°	IN	-217 000	× 8 4	in the second	a fair and the second second	
D°	۰.	- 54000	. 10 .			
	-					
British Frasury Billo	5 42		11 march		and the second s	
10	40	2500 000	1 april			
	4					
		a sure a	a second a			

SECURITIES HELD

BY THE BANK.

Bank of England Archive (C1/64)

83

Due. Amount. 1 may -25000 1 May -1000 1 May - 5000 3 may -835000 4 June 2000000 11 " 24 June 27 June 1915/35 Philantle as par at Councils

0	m
20	P>
U	0

BY THE BANK.

Redeemable in 1916.				And the second second	REDEEMABLE IN 1916.	
Description.	Rate.	Amount,	Due.		Description.	Rate.
the second s						
Russian Treasury Birs	4 = 2.		6 July.			
					Ronmanian Treasury Bills	42.
			and markenight	- Andreas - Andreas	Cape of good stope stock.	4
P . 1 P	1.				British Treasury Bills	-4-4
Russian Freamry Bicks			2 august.			
Marian Treasury Bils			8 august		Station Treasury Bills	
Birtish Treasury Bills	44	554000	7 Lepter 30 11 October	. (
British Treasury Bills			11 October		British Treasury Bills	3- 44 "
British Three Bills					11 7	
British Treasury Bills					Italian Treasury Birls	-
					British Treasury Bills	5

. Due. Amount. 14 October 15 Oct 1916/36 until 1936 at 12 months notice - 300000 3 Nov. 15 November 200000 3 December 3.000 000 10 .. 14 December 1500000 15 11 100000018 .,

0	-
0	1

REDEEMABLE IN 1917.

SECURITIES HELD

BY THE BANK.

REDEEMABLE IN 1917.

					REDEEMABLE IN 1917.				
Description.	Rate.	Amount.	Due.		Description.	Rate.	Amount.	Due.	
				1					
Fruch Cost Freasury Bills	53/4	1290000	15 lannan						
Part and A.		1	Guccarry						
			1						
					A Contraction of the local				
						-			-
Russian hearing Bills	Y27 below B.R.V.	56000	21 February					ally a	
1	13. R.v.		-						
					Warwichshire Octomus British Treasury Bills French Treasury Bills	З.	1000	1 may	
					British hearing Bills	5	500 000	3	
	1				French Treasury Bills	ь	2000000	8 May	
					Do				
and the second s					N	6	4000000	15 "	
and the second s									
				Peder and a second day this					
Prinidad Stock	4	erran and	15 March	Redeemable on or after this date muli 1942 at 6 mouths. Notico .					
Bulish heasing Bills			0				4		
British Treasury Bills	5	APUS	18						
				4					
									· · · · · · · · · · · · · · · · · · ·
									,
the state of the s	Sales and	the second second second second	and the second	and the second sec					

89			ş	SECURITIES HELD	BY THE BANK.	
REDEEMABLE IN 1917.					REDEEMABLE IN 1917.	
Description.	Rate.	Amount.	Due.		Description.	Rate.
British Treasury Bills			10 June 1917		British Learning Bills British Treasury Bills British Treasury Bills	6 6 6
French Treasury Bills	6	6000000	1 a June		French Treasury Bills	7
D°	ь	6000000	22 "	**	do	7
ð		2000000				
\$		1000000			Warwichsnie Debennes	3
S		2000 000	25 "		French Treasury Bills	7
A ^c	×	10000.00	31 .		do	7
De	10	2000000	3 August			
2 2 2		3000 000 4000 000 1500 000	11			
2° 2°		5500 000	17 "			
D°. D°.		4000 0 00	28 4 Sefit			

. * . .

•

Due. Amount. 16 September 18 September 19 Leptember 20 do 5874000 2500 200 3000 000 23 do 2000000 23 do 1. October 2000 000 1000 1 November 2000 000 13 .. 2000 000 23 .,

91	91 Redeemable in 1918.								
REDEEMABLE IN 1918.	+	Alina	, ster	in and here it is the	REDEEMABLE IN 1918.				
Description.	Rate.	Amount.	Due.	And the state of the	Description.	Rate			
Ruchec City Bonds.	42.		1 January.		A second second second				
	1				Canadian Northern Rey licensed	5			
				and and a state of the state of	, , , , , , , , , , , , , , , , , , ,				
		and the second							
					in the second of the second of				
					4 7. 10 8	-			
					Grand Frank Ruy of Ganada	5			
					-				
					Warwickshire Debenhurs.	3			
Liverpool Corporation Mortgage. Warwichshie Detentures	32	25:000	1 may						
·······································	5	1000	1 may						
		and the second							

Bank of England Archive (C1/64)

Due. Amount. 125 000 12 August. 25000 1 October 1000 1 November

SEC	URITIES	HELD

BY THE BANK.

REDEEMABLE IN 1919.

93

REDEEMABLE IN 1920.

TEDEEMABLE IN 1919.			1919	a spinoral	REDEEMABLE IN 1920.	
Description.	Rate.	Amount.	Due.		Description.	Rate.
Marsey Doctes Marbour Board 4%	4	25000	1 January		Insmanian Stock	32
Marsey Ooches Marbour Board 4% Bounds	4					
					Rechequier Bounds	6
D				Whole or park upayable at	Aschequer Dands hondon County stock & Certs Menopolitan stock & Certs.	3
Ramsgate Corporation Morgage	4	9124	5 February	Authole or fach separable at Costo of these @ Vorth ou Imonsti notice buy time before this date	Menopolisian Storts + Gents.	スネ
			the second second	and the second second		1
Birtenhad Stock.	23		29 march	Redeemable on or after this date @ b mouths' notice mutil 1959	-	
		,			-	
Warwickshine Debenturss.	3	1000	1 may	in a second second	Warwickshire Dels.	3
Reining				Whole or part upayable at Confins		
Rams gate Corporation montgage.	4	63 672	5 "	Whole or part repayable at Corpos option @ 101% of Inoustis' abile fory time before this date		
Union of South africa Debautures.	4		1 June	Redeemate at par ou or you" This date of 3 mouths notice unte 1924		
		14.1		unne 1924	Mettopolitan Police Dib Clock	3
banada 3ª % Bouds.	334	2 3 1	1 July	Subject le drawings ou 3 moustes notice		
Grand Frunk Rig of Canada 2" Equip Anothe Bounds. Quebec Province Bonds.	; b	A AND A A	1 "			
Quebec Province Bonds.	42		۱ "			
1					p.	
		-			4	
		- 56	1.1			
Carbon and the second second						
					Warrouckshire Debs.	3
			10			
Warwichshine Olbenhures.	3	1000	1 November	/	9	-
					Excheques 5% Bonds. 1920	5
	0		the state			

94

Due. Amount. I farmary Redeemable at par 1940 on or apter this date of 12 mouths notice 304 800 16 February Redeematte after 1920 at Councilis 320 000 19 march. Redeematte after 1920 at Councilis 12 moter tra draige or orherwise at 12 moter tra draige or orherwise at Redeematte at 12 mould's notice De par after 1920 and until 1 Sept 1949 1 May 1000 1 July 180 012 1 November 1000 1 December

HELD BY THE BANK.

							_
Description.	Rate.	Amo	unt.	Due.		Description.	Rate.
English Government and Guaranteed							
Securities :					and the second s	English Government and Guaranteed	
Scour mes.						Securities (continued):-	
All have been and the second sec					and the second s	Ireasury Birls	
and the second				Behaviled und	Jerne lalera "P'		
Egyphane Guarantera 3% Bds.	3	950	400	Subject to Drawing	May le conversed after	War hoan 1925/45	412.
					/		-
Exchequet 5% Amaza 1970	-			. 10		J°. 1925/28	32
Exchequer 5% Bonas 1920	5			1 December 1920	0		
N N	F	304	800	16 February.	•		
						•	
4					Redunado as par ou or alles		
Guarantied 3% Stock & berts.	3.	1		3 December 1930	Redunade at par on or aper) 3 Dec 1939 at 3 months notice		
guardered 33 of	L 3				Redumance as par on or after		
guaranteed 234% "	234	1460	000	1 November 1933	Redeemate at par on or after 1933 at 3 monstes notice		
hocal hoans "	2	-		D.			
	3	1 1 1 1 1 1 1		Redeemake af	pat at out moustus' notice		
				· · ·	THE POINT OF		
		-					
						Colonial Quantary Gaunitics	
						Colonial Guaranteed Securities :	
						Transmark the Altret 1923/53	3
						Transvaal quai Stock 1923/53	
Lociste des Quais, Doctes . Entrepots	32	15	050	Ordy Chares of	500 frames Each) Subject to	Transvaal Stress + 6 ers 1958	3.
Locité des Quais Doctes . Entrepôts de Constanturople	5	3	100	Pula	500 frances each foulgeet to		
AND THE REAL PROPERTY OF			-	1		and the second s	
Junkish guaranted Bonds.	4	(Vide For	eign Secu	ities")	and drawn, but not faid		
Ao			'		· · ·		
the second s							
and the second		and and			the state of the second		

Amount. Due. viac "Those Dand Lecurities" 12469 9 7 3 1 Dec: 1925/45 or after Dec 1925 ou I mouther notice 159000 11 104 1923/53 (rafler & mourles notice between 1923/53 834000 1 July 1958 Redeemable at par

HELD BY THE BANK.

			1			
Description.	Rate.	Amount.	Due.		Description.	Rate.
Indian Government Securities :					Colonial Government and Municipal	
					Securities :	
		·		ALLER STREET		
			-	- Apple and	British Guiana Bonds.	4
	-				-	
			-		Canada Bonds 1914/19.	34
Indian Railway Guaranteed Bonds, &c.:					Canadian Northern Rey Land north 10505 ao Syrar Scenera Miles do Guai Der Sweck	5
Rouge Machut Red Der Mack	1.	1	0	Redematic at pas on orafine	do Sycar Cicurea Mis. do Guai Det Swels.	5
Rengal Nagput Rig Del Stock	4	60000.	Jamary 1940	Redetination at bas on or after Chis chairs at b months norther by Company with consent flery by Chair for Judia	do qu'ai Det swek.	4
Bombay Baroda Ry Del Hock.	3-2	7564	15 Oct 1940	Redennable at par on or after This does as 12 mounts winde by Company with consent of legith those for endu	Canadian Northern Outario	312
,				Crotic for Lucia	Canadian Northern Outaino Ruy Guard 1st mon Du clock	
East Indian Railway Ou Stock.	32	475000	4 aug 1937	Redeemate at has on rapist This date whow firm part at 12 mouth notice, with concent of leey . I state for sudia		
			0	Red sem rule on or alus this dall	Gape of good stope Chock.	4
Graat Indian Peninsula Ry Orl	32	63989	15 July 1938	Redeem able ou or afus this dall as is months notice but consent , of leef of chair for hudia		
I Brand a start and the start in						
		and the second			Ceylon Stock.	3
Madras & 6. Matuatta Ruy Ori Clock	4	170000	1 march 1936	Redcemable ou or after this date al par		
		120 - 100		Real Providence of the second s		
		and the second	in a same			

97

98

Due. Amount. Eulich to drawnigs. 1 July 1919 Redunavle as par 1919 Good can redung by and mings as par on or 1 June 1920 {Red semaste at par 1 June 1923 but may be topad of any butuest date at may be topad of any butuest date at manustic whee View bases date at par 12 Aug 1918 {H 1016 at optics of bourse of the 12 Aug 1918 {H 1016 at optics of bourse of the Case where the top of the set of the set of the set of the testimed on any optices date of 30 1 Septem 1934 hours notice July in the set of the set of the set 125 000 19 May 1961 Yuan by Dominium & bauada. 15 Och 1911b/3bl 1936 at 12 mouths intice 1 May 1940 Redemarte at par.

.

HELD BY THE BANK.

Description.	Rate.	Amount.	Due.		Description.	' Rate.
Colonial Government and Municipal			5.		Colonial Government and Municipal	
Securities (continued) :						
			1.	1	Securities (continued) :	
-						
and a second a second as a						
					Newfoundland Bonds. do do	3
						312
					do Stock.	4
and the second second second	1.1.					
Grand Frunts Ruy & Canada 5 year do 2 Equip: more Bonds Grand Frunk Cothing	5	25000	1 October 19.9	Redeemate as par, tellowpany may redeem a billo on any nitrick a date on boday's while	Mar Contractor Charts and	2:
do 2 Equip nor / Jond	. ь				New Louth Walls Clock 1930/50	32
("Jordu a Frunte Lichou	?		July 1919			
			and a second			
		4			M. D Curch	312
					New Zealand Stock	
and a start of the second			1	· · · ·	do " do "1943/63.	3
				A STATE OF THE STA	do Deventures.	4
				1	a croturate.	4
Jamaica Stock.	4	luga -	15 Quandiaza	Reducedaria		
V			in the set of set	Redumable at par		
					0	4 1/2
Mauritius Deventures.	412	-		1	ausbee bity Bonds.	42
	12			Subject to drawings	Quelec Province Stock.	6
	-					3
					do Bonds.	42
			1			
			the second	in the second		

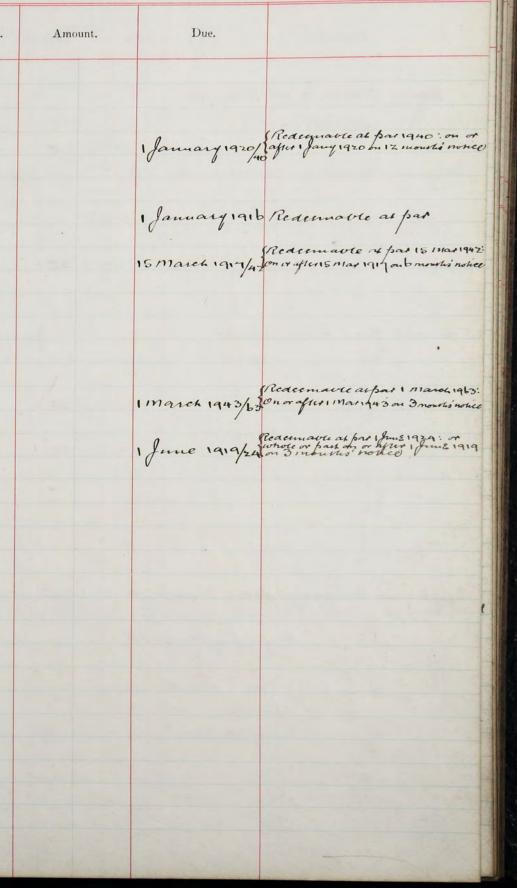
9.9

Due. Amount. January 1947 Redeemable at par 1 January 1947 do 9 May 1913/38 Redeemable after 1913 on 12 Months morie 1 July 1930/50 Konowho notice of port with 1 January 1940 Redeemable at par 1 april 1945 1 February 1945 Redemacte at pas maybe espaid 1 February 1943 Any from on of After 1 February 1943 65 Redeemate at pas bus prior to 1 August 1923 Paug 1918 construite into 47 1 August 1923 Shell 1945/53@101% of Electr. 1 april 1945 1 January 1918 Reacomate at par 1 april 1937 Redeemarke at foat I July 1919 Haef yearry drawingssuding

LIST OF SECURITIES

HELD BY THE BANK.

		1				
Description.	Rate.	Amount.	Due.		Description.	Rate.
Colonial Government and Municipal			in the second second	and the second states of the	Colonial Government and Municipal	
Securities (continued) :				A station of the	Securities (continued) :-	
Queensland tweek 1945	3-2		1 January 1945	Redeemable at par		
00 1950/70	3之.	and the second	January 1950/	Redeematte at par Redeematore at par 1 Jany 1970: on or after 1 Jan 1950 at 3 monstinetice .	Jarman Stock	3之
					7	-
	-				Jimarn Harbout Debs.	5
				3.	hinidad Stock.	4
						-
					At -	_
			*			
J. Christopher Nevis Debenhures.	42.		15 July 1929	Redematte at par	Inion of Louth africa Stock	4
Parkatal and and and 1971 1973	0		. 9	Redeemable at par bow the web to folle 1951 at par	do Dris.	4
Sarkatchewan 10 year Orts 1923.	4		1 July 1923	loow " with 4% Maig 51 at par	ta vito.	-
Surra Leone Stock.	4		15 Junes 1938/63	Repayable at par 15 fue 1963, "		man not
			1			
South Australian Bonds.	4		fangiaso , July	Redeemable at par		
	-					
Southern Nigeria Stock	31/2	1	15 marel 1930/55	Redsemance at par 1955 on or 11 april 1930 on briouris' nonce		
0		-				
and the second second second second second						
					P	
C. I. I. A. I.				0		
Lydney bity Bonds.	4	1	January 1919	Redumable at par.		
	-					-
		A CONTRACTOR	in a start of the	the second s	and the second second second second	and the



103

.

HELD BY THE BANK.

					-	
Description.	Rate.	Amount.	Due.		Description.	Rate.
Foreign Government and Municipal Securities :—			North Contraction		Foreign Government and Municipal Securities (continued) :—	
Belgian Sterling Bonds 1914.	3	375000	1939	Europe to drawings if not purchas able below par		
-						
Chinise gola hoan 1896	5	33900		Subject to drawings		
ao 1898	42	41 400		i do		
Danish Bonds.				Redeemable on 3 months Johes as to whole or part at Justuments option		
Vanish Bouds.	3	-		Givenments option		
Ezyptian Irrigation Trust Certs.	4	45000	1933	Subject to drawings		
do Preference Stock	32			Redeemade at par any time after 1910	Jurkish Guaranteed Bonds Jurkish (OHrman) Bonds Egyptian Inibute	4
do do Bonds		• ~		Redermade at par any time after 1910 Redermade at par	Egyptian stubute	
do Unified Bonds	. 4			Reasonable at par any time after 1912		
					-	
					i	

			1	
	Amou	nt.	Due.	
-				
				Martin Part and
				and in the second
	1893	900	(Videalsohareas)	all drawn, but wet paid
	1 a pa	1		, and the second s
			October 1951	

HELD BY THE BANK.

Description.	Rate.	Amount.	Due.		Description.	Rate.
British Railway Stocks :			Incoments a		County Councils :	
Barry Debenture	3	201 - 14			london Country Rock	32
					do stock & berts.	3
Excher cum 1ª Debenhure	4	10 7:29				
Furness Decenture	3				Merropourian Chocis . Certs.	22
					Minalesof Stock.	3
London & North Warmen Pref 1902.	_					
London Chathans & Dover Octenhue	3	114493			A REAL PROPERTY AND ADDRESS	
North Eastern Parps Puf.	4			The states		-
		- 11		•	" Wannichsting Otbunnes.	3
South Eastern Orbennue	3 =					
	52					
				· /= ·		

. 106

Due. Amount. 5 Oc lover 1929 Phone by trailings or orherwise do 1920 do 320 000 19 march 1920 19 in arch 1920/ Redeemate at 12 mouths whee I Lept 1949 at par after 1920 and while 1 20/21949 67000 27 June 1915/35 on or after 27 Julie 1915 at 6 moustes' 17 000 1 Mod 1917/24

)

LIST OF SECURITIES

HELD BY THE BANK.

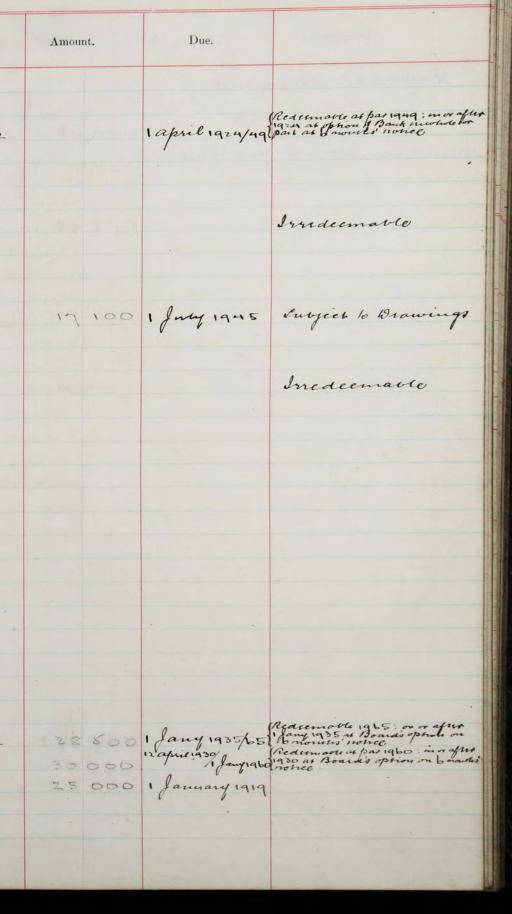
	1									
Description.	Rate.	Amount.	Due.		Description.	When granted.	Rate.	Amount outstanding 1st January, 1916.	Instalment due in 1916.	Final Instalment due
Towns :			1		Towns :—		-			
STOCKS AND BONDS					Repayable by Instalments.					
				Marine Comment		1895	34	384012 5	17 37	31 July 1945
Birtennead Stock	23		29 marchigia/	(Redermarce at par 19 59: in .	Birmingham	1894	"	3840		28 aug 1919
			/5-		Bristol	"	32	22166134		22 Dec 1954
Birmingham Rent Charge		.580			do Conservators of River Thances	1010	"	1633368		23 Jeby 1940
/ /					Cloucely Harbour Fresh.		3	22576069		29 20/26 1964
						1911/14		19415 18 1	515 7 3	24 may 1941 and a shull that we
			a state a	and a product of the state of	Raunsquie		"	7279684	1	5 Hoy + 5 May 1919 1919 2010 20 State in the
				-		1895	3 %	34123 18 8		1925
					· Worthing	1898	3	2908 8 2		1926
Liverpool Mortgage	32	25000	1250001 may 191	8	metrop" Porice District, Rec! for		3-2	86666 134	3333 b 8	
/ / /			~ / .		District Councils :					
Riverpool Gens.	24		1 January 192!	Redecemante on or after 1 Jany 1925 at Corpris option .	Repayable by Instalments.					
hwerpool berrs. ao crocu	2 1/2		1 " 1923	Redeemarte de v after 1	Blamavon	1895	34	1008 18 2	188 19 8	1920
					Broutford	"	"	1412 710	264 12	
and the second second second	1					1895/6		1324711	1109109	
boys" & London Del CHR 1927/57	ええ	13 500	1 July 1927/5	Redemate as par on broniki	Eating .	1895	"	860964	1612133	
		15.	0	invice ! .	Horwich		"	157 14 5	13 11 10	
bing Bondo	Various		1916	Lubject to drawings	Clautisant + Clautiont	1895/4	"	4409 158	379 15 11	
1					Mold	1895	"	2300	230	
					Nearh		32	564377	510 5 10	
Metropolisan Police Debenhue Clk.	3	100 015	1 / 1/1/1970		Normanby		34	311261		1925
			1 July 1920			199) (-	3	. 623799	964 6	1921
Ramsgale Chick	3	115000	lany 1915/00	Redeemarte at par at option of Corporation at these months' where until 1955		1896/7	34	475162	40191	
, array and the second	5	110000	Jung 110/32	montec unit 1955	No 12e - upon Frent.	1911	54	13102		1-5
Roshusham Stock.	1.	1	1027	Reden alla albak						
roopher harri oroon.	4		1927	Redemable at pat						
							-			
						-				
and the second se		man and man	in the second se	in the second se	and the second					

LIST OF SECURITIES

HELD BY THE BANK.

Description,	When granted.	Rate.	Amount outs 1st January	tand , 191	ing 16.	Instalment due in 1916			Final Instalment due	Description.	Rate.
School Boards :				1					The star	Miscellaneous :	
Repayable by Instalments.					-		-			,	
	-							,	and the post of	agricultural Bk & Egypt Bonds.	3 2
Barrow. in Furness.	1895	34	20626	7	9	1510 7		0	1924/30		
Buper	"		1860			62			1945		
Benwere	.,		9498			379 :			1940	Birmingham Canal Del Llock.	4
Boston	1895/6	.,	9493						1945/6	/	
Bristol		"	7825			451			1926/30		
Burton on Tent	1895	"	4792						1939/45		
Cuman to		"	3107						1925/45	Dartmouth Harbours" A" M. Bas.	4
East Ham	1895/6	"	15540			518			-	•	
hlanwist .	"	.,	5789						1945/6		
Increthy Iyafil	1896		1409						1926/46	Eastern Jelegraph Orle Clock	4
ao	1895/8	"	12795		-	120910					
Mitcham	1895/7	"	17513						1925/48		
Norton under Gannock	1895		2030						1925/27		
Rowley Regis	1896		3149						1921/46		
Wigston niagna.	1895/8		4849	1					1923/38		
									. /		
						-					
							-				
			3					-			
									· · · · ·		
										Merrey Doctor Board Och Cur.	ろち
Martin was a sure in the	-									do do	3
										ao Bonds.	4
						- it is a					
	1		-	-		1 2 2 2 2 4	-				

110



LIST OF SECURITIES . HEL

8

HELD BY THE BANK.

5

Description.	Rate.	Amount.	Due.		Description.	Rate.
Miscellaneous :- (continued)					Short Dated Securities :	
and the second states and the			and the second	and the second second		
Mchopolitan Water"B" Shock & Gents.	З.		1 Leptem 1934	On or after at par as Boaid's		
			and the second s	a second s		
	-		1			
in and the second second second			A second and			
		1.100				
				and the second second		
	-					
				n.	•	
			and the state			
	1.1					
				Į.	French Treasury Birts	5 3%
						b
						14
and the second	NY ISA	in the second	the state of the s	A		
and the second s						1
						1
				4		
	and a second	and a series and an and a series	and the second second	and the second s	and the second se	

112

		T		T
	Amount.	Due.	adamenta	
			and services and and	1
			- (Levines)	
				No.
				1
				Contraction of the local distance of the loc
				and a state
				A DATE
			No. of the second s	and a second
				and the second se
				ALL ALL
5				- I - I - I - I - I - I - I - I - I - I
14	1290-000	15 Jan 4 1917		
		8 May "		
	40000000	15		1 And a State
	bacasos	22		
	2000 000	13 July		Supplication of the
1	1000 000	17 July .		Contraction of the
1	2.000 0 00	25		
	1000000	31		al felles

.

.

LIST OF SECURITIES

HELD BY THE BANK.

	1				T.	
Description.	Rate.	Amount.	Due.		Description.	Rate.
Short Dated Securities					Short Dated Securities	
(continued) :					(continued) :	
Greek Treasury Bills .	24	A AT DE A	-			
			A			
French do (contd.)	7	2000 000	3 augustian			
	1	3000000	8			
	6	4000000	11			
		1500000	12			
		5500000	17			
		4000000	21			1
	6.	4000000				-
	i.	4000000				
		2000 000				
		2000 000	11 Oct			-
	-	2000 000				
	11	2000 000	23			
·					Provencia Brown Bills	
Italian Treasury Birts			- and - and		Roumanian Freasury Bills	
			C		1	
		2000			Russian Treasury Bills	1/2% below B. R. N.
						B.R.w.
				a survey and a survey of the		
	1.5					
-						


	A mount.	Due.		A second second
-			-	
				and the second se
				- AND - N
_				1
				No. of Lot, No.
-			1	Solution of the local division of the local
			ALC: NO	and
-				Name of Street, or other
			1 I	
				ľ
			and the second se	
on.	56000	21 Febry 1917		
~				
-				
-				
			-	

. 115

1

,

Description.	Rate.	Amount.	Due.	
Short Dated Securities				
(continued) :				
Treasury Bins (British)	u			
			and the second se	
	. A.		in the second	
	- E-			
	. 5			
	5	500000	3 May 1917	
		12 50	a stand ful	
	6	5874,00	16 Scht-	
	"	2500000		
	14	3000000	20 11 11	
			mine water	
		3		
	1 1 4 4			



RATES OF DISCOUNT, EXCHANGES,

MISCELLANEOUS PRICES, &c.

												mise							1						
	TOTAL	Dranner	CURRENCY	Y NOTES.			RATES OF	DISCOUNT				Е	XCHANGES O	N LONDON.			PRICE OF		Price	Price	Price of	Price of London	Average Daily	WHEAT,	
		BULLION, Bank of England.	RESERVE, Bank of England.		1					1	1	PARIS.	AMSTERDAM.	ALEXANDRIA.	NEW YORK.	BUENOS AYRES.	RIO DE JANEIRO.	SILVER.	Price of Consols.	of French £3%	of German £3% Bonda	U. S. A. 4 % Funded	and North Western Railway	Clearing for the Week.	Average Weekly Price.
191	6.			Amount Outstanding.	Gold Set-aside.	Bank of England.	Bank of France.	Bank of Germany.	Bank of The Netherlands	Bank of Bengal.	Bank of Bombay.	Sight per £	Sight per £	Piastres.	Cable Transfers.	Pence.	Pence.	Bars per Oz. Standard.		Rentes.	Bonds. (Apl.&Oct.)	Bonds, 1925.	Consd. Stock.		
January	5	51103	34358	103040	Lows 15 Rawgord 14	5	5	Lo	412	(I fany)) 6	24.80	10.582	9732	4.76	4932 32	11 62	268	588					61580	
V			35414				"	4	"	"	(b Jany) 7	T	10.55	97 32			11 54	27	59					49482	55/8
	19	51168	35708	99641	Low gold 15 Raw gold 14	} "		"	"	"	(12 Jany) 8		10.80		4.77	49	11 22	268	59						
			36846					"	"	(zofany)) "		10.88	9732		4 gran	nut) 11 32	之了市	59					47661	5/2
February			36938				7	"	1)		"		11.30	97 32				27	583					46266	58/-
	9	54280	39864	98056	Low gold 15 Raw gold 14	\$ "	.,	••	.,		"	28.09	11.27	14+	4.768	4932	11 56	27	58 16	-				48002	
	16	54820	40 704	98817	Low gold 15 Raw gold 14	}	.1	"	.,	.,	.,	28.01	11 "272			1		2615	5816					4-5920	
	23	54987	40930	99345	Raw gold 15 Raw gold 14	3 "	"	"		"	"	and seen	11 .18 2	14		8	44	とつ話	584		<u>`</u>			44420	
March	1	56110	41253	100 893	Raw Gold 15 Mars Gold 14	} "	"	"	"		"	28.01	11.19	9732	4.77	4932 32	.12	とし話	ราชี					46498	58/2
	8	56078	41424	102467	Low gold 15 Anw gold 15 a. S. a. 14	\$ "			"	."		28-123	11.262	97 32	4.768	4932-10	11 58	27	57 =	4				48112	54
	15	55128	40666	103443	Raw gold 15 in S.a. 14	* "						28.38	11.30	97 32	4.761	4932	11 50	2716	5716	-		-		43151	\$ 72
	22	55970	41516	104503	Ranfield 14] .						28.35	11.222		4.77	4932-32	1146	278	574					46063	
	29	56662	41534	106691	в п			.,				28.44	11.172		4.771	4932	0	28 15	,,					43609	
april	5	56466	41041	109437		"				.,	"	28.50	12 11 11 12	"		49 12	h	293	57					53020	51/
	12	57922	42714	111019		.,	"	"	"	(15 april)	" (14 apl.)	28.80	11.19	"	"	41932 -12	"	298	574					4-9846	/8
	19	59965	42383	113742		"	"	"	"	4	1	-28-42	11 . 28 2		"	4832 32	"	304	"					49449	55/ -
	26	58924	43271	116244		"	"		- "	"	"	28.35	11.345	2	. "		11 48		578					58821	2P1 -
May	3	57469	41586	117160		~	"	"		"	.,	28.30	11.45		4762		11 50		57					50293	/3
	1000		43387			**	"	"	"	"	"	28.28	11.622	L "	7			362						49400	55/
			43873				"	"	••	**			11.48		"		12 64		574					48098	/5
	-		43739			"	u		.,	"	" (25n)ay)	¢.	2 11.20				12 64					,		+6716	
0			43276			"		"	"	(i fime)	Ь		2 11.48				- 12 64							46729	
June			44536			~	"	"	"	Ь	"		11.43		4.76 1							+		49494	
			44672			"	"	"	••	"	(i E fume)	1	11.402		"	., 30	12 64	30 \$						48395 45946	48'
			44943			"	"		"	(22 June)	2	-	2 11.452				12 64								
	28	61379	43930	122099	·· ··		"	~	"	2	"	28.13	2 11.502	"	4·76	6 "	12 64	318	608					4-14-36	16
																			1.5						
												1													
												2 million													-

121

122

.

RATES OF DISCOUNT, EXCHANGES,

MISCELLANEOUS PRICES, &c.

											Contraction and	,	MISC.	ELLAND	005 11	10110, a	0.			H	11	11			1	-
														E	XCHANGES OF	N LONDON.			PRICE OF		Exch	anges on	hondou	Price of	Average	Warner
		TOTAL BULLION, Bank of England.	RESERVE, Bank of England.	CURREN	CY NOTES.			1	RATES OF	DISCOUNT.	1		PARIS.	AMSTERDAM.	ALEXANDRIA.	NEW YORK.	BUENOS AYRES.	RIO DE JANEIRO.	SILVER.	Price of Consols.	Price of French £3.%	Prio c of Corman £3.%	of U. S. A . 1 % Funded	London and North Western Railway	Daily Clearing for the	WHEAT, Average Weekly Price.
1916	;.			Amount Outstanding.	Gold Set-asi		Bank of England.	Bank of France.	Bank of Germany.	Bank of The Netherland	Bank of Bengal.	Bank of Bombay.	Sight per £	Sight per £	Piastres.	Cable Transfers.	Pence.	Pence.	B a rs per Oz. Standard.		Rentes.	(April & Oct.) Petrograd	Bonds, 1 925 . Christiania	Consd.	Week.	
Juny	5	60322	42406	0 12381-	Low good	15	5	5	5	412	5	5	28.13	11.49	9732	4.7616	4832	12 48	3012	618					68112	46/3
	12	59397	41859	124 680			"~~~~	"	"	"	"		1	11.492	"	.,	48 32	12 50	292	608					53305	
	19	56951	39441	124983	5 "	"	13 July) b	"	"		.,	(13 July) 4		11.49		4.762	48 32	12 40	298	588					48356	
	26	56376	38781	12548	0 "		"	"				"		11.52		"	4832	12 42	30 8	598					48111	
august	2	54884	3667-	1127676	• •		v	"	"	".		"	28134	11.51		4.767	48 32	12 64	3012	588					48423	
	9	56551	38854	12868-	1 "	.,		"	"	••	4	"	28.14	11.513	"	"	48 32	12 48	3175	588					46867	
	16	57414	40158	129948				"			"	"	28.17	11.532	97 32	4767	4832	12 46	31 16	59	•				46118	
	23	57147	4006	129444	• "	"		ų		"		(17 aug) 5	28.114	11.54		4.761		12 64	31 5	59 %				_	43192	
	30	56198	38491	129 650	`		"	"	. "		.,		28.032	11.582	.,	4.762	4832		32	593					42862	59/-
September	Ь	55342	37528	130431	. "	*	"		"	"			28.014	11.714		4.7616	48 32	12 64	322	592 xa	23.68	146	17.35		49763	544
	13	54696	37025	130961	"	"	"	.,	"	"	(14 Left.)		27.872	11.69	"		49 32	1230	328	604	23.722	150 2	17222		45559	
	20	54 579	37056	13060-	\ "	"	"	.,	"		6		27.862	11.66		4.762	4932	12 54	328	60	23.692	147	17.172		47550	59/1
	27	53553	35467	131525	5 "	.,	"	• •		**	.,	17	27.87	11.66		4.7616	4932	12 26	3215	603	23.78	152	17.10		46559	54
October	4	54630	36016	13299	"	••	"	"		"	7	(7 Och)	27.75	11.642	97 32		4932	12 64	32 %	593	23.662	1498	17.123		56231	
	"	55696	39292	13462-	1 "		"	"	"	"	" (12 Och)	b	27.824	11.65	"	"	50 32	12 18	328				リア・フシュ		54480	
	18	56455	38237	134934	÷						7		27.792	11.61		"		1264					17.122		564-71	59/7
		56063	•			••						-	27.80	11.60									17.142		50298	
November	1	51363	37580	137185	8								27.78	11.61					322			156			52514	
	8	56495	37773	3 139 072	2	••	v	••			(a Nav.)		27.794	11.63			and the second						17.132		52007	
		56476					15	۰.					27.793	· ·									17.232		53721	
		56408						17	"	4	"	"	27.79	2 11.67									17:27を		53952	
		56043				_	"	"	. "		"	" (30 Nov)		11・672		"							19:252		53770	
December	Ь	55943	36534	+138568	5 *	~	n	"	"			8	27.80	11. 664	*	"							17.063			71/3
		55106					"	4	. "	a	"	"	1	+ 11.651/2		1	52-16	12 2 64	368	"	22.37	1633	17.00		53273	
-		54348					"	"					11	11.673/4	+ "	"	5124	122	36:36	55%	22.57/2	1561/8	17.06		53839	100 C 100 C 100 C 100
	27	543.5	33079	150144		4	u	4					27.81	11.678		۰.	52	1264	362	.,	22.332	154 4	17.072		66253	74/8
																				-						
1.1.1									-				1													

123

125	CKLY ANALYSIS OF "OTHER PRIVATE DEPOSITS." WEEKLY ANALYSIS	S OF "OTHER PRIVATE DEPOSITS." 126
	Jan 12 Jan 19 Jan 26 Jeby 2 Jeby 9 Jeby 16 Jeby 2 July 2 July 10 Jeby 2 July 12 July 1	26 ang 2 ang 9 any 16 ang 23 ang 30. Lept beleft 13 Left 20 lept 27
India Audit Roll Private Drawing Office	93 b5 54 45 42 39 37 34 34 33 32 31 417 India Audit Roll 393 96 bb 5- 385b8 37520 3b379 34533 32424 31108 29669 30918 29547 28514 28754 28811 27844 Private Drawing Office	7 48 44 41 39 38 3b 35 33 33 19 24132 40467 44653 46516 49383 52197 49128 50200 51813 7 3826 3700 3336 5038 3743 4304 4053 6693 5920 11 433 396 277 271 257 670 43 300 267
Bankers Traders Western Branch Deposits . Law Courts Branch Deposits . Bank Stock Dividends Charges, &c., Due and Unpaid	$\begin{array}{c ccccccccccccccccccccccccccccccccccc$	$\begin{array}{cccccccccccccccccccccccccccccccccccc$
Rebate gives to a Blig Borison and Rebate of Interest on Short Dated Securities Bank Prov ^{dt} Soc ^{ty} Dep. a/c . , , Int. on Dep. a/c Suspense Accounts :-	z b b b 5 2 10 10 10 10 10 Rebate of Interest on Short Dated Securities 1103 1102 1268 1394	$\begin{array}{cccccccccccccccccccccccccccccccccccc$
Notes and Post Bills Manageme ^{nt} of Chinese Loans "Belgian " Stock Frauds Profits in Suspense "No. 2	b b	8 10 10
Unappropriated Profits Interest on Treasury Bills , ^{due to} G ^{ovte} / _a F ^{oreign} Try Bills Interest on Funch Income Bills Interest on Funch Income Bills From Security South Julass	$\begin{array}{c ccccccccccccccccccccccccccccccccccc$	4 4 4 4 4 4 4 3 223 223 223 223 223 223 223 223 0 40 12b 2qq 342 342 342 342 342
		949160 55217 59308 63768 65975 70905 66780 69569 68772 -
India Audit Roll Private Drawing Office . Sun ^{ds} Pub. D ^{rg} Office . Irish and Scotch Banks . Country Branch Deposits :—	4 30105 33492 30129 31418 31199 32301 31402 32160 37787 38658 41287 Private Drawing Office 54238 54200 53596 57043 9 8709 6092 9079 6930 6909 8025 5017 6039 3933 4185 10210 Sunds Pub. Drs Office 9086 10983 10731 971	3 54 50 48 47 46 414 43 43 43 559825 57999 552675628 59776 5742253719 57 554 60451 1 7920 590513186 4636 4642 5443 7335 8084 6524 1 354 343 319 320 241 426 282 451 390
Bankers Traders Western Branch Deposits Law Courts Branch Deposits Bank Stock Dividends .	8 5384 6520 6021 5549 6452 6249 7231 7508 8163 8698 Bankers Bankers 5439 511 5371 5724 3 1097 336 268 66 26 Traders 1036 531 533 531 533 531 533 533 531 533 <td< td=""><td>7 15 14 13 10 10 12 12 12 12</td></td<>	7 15 14 13 10 10 12 12 12 12
Charges, &c., Due and Unpaid Rebate	b 294 292 286 365 534 534 533 533 814 814 1103 Rebate	$\begin{array}{cccccccccccccccccccccccccccccccccccc$
Notes and Post Bills . Manageme ^{nt} of Chinese Loan ,, Belgian ,, Stock Frauds Profits in Suspense .	b b	8 8 8 8 8 8 8 8 8 8
", No. 2 Unappropriated Profits Interest on Treasury Bills ", ^{due to} G ^{ovt} ola F ^{oreign} T ^{ry} Bill York Penny Bank Guas ^{EL}	3 223 223 223 223 223 223 223 223 223 2	$\begin{array}{cccccccccccccccccccccccccccccccccccc$
	tay security de 6.0.	29 78737 7535280475 13512761997471172671 7643 80822

	0
	411
1	Cold
-	00000

127						Bar	Gold			128
Week end	ing	hondon ŧ	Ortawa. to	Ottawa '	South africa	New Zealand	Judia to	Borneo (In transit)	West africa	Jotal to
January	5	4252110	109684	54802	29823627		1638365	20103		35898691
1 1	12	4742048	153666	103674			1459147	20103		36860275
-	19	5433392	153666	103 674	30536428	10000	1270766	13463		37511389
	26	4889607	153666	103 674	31140773		1197329	13463		37498512
February	2	5593305	153666	103674	31 158 714		1262585	18518		38290462
9	9	6271499	153666	103674	31836912		1262585	18518		39646854
	16	6310932	153666	103674	32283742		1382922	18218		40253254
	23	6863028	153666	103674	32 603 264		1382722	28365		41 134719
march	١	7006762	154855	103674	33 186 985		1445887	28365		41926528
	8	9028154	154855	103674	34 430 426	-	1445887	28365		43191361
	15	7345420	154855	103674	34 952 290		1559 502	22125		44 137866
	22	7915340	154 855	103174	32385446		1559502	24902		42 143719 -
	29	8567771	154855	103674	33053298		1620644	24902		43 525144
april	5	8335209	154855	103674	33965395		1620644	31216		 44 210 993
1	12	9131952	154855	103674	34896890		1620644	26161		45934176
	19	9131377	154855	103674	35686210		1738530	16314	307160	 47 138120
	26	9131377	154855	103674	37570068		1738530	24 788	310697	 49033989
May	3	11930255	154855	103674	34570068		1803698	30942	311361	 48904853
	10	15 941093	154855	103674	32345445		1803698	20942	369747	50539454
	17	19741854	154855	103674	28974475		1921991	29120	439 678	51365647
	24	19738386	154855	103674	29772168		1921991	29120	439678	52159872
	31	15725148	4000600	4000000	27495959		1987526	33723	467983	53710939-
dime	7	15510858	4602925		28821852		1987526	33723	491579	 54448463 '
	14	11 515824	3904511		32484209		2103616	27409	565065	50 600 634 ;
	21	12524298	5369944		30154268		2106719	26948	565065	507472422
	28	10521631	5369944		31070318		2955906	26948	575653	50 5 20 400
Juny	5	10519915	5370719		30087945		2955906	31283	609144	49574912
	12	8527590	5370719		30507375		3349471	16951	650227	48422333
	19	9829549	5370719		25792931		3741060	23467	589300	45347024 =
	26	8456247	5370719		25668711		3862075	23467	613873	43995092
august	2	8045339	5370719		24993057	,	3862075	23639	536713	42831542
U	9	7625957	5370719		25774366		3931191	12626	439878	43157737
	16	7821961	5860948		26 -72 283		23597423	11291	321783	44019457
	23	6842696	10786860		25688443		4047108	16996	330834	47712937
						1		1 dece		

Bar

Gold

Week end		hondon to	Ottawa. to	Ottawa Covs.	Lours aprica		- India to	Borneo (In transit) to	West africa	Malta (Lovo in Wansit)	Jotal to
august	30	4.449.437	10786860		27175495		4115 282	16996	270900		46814970
Leptember		3952598			22398841		4606111	21187	270 900		45974922
		3048523			22574181		4606111	14671	220135		45188906
	20	3142668	10047877		25324584		4724027	19484	152 574		43411214
					2761696-		5216933	14 709	118030		44770235
October		1757264			27515019		5321157	17411	118 030		45759867
	11	2787402	11030986		27519196		5321157	17411	69757		46745909
	18	3834048	14960206		22729975		5811117	11706	96244		47 443 296
1					21614 024		5998508		116851		47061455
Nour	1	4369288	15451173		21338683		5998508	24070	116851		47 298 573
	8	2463822	19374214		1944041-		5998508	24070	116 851		47417882
		2 977 601			18 582 329		6 124474	19879	200279		47356513
	22	3486184	14451951		23049728		6124474	19801	200 279	50000	47382417.
	29	3985739	9451951		27128 889	and and and a	6188717	19801	255080	20000	47080197
Decomber	Ь	3992209	9457485		26254717		6681889	24186	255080	50000	46715566
	13	4018 539	9457485		24957273		= 7175429	17391	255080	50.000	45931195
	20	4534815	9451485		23622627		jegg bob	23195	321678		45259406
	27				23062474		7299606	17626	325926		45229866
	-										
						*					
							1				
			-				-				

BANK RATE 5%				ВА	LANCES		1	* \$2.0	00 of which	* 1 4000 gash	with OPER	RATIONS.	6.			
December 1915 January 1916.	Variation from previous Wednesday.	Wednesday, 29	Thursday, 30	Friday, 31	Saturday,	Monday, 3	Tuesday,	December 1915 Januard 1916.	Thursday,	, Friday,	Saturday,	Monday,	Tuesday,	Wednesday 5	y, Week's Total.	
Jssue Department. Gold Bullion		38012				38084	58082	Jssue Department.		3 1 Ban sapica) 17 Bans:		3	4	Bans (Safrica) 81 Bans Bonno	Bars Safriea Bars Lukia Sars Hawa. Bars Manneo	835
" Coin . Silver	- 233	1332b	13100	12760		11867		LIGHT COIN sent to Mint	Bars 2	8 Ibars: ~		(m) (ott) 30	-			
Bullion Total	+ 425	51 338	51131	20812		49951	50206	$ \begin{array}{c} GOLD \\ \hline GOLD \\ \hline COINED \\ \hline COIN (+ or -) \end{array} $	- 226	- 340	_	- 893				3
NOTES TOTAL Vizwith Public	+ 212		69 581		-	68401			208 America 100 Spann 50 Barrada * 4. Setaside	3 2usa * 216		secasial ya	Roliased Ta Canadia Bk of Commerce 300	0	IMPORTS Mechanica 400 Cetanica 1050 EXPORTS 708 Net decrease in Coro	1278
", Bank	+ 212 + 213	35309				35289		+ '7 TOTAL BULLION (+ or -)	Switzerland Sc	"Holland 65 "Liveden 23 - 316			+ 255		From Home Cuculation	417
Banking Department. Audit Roll Exchequer	= - b4	500				256	1914	+ '2023 Discounts					-			
PUBLIC Public Deposits - 3458 49b77 Other Public Deposits Supreme Court	- 6903 + 3488 + 21	28967	17998 28249	30321		23172	19 890	$ \begin{array}{c} + 13425 \\ - 977 \\ + 64 \end{array} + 58200x \begin{cases} L \\ C \\ \end{array} $				-				
PRIVATE Council of India +13240 111973 Council of India Bankers Other Private Deposits		1954	1731	55677		40275	2423	+ + + + + + + + + + + + + + + + + + +				81	-			81
DEPOSITS TOTAL	+ 7575	000	74794	805	-trap	75411 2596 167239	2574	$\begin{array}{c} + & 59' & OFF \\ + & 1958 \\ \hline + & 3578 \end{array}$			- Lago	81				81
Post Bills Capital & Rest	- 1	17865	17865	18	Mole	17865	18	TOTAL DISCOUNTS (+ or -)	-	-	k Hele	- 81		_	-	81
	+ 9799	-			Jank	185122		$\frac{1}{1+3^{b}\gamma^{g}}$ Advances $\int_{L} \int_{0}^{B}$	bqc	310	Bau		-			1000
Government Securities Deficiency Advances Ways & Means ,,	-	18840	18840	18840	.,	18840	18840	$= On \left\{ \begin{array}{c} \\ \\ \\ \\ \\ \\ \\ \\ \\ \\ \\ \\ \\ \\ \\ \\ \\ \\ \\$	164	1033 301		24	13	16		1250 346
+ 151 2955 Discounts { London Country	+ 151	14000 2955 2245	2955			2874		81 } 81	854	1644		34	13	51		2596
+ 4757 27437 Advances { London Country 30392 Unproductive Securities	+ 4989 - 232 - 632	4227	21512 4000 930	3998		22 619	22066 3792 3683 781	$ \begin{array}{c} - 1144 \\ - 544 \\ + 356 \end{array} $	2552	2 14		246	100 466	750		850. 3398
Other Securities SECURITIES TOTAL	+ 5350 + 9626	81239	90449	97734		88767	87425	+ 6186 C + 4753	227	303		286	39	5		860
Rev. Adves Notes Int. Antd 230 Sundries 215 Cash in Gold Coin	+ 213 - 33	34479	34-237 91	33969		33112		TOTAL ADVANCES - 1149 (+ or -)	- 1925	+1327			- 592	- 824	-	2512
Silver Coin Reserve Total	- 7	56	53	62		73	10	+ bo Discounts & Advances + 1_{4+}		2 131901			- 592 88463			8020
TOTAL ASSETS	+ 9199					33 329		-1075 LONDON Payments	102830	- 139		173680	+ 3b	81479	57:	8465
Total Bullion London Silver—Available	+ 385	51476	51275	51020		50168	50 4 18	-LOSS SOVEREIGNS- LONDON		\$ 10710		-	10062	-		13 23
PROPORTION		In Mint 50 21.4	In Mint 323 20.3	18.1		3 minut 50.	J=minta2 20.3	- ··· CLEARING HOUSE	51010	59041		80800	57073	59978	307	902

BANK RATE 5%				BA	LANCES.			OPERATIONS.										
la 1010	Variation from previous	Wednesday,	Thursday,	Friday,	Saturday,	Monday, .	Tuesday,	0	1010	f Thursday,	Friday,	Saturday,	Monday,	Tuesday,	Wednesday	WEEK'S Total.		
January 1916.	Wednesday.	5	Ь	7	8	10	11	- Je	annary 1916.	16	7	8	10	11	12	Bausetrica 1056		
Issue Department. Gold Bullion	+ 891	38 903	39.05	38 0 40	19.00.1	5- 0-55	40.0		ssue Department.	Bars (SA) 4		Bars (SA / b		Rece 17	DausCalicator	" India 5]		
" Coin .	- 1308	12 018	38954 11826	11665	11 723	11 877	11 610	- 408	Light Coin	5003 (06) 49	Bars(EA) 9	+ (Judia) 7	Bars (ott) 50	15440				
Silver					1				LIGHT COINsent to Mint SOLD				0.0.0	Bars 20	inte:	Bais ottawa. 6 Bais 207 Lightboirs 9		
Bullion Total	- 417	-		- 1				-	COINED	hightfour '2				Right boin 2		950		
NOTES TOTAL	. (50780		. 1		1	- 492	\mathbb{C} COIN (+or -)	- 192	Released % Jundea Jola Star	¢	Released Da	Releand To		IMPORTS Nil Reteared 675		
			69230	69018	pd14]	09349	68879		-	Jospan 150	Reserve + Set and Ja Judia Paper	4	Joasa 20	Joursa 175	Cepanida	EXPORTS 586		
Vizwith Public	- 114		34989					- 67	Dense Deserves	·Canada 54	Setaridega Egypt 100			1017/				
,, Bank	- 303	34176	34241	34228	34555	34658	34 362	+ 18	(+ or -)	- 141	- 152	+ 69	+ 202	- 470	+ 590	+ 98		
Banking Department. Chort issued to Quidit (Audit Roll	- 744	256	256	256	256	256	256		Banking Department. Discounts									
PUBLIC Exchequer			39125				193	- 686	(T			_		-				
+8480 58157 Other Public Deposits Supreme Court	- 7192	21175	24 472	25260	21262	18212	21 364	+ 18										
(Council of India	- 763	58157	64268 1296	56 2999	56153	56419	51 125	- 1	40									
PRIVATE Bankers - 6138 105835 Other Private Deposits	- 4068	32021	28574	28185	30925	32245	32 534		13 - 167 (L	43	25		3	>		71		
- 6138 103835 Other Private Deposits	+ 1961	72 623	69 896	68851 762	6874-9 884	69883	71203	- 14		-15								
DEPOSITS TOTAL	+ 2342	163 992	164 034	155224	156936	160 785	156 793	- 7'	99	43	25		3			71		
Post Bills Capital & Rest	+ 11	17936	12936	18	18	18	18		TOTAL DISCOUNTS (+ or -)	- 43	- 25	_	- 3		_	- 11		
									Advances									
TOTAL LIABILITIES	+ 2413	181 946	181 988	173178	174890	178739	174747	- 119		*	500				45	545		
Government Securities Deficiency Advances	-	18 840	18812	19811	19811	19811	19811	+ 97		158	63	236	270	1645	232	2604		
Ways & Means "	-							=		100	374	7	5		5	488		
Treasury Bills	- 81	2874	2831	13028	13028			- 97	יי ו' ו- יו	258	939	. 243	272	1645	282	3637		
- 81 2.874 Discounts Country	- 1998	2164			2096	2094	2094	-	5	bqo						1000		
- 2512 24925 Advances { London 27799	- 514	3 713	20 631	3514	4179	4079	4069	+ 3:	$\left\{ \begin{array}{c} + \eta \\ s \\ b \end{array} \right\} + 1205 OFF \left\{ L \left\{ \begin{array}{c} B \\ s \end{array} \right\} \right\}$		487	276	82	129	225	1248		
21199 Unproductive Securities Other Securities	- 37 + 5302	408	487 86993	1 112	871	941	1041,		C	49	4.1	210	102	1	6.65	127.		
Securities Total	+ 2672								-	753	198	276	184	139	225	2375		
Rev. Advs 134 Int. Antd 192 (Notes	- 303		34241			12/2/2012-1		+ 181	TOTAL ADVANCES	- 495		- 33	+ 88	+1506	+ 57	+ 1262		
Sundries 82 Cash in Gold Coin	+ 30	112		1 1 1 1 1 1 1 1 1 1 1 1 1 1 1 1 1 1 1 1	128	-			Discounts & Advances		+ 114	1	1	+1506		+ 1191		
408 Silver Coin	+ 14	70	64	57	95	95	89	+ 19				1 1.	FRAFE			438845		
RESERVE TOTAL	- 259	34 358	34407	34 412	34 778	34858	34 541	+ 18	LONDON Receipts Payments		105199					437582		
TOTAL ASSETS	+ 2413	181 946	181 988	173178	174890	178739	174747	-719		+ 439				- 396				
Total Bullion	- 373						50 b08	- 49.										
LONDON SILVER - Available		-	30 940 3mm int 54					- 1	LONDON	9716	9595	9632	9759	9472	9075	- 844		
PROPORTION	5	20.9	21.0	the second s			J= mint 25 2 2.0	+ 1.1	CLEARING HOUSE	The	52.01.	a51-51	a harris	11000	50050	Salaad		
									SHARING HOUSE	50080	52914	420 00	40 141	40993	30124	296894		

BANK RATE 5%	BANK RATE 5%. BALANCES.										OPERATIONS.								
P	Variation from previous	Wednesday,	Thursday,	Friday,	Saturday,	Monday,	Tuesday,	1			f Thursday,	Friday,	Saturday,	Monday,	Tuesday,	Wednesday	WEEK'S TOTAL.		
January_ 1916.	Wednesday.	12	13	14	15	17	18	Ja	nu	ary_1910	5. [13	14	15	17	18	19			
Issue Department. Gold Bullion	1 000	2				1		Alg	ssue I	Department.					Barssafrica) 9	Barsa 634	Bar	Sapica 643 Banco 7	
	+ 952	39855	40 005	40012	40013	40013	40072	+ 217	Donor	${}^{\rm HT} \begin{cases} Bullion \\ Light \ Coin \end{cases}$	usaflorn) 150	Bars (Bornew) -7	Bars 1		usabortott 9 50	HSA. Coin(OHa) 49	4 S.a	Coin Othawa. 249	
" Coin . Silver	- 854	11 164	10 3 4 8	10327	10 329	10 391	10 198	- 966	LIGHT	Light Coin COINsent to Mint	(Ollaws)								
suber		EV.C						GOLD				-							
BULLION TOTAL	+ 98	51 019	50 3 5 3	50 339	50 345	50 404	50 300		COINE		- 9.1		+ 5	+ 62	- 195	- 17	_	983	
Notes Total			68 803					-749	COIN	(+ or -)	816	Released.		02	1	,	IMPORTS Reliand	175 300	
					K I						Jo Spain 350 "Canada 51	Jo Helland - 53			2045.2. 100		Exports	648	
Vizwith Public		34 338						- 224				Ja Nall Bank			"Homand. 10 "Ganada. 9	Do Horrand 250	Total decrease To Stome Given	lation 88	
" Bank	+ 955	35131	34578	34703	34 902	34903	34606	- 525	Т	COTAL BULLION $(+ \text{ or } -)$		- 14	a de la companya de la	+ 62	- 134	+ 666	-	83	
Banking Department, Chostismed to andit Rote.	=	256	256	256	256	256	256	= Bi	anking	Department.									
Find their	- 303		158	148	138	125		- 54	-] ~	Discounts									
PUBLIC Other Public Deposits		20075	19 632	24925	28634	55310	33354	+ 300	1-2	27330N C				-					
-4604 53553 Supreme Court	- 77		55240					- 21											
PRIVATE Council of India	+ 549	1740	1527	1513	1605	1843	1684	_ 51											
- 1758 104077 Bankers Other Private Deposits	- 112	31909	30586	30653	34118	32127	31308	- bo		1.			30	2				32	
, Concert Private Deposits	1655	7.2	. 1	1024	1011	988	957	+ 43		OFF C		-							
DEPOSITS TOTAL	- 6362	157630	1561.08	156723	159 452	159 689	158438	+ . 80	8	1. 194		-	30	2			-	32	
Post Bills	+ 5	17 960	24						То	TAL DISCOUNTS							-	37	
CAPITAL & REST		17960								(+ or -)			- 30	2				~~	
TOTAL LIABILITIES	- 6332	175614	174092	174707	177436	177 673	176422	+ 80	8	Advances	1								
Government Securities	+ 971		19811															1248	
Deficiency Advances		1	Jon	1	1011	19811	19811	-			16		12 206	436	113	571 43		336	
Ways & Means ,, Treasury Bills	- 977	13028	13050	13 038	13028	15		-			87		2016			45			
2803 Discounts London	- 7'	2803	2803				and the second se	= 32	2-1-	4.4	103	100	218	436	113	614		1589	
Country	+ 901			the second se					5			500				° 45		545	
+ 1262 Advances Country	+ 361	3492 4074	219912 4160	4076	4 282		21 59b 3006 4012	- 51-	2]-3	$S \gamma \mathbf{q}_{OFF} \left[L \left\{ L \right\} \right]$					-				
28990 Unproductive Securities Other Securities	+ 543	951	931	1608	2153	204.5	3293	+ 234	2		138	· 141 84			63	161		855	
			76 573					- 37.		10 12				226	44				
SECURITIES TOTAL Rev. Advs 484	1388	140 200	139297	139849	142346	142789	141556	+ 1356		OTAL ADVANCES	139		1	360	107	208		1757	
Int. Antd 191 (Notes	+ 955	35131	34 578	34703	34902	34 703	34606	- 525	10	(+ or -)	- 36	- 625	-	+ 76	+ 6	+ 406	-	173	
Sundries 276 Cash in Gold Coin 951 Silver Coin	+ 82	194	144	89 66	90	85		- 271	Discoun	nts & Advances	- 36	- b25	- 30	+ 74	+ 6	+ 406	_	205	
		89	73		98	98		+ +		Receipte	6.051	100100	15 ichs	50.05	h	Solah		494 959	
RESERVE TOTAL	+ 1056	35414	34795	34808	35090	34 886	34866	- 543	LON	$\mathbf{DON} \begin{cases} Receipts \\ Payments \end{cases}$		109690						494652	
TOTAL ASSETS	- 6332	175614	44 092	174707	177436	177 672	176 4 22	+ 808			- 467	1				+ 674	+	309	
										SOVERFICKS	- 401		1 100		1 10		Т		
Total Bullion	+ 199	-	50 570			A.		-772	,	Sovereigns	\$120	7973	7974	7976	7858	9855	-	1220	
LONDON SILVER - Available		From Mint 41	Jummet 55	In Mint 55	In mint bo	3mmmet 40	Furmint 35	+ 3											
PROPORTION	+ 1.P	22.5	22.3	22.2	22.0	21.9	22.0	5	CLE	ARING HOUSE	48115	51227	46270	49032	46494	50097		291235	
State of the second sec	1	-	1			1									- 41				

BANK RATE 5%				BA	LANCES.			* hypothecated 7 - Brofstuly in Dachauge forforceigns OPERATIONS.									
January 1916.	Variation from previous Wednesday.	Wednesday,	Thursday, 20	Friday, 21	Saturday, 22	Monday, 2.4	Tuesday, 25	January 1916. Thursday, Friday, Saturday, Monday, Tuesday, Wednesday, WEEK's TOTAL.									
Jasue Department. Gold Bullion " Coin . Silver .	+ 900 - 983	40755	39763	39819	39890	39 899 10 358	39905	- 350 - 350 - 350 BOUGHT {Bullion Light Coin Light Coin Light Coin Light Coin Light Coin Bars (5.A) & Bars (5.A)									
BULLION TOTAL	- 83	5093b	50 713	50 724	50597	50 259	50119	GOLD Sold * Bars * 1000 COINED * Bars * 1000 * Bars * 1000 - 812 COIN (+ or -) + 7bg - 45 198 349 - 144 + 909 + 942									
NOTES TOTAL		69386	69163	bg 174	690.47	68707	68569	Set avide Junit Stande / hard (/ hard / hard									
Viz.—with Public ,, Bank	- 428 + 345	33910 3547b	33 863					- 212 - bos Total Bullion (+or-) - 223 + 11 - 127 - 340 - 138 + 1658 + 841									
Banking Department Chors innes to augus Audit Roll	- 25b + 191	363		351	346	341	3 54	Banking Department. Discounts									
PUBLICExchequer+ 592159474Other Public DepositsSupreme Court	+ 853 + 4917	24992	27938		34335	37051	38450	$\frac{+4543}{-3525} + 9520x \begin{cases} L \\ C \\ 2 \\ 2 \\ 2 \\ 2 \\ 2 \\ 2 \\ 2 \\ 2 \\ 2$									
PRIVATE Council of India Banhers	- 40 + 551 - 1841	2 291	62 340 2129 26 967	1869	1943	1988		- 27 - 410 + b85 - 849 - 849 - 5									
- 3294 100 183 Other Private Deposits	5	68 424	677774	66 831	66743	66577	bg 300 543	$ \begin{array}{c} -1124 \\ -374 \end{array} \\ \end{array} \\ \begin{array}{c} 0 \\ 0 \\ 0 \\ \end{array} \\ \end{array} \\ \begin{array}{c} L \\ 21 \\ C \\ \end{array} \\ \begin{array}{c} 25 \\ 1 \\ \end{array} \\ \begin{array}{c} 112 \\ 25 \\ 1 \\ \end{array} \\ \begin{array}{c} 112 \\ 25 \\ 1 \\ \end{array} \\ \begin{array}{c} 112 \\ 125 \\ 1 \\ \end{array} \\ \begin{array}{c} 112 \\ 125 \\ 1 \\ \end{array} \\ \begin{array}{c} 112 \\ 125 \\ 1 \\ 125 \\ 1 \\ \end{array} \\ \begin{array}{c} 112 \\ 125 \\ 125 \\ 125 \\ $									
Deposits Total Post Bills Capital & Rest	- 9	160 257 15 18 000	15	15	15	15	15	$\begin{array}{c ccccccccccccccccccccccccccccccccccc$									
TOTAL LIABILITIES	+ 2658							+ 113 Advances + 113 (B 100 975 430 1455									
Government Securities Deficiency Advances Ways & Means "		19811	19811	19811	19811	19811	19811	$= 0N \begin{cases} L \\ s \\ C \end{cases} 443 301 115 33b 11b3 252 2b10 \\ Sb 50 12 118 \end{cases}$									
Treasury Bills - 32 ユニアニ Discounts { London Country	- 32	13028	13028					- +b]- +2 543 1282 165 978 1163 252 4183									
- 173 <u>Zb014</u> Advances London Country <u>Z8785</u> Unproductive Securities Other Securities	- 152 - 21 + 1273 + 1296			4039	1342	24064	25302 3089	$ \begin{array}{c} + & 4 \\ + & 3241 \\ - & 964 \\ + & 2210 \\ - & 964 \\ - & 161 \\ - & 889 \end{array} \end{array} \right\} + 2210 \\ FF \left\{ \begin{array}{c} L \\ s \\ c \\ \end{array} \right\} + 2210 \\ C \\ s \\ C \\ 3b \\ 3b \\ 3b \\ 3b \\ 3b \\ 948 \\ 52 \\ 10 \\ b2 \\ \end{array} \right\} + 255 \\ 4 \\ 57b \\ 1194 \\ 1194 \\ \end{array} $									
SECURITIES TOTAL Rev. Advs 1797	+ 2364							+ 579 TOTAL ADVANCES									
Int. Antd 147 Sundries 230 2224 Cash in Silver Coin	+ 345 - 78 + 27	3547b 11b 11b	35300 103 130	bg	35437	157	148	$\begin{array}{c} -b \circ s & (+ \circ r -) \\ + 32 \text{ Discounts & Advances} \\ + 32 \text{ Discounts & Advances} \\ + 354 + 11 \text{ b} \text{ s} - 850 + 418 + 1128 + 186 \\ + 2421 \end{array}$									
Reserve Total	+ 294	35 708	35533	35554	35761	35329	35 242	-466 LONDON Receipts 82284 75493 69654 57063 50089 55544 390127 Payments 82466 75430 69513 57342 50149 54099 388999									
	+ 2658	178272	177225	177 835	175216	177 204	178385	+113 - 182 + . b3 + 141 - 279 - 60 + 1445 + 1128									
Total Bullion London Silver—Available	- 134 + 27 - 12	30 Sommint 40	50946 3 mmint 45	Ju mint 95	124 3" himt 31	132 Humint 35	ymmint 20	- 678 SOVEREIGNS-] LONDON} 8431 8867 8731 8358 8200 9174 + 1319 Rilland 1000 MPE + 319									
PROPORTION		22:3	22.3	22.2	22.7	22.2	22.0	- ·3 CLEARING HOUSE 50009 5000344011489644573747244 285968									

BANK RATE 5%	1992			BA	LANCES.			OPERATIONS.										
0	Variation from previous	Wednesday,	Thursday,	Friday,	Saturday,	Monday,	Tuesday,		(Thursday,	Friday,	Saturday,	Monday,	Tuesday,	Wednesday,	WEEK'S			
January Felmary 1916.	Wednesday.	26	27	28	29	31	1	January Jeburary 1916.		28	29	31	1	2	TOTAL.			
1.			1		(Acena Danvetwant			1				Barschidia)	732		
Issue Department. Gold Bullion	- 101	40 654	40 657	40687	40712	40712	40778	Jssue Department.	4. s. a(coin) 3	4. sa (loin) 49 Bars (SA) 12	Bars (India) 7		Banhidia) bi	Bana Sofrica)720	" (Bitmo) Ban Usa Coris	19 52		
" Coin .	+ 942	11 123	10 642	10 413	10213	10171	10 186	-937 BOUGHT {Bullion Light Coin LIGHT COIN sent to Mint	surs (ismes) 5	voars(04) 1 2				1				
Silver								GOLD COLD SolD						-				
Durran m	-							COINED	Bars 5	Baro 31					Bars.	36		
	+ 841	51777	51299	51100	50925	50883	50 964	- 813 COIN (+ or -)	- 481	Set anide 2 2 ge	- 200	- 42	+ 15	+ bob		331 -		
NOTES TOTAL		70227	69749	69550	69375	69 333	69414		Sstaside Ja Canadian Sk	Broflyyption				Released JaCan Ske 300	IMPORTS Phl Receased. 300 Schaside 800			
Vizwith Public	- 81	32020	2.4	5 1 1	222 5	30 500		1.542	offernanceson	- u Sha i 100	Jabanada and	To Holland 49		1	EXPORTS 624 Jotal dencase in Lovo	455		
		33829					1	+ 543 TOTAL BULLION		Shuenca 50 sus a g3				Jogyph. 100	From Home Circulation	669		
	+ 922	36398	35752	35484	35 528	35044	35 042	(+ or -)	- 478	- 199.	- 175	- 42	+ 81	+ 1326	+	513		
Banking Department.	- 35				0.1			Banking Department.										
F 1	+ 6831	328	324	320	316	312		Discounts							~	3		
PUBLIC Other Public Deposits	- 3363	21629	38 031		20850			$-\frac{8842}{+1457}$ -74190x { C		3								
+ 3401 62875 Supreme Court	- 32	180	176		55187			- 9										
PRIVATE Council of India	+ 40		1890	1930	1841	1945	1944	- 387]		3			-			3		
+ 178 100961 Bankers Other Private Deposits	+ 2460	32 528	30 686	31297	34113	35152	34655	+2127 -1022	5-	30	2					53		
(Other Private Deposits	- 2322 - 388	529	65310	63714	63683	64710		$-2762' OFF \left\{ C \right\}$	20	50								
DEPOSITS TOTAL	+ 3579	163 836						-8441	20	30	2	1				53		
Post Bills	+ 7	22	22	22		22		TOTAL DISCOUNTS	20	00								
CAPITAL & REST	+ 31	18 031	18031	18031	18031	18031	18031	(+ or -)	- 20	- 27-	- 2	- 1	-	-	-	50		
TOTAL LIABILITIES	+ 3617	181 889	179303	175940	172 877	173078	173448	- 8441 Advances										
Government Securities	-	19811	19811	19811	19811	19811	19811	$=$ On $\left\{ L \right\}_{s}$			100	00	110	2,				
Deficiency Advances	-		1	1					276	273	199	27	662	34	1	471		
Ways & Means " Treasury Bills	-	13 058	13028	13020	13 028	13.00	13020		bg	06			-1	5		620		
London	- 46	2725	2705			2675		- 50]- 50	345	359	199	28	729	37	1	697 -		
Country	+ 4	4	4	4				=) 50		1		42.				The second se		
+ 2463 28477 Advances [London Country	+ 3489 - 1026	25450	25303	3174	24193	23308	23848	$= \frac{1602}{429} - \frac{1429}{0FF} \int L \begin{cases} B \\ B \\ C \\$	100	925		430				455		
Unproductive Securities		1337	1114	1093	1162	1611	1979	+ h42	323	509	146	484	122	41	1	625		
Other Securities	+ 945	79661	78069	76179	72960	74080	73480	-6181 (C	8		32	10		63		113 -		
SECURITIES TOTAL Rev. Advs 915	+ 2479	145043	1431221	140109	136978	137650	138025	-7018	431	1434	178	924	122	104	3	5193		
Int. Antd 143 (Notes	+ 922	36 398	35752	35 4.84	35 528	35044	35 042	TOTAL ADVANCES -1356 (+ or -)	- 86	- 1075-	+ 21	- 896	+ 607	- 67 -		496		
Sundries 279 Cash in Gold Coin	+ 102	218	201	109	112	103	96	- 122 Discounts & Advances		- 1102			+ 607					
1337 Silver Coin	+ 114	230	228	238	259	281	285	+ 55	100	110 2	19	011	1 00 1	07-		1546		
RESERVE TOTAL	+ 1138	36846	3+181	35831	35899	35428	35 423	-1423 LONDON Receipts	9144]	90253	81175	144052	bobog	67489	535	1025 .		
								Payments	91927	90742	81138	144210	60893	66075		985		
	+ 3617	181 889	199303	175940	172877	173078	173448	-8441	- 480	- 489-	+ 37	- 158	- 284	+ 1414-		40 +		
Total Bullion	+ 1057	52 225	51 928	51447	51296	51267	51 345	- 880 SOVEREIGNS-} LONDON	8659	8137	7936	7883	7876	8176-	200.	902		
LONDON SILVER - Available		Inom mint 20						+ 57	1	1	1100	1000	1-1-	0.10		998		
PROPORTION	+ •2	22.5	22.4	1	23.2	22 8	22.8	+ · 3 CLEARING HOUSE	64400	45405	450.01	cherla	100	Faril	5	-		
	! !				2	and a state		OBBRIDING HOOSE	444 44	10410		10780	+2400	53216	2775	97		