

INDEX.

BANKING DEPARTMENT SECURI	TIPE						PAGE
BRITISH GOVERNMENT SECURITIES	IIES.						40
OTHER SECURITIES:—							10
COMMERCIAL BILLS							49
CORPORATE BODIES—Repayable	e by Insta	alments					46
MISCELLANEOUS SECURITIES.							47
Premises							48
SHORT DATED SECURITIES .							49
SECURITIES SUBJECT TO DRAWINGS							34
SECURITY MOVEMENTS (EXCEPT IN I	BILLS OF	UP TO	TWEL	VE MON	THS)		20
SECURITIES REDEEMABLE BETWEEN	1949-195	5 .				,	36
TREASURY BILLS							41
CLEARING HOUSE TOTALS .							5
DAILY ACCOUNTS .							62
			•				ind onwards
GOLD							011101071110
BOUGHT, SOLD AND TRANSFERRED-	WEEKLY	STATEM	IENT				10
Analysis of Holding-	Do.						6
Exports—	Do.	(take	n fron	n Custon	ns Retu	rns)	16
Imports—	Do.			Do.			12
ISSUE DEPARTMENT SECURITIES	3.						
GOVERNMENT AND OTHER SECURITION	ES .						30
TREASURY BILLS							31
MAXIMUM AND MINIMUM TOTAL	LS.						
MAXIMUM and MINIMUM TOTALS (1	ROM TI	IE 22ND	Nov	EMBER,	1928,	то	
2ND SEPTEMBER, 1939) .							2
MAXIMUM and MINIMUM TOTALS (F					,		3
MISCELLANEOUS INFORMATION (DISCOUNT	RATES,	Ехсн	ANGE R	ATES,	&c.)	52
OTHER PRIVATE DEPOSITS-WEER	LY ANA	LYSIS					56
SECURITIES MANAGEMENT TRUS	T. LTD						
SECURITIES HELD							50
SILVER, &c.							30
COIN IN BANKING DEPARTMENT .							0
EXPORTS—WEEKLY STATEMENT (tak	en from	Спетоме	RET	· ·			6
IMPORTS— Do.	CH IIOM	Do.	IUE J	UKNS)			10
TREASURY BILLS.		20.					12
BANKING DEPARTMENT							
Issue Department .							41
TOSOE DEPARTMENT							31

			Ean Wan, OELLEMBE	,/						
		Dates.	Totals. 000's omitted.	Ma	Totals.		M Dates.	Totals. 000's omitted.	Dates.	Totals. 000's omitted.
Notes Issued	0.0	1 Sept. 1939	563,047	3 Oct. 1929	389,112	Notes Issued	10 Dec 1946	1.450.248	5' Sep 1939	7.93 137
NOTES WITH TH	E PUBLIC Published Unpublished	30 Aug. 1939 2 Sept. 1939	529,499 540,622	18 Feb. 1931 23 Feb. 1931	344,130 343,337	NOTES WITH THE PUBLIC Published Unpublished	28 Dec 1946	1428 182	24 Jan 1940	522 791
Exchequer		31 July 1936	42,781	6 June 1929	1,880	Exchequer and Paymaster	28 June 1948	61.369	19 Sep 1940	1.415
Public Deposit	rs	31 Mar. 1937	52,246	4 Sept. 1935	5,860	PUBLIC DEPOSITS	6th Nov 1900	304.011	31 Man 1945	0/3 4 250
PRIVATE DEPOS	ITS	31 Dec. 1937	199,388	30 Sept. 1929	77,325	PRIVATE DEPOSITS Published Unpublished	7 Dec 1949.	419.911	7 Dec 1939	123.151
BANKERS' BALAS	NCES (HEAD OFFICE)	31 Dec. 1937	, 149,471	30 Sept. 1929	31,862	Bankers' Balances (Head Office)	29 June 1946	386.295	17 Jul 1940	68.144
TOTAL DEPOSIT	S	31 Dec. 1937	210,411	27 July 1931	93,880	Total Deposits	64 NW 1950	691 983	22 Manigui	147.070
DISCOUNTS AND	Advances: London Discounts	29 June 1929 14 Jan. 1936	14 Jan. 1936 17,566 3 Nov. 1933 36 Discounts				18th Oct 1950		15 Oct 1941 16 Jun 1943	Nic
	Do. (Market) Advances	29 June 1929 29 June 1929	13,365 56,239	6 Oct. 1938	983	Do. (Market) Advances	5 Sep 1939. 2 Apr 1943	5-772	Do June 1949	11_
DISCOUNTS AND	Do. (Market) Advances: Country	29 June 1929 8 Mar. 1932	52,615 150			Do. (Market) Discounts and Advances: Country Discounts	29 Dec 1939	750		
	Discounts Advances	11 Jan. 1929	3,675	25 Feb. 1938 etc.	. Nil	Advances DISCOUNTS AND ADVANCES: PUBLISHED	7 May 1941 18 1 oct 1950	51.242	all Aug 1943	711
SECURITIES	Published Unpublished	30 June 1937 31 Dec. 1932	170,562 182,316	26 Feb. 1930	52,026	SECURITIES Published	13" Deg 1950		5 Nov 1939	
RESERVE	Published Unpublished	24 Jan. 1934 27 Jan. 1934	87,509 89,433	5 July 1939 10 July 1939	21,364 18,335	Unpublished RESERVE Published	18 Dec 1950 28 Jan 1948	131 544	17 Nov 1939 23 Apr 1941	123.7=2
Total Bullion		13 Oct. 1937	328,145	2 Jan. 1933	120,537	Unpublished TOTAL BULLION	3 Feb 1948 8 Sep 1939		7 May 1945	3.292
Proportion	Published Unpublished	26 Feb. 1930	65.8 %	5 Oct. 1938 10 July 1939	13.8 %	PROPORTION Published Unpublished	2 Dec 1942	39.0	14 June 1950 7 May 1945	2.6
GOLD SET ASI	DE O/a CENTRAL BANKS	GOLD SET ASIDE O/a CENTRAL BANKS					20 Sep 1949	1 x b 7.080	18 Mar 1941 5 Sep 1939	
TREASURY BILL	LS HELD O/2 CENTRAL BANKS ONEY EMPLOYED	25 June 1937 11 May 1933	166,125 37,365	31 Aug. 1932 30 May 1934	16,495 2,425	Customers' Money Employed Bankers' Treasury Deposits	3 May 1947 13 Sep 1945	256.960	b Sop 1939	
COSTORIERO										

STATEMENT shewing the Monthly, Half-Yearly, and Yearly Totals of Bills, Cheques, &c., paid at the Bankers' Clearing House during 1949 and 1950.

	1949	9.	195	0.
January)			
FEBRUARY	21	441		
March)			
APRIL				
May	20	163		
June)			
TOTAL FOR 1ST HALF-YEAR	41	bot		
July)			
August	10	786		
September)			
Остовек				
November	13	671		
Десемве к)			
TOTAL FOR 2ND HALF-YEAR	44	487		
TOTAL FOR YEAR	86	obo		

1	GOLD BULLION (IN FINE OUNCES). Week ended,				GOLD COIN	VALUATION PRICE	ISSUE DEPT. GOLD A		BANKING DEPT.	TOTAL
Week ende		London. C	COUNTRY.	TOTAL.	(at face value).	(per ounce fine).	Bullion.	Coin.	Coin.	BULLION.
January	4	12 165		12 165	70 557	248 -	150 851	205 972	2721 5 242 650	5 599 473
0 0	ii	12 165		12 165	70 557		120 821		2635 5 308 112	5 pp 4 432
	18	12 165		12 165	70 557		150 851		2709 5 418 059	5 774 882
	25	12 165		12 165	70 887	248 -	150 851	205 972	2608 5 278 649	5 632 472
February	1	12 165		12 165	70 887	248 -	150 851	, ,	2547 5 110 794	5 467 617
0	8	12 165		12 165	70887	248 -	180 881	205 972	2598 5 252 834	5 bog bsg
	15	12 165		12 165	70887	248 -	150 851	208 972	22/8 22/9 187	5 633 605
	22	12 165		12 165	70 557	248 -	150 851	205 972	246g 5 165 549	5 522 372
March	1	12 165		12 165	70557	248 -	180 851	205 972	1537 5 096 188	5 452 981
	8	12 165		12 165	70 557		120 821	205 972	2563 5 256 136	5 612 959
	15	12 165		12 165	70 557		120 821	205 972	2.653 5 377 987	5 734 810
	22	12 165		12 165	70 557		120 821	205 972	2,498 5,359 503	5 716 326
	29	12 165		12 168	70 557		180 881		2408 5 441869	5 798 692
april	5	12 165		12 165	70 557	The state of the s	120 821	205 972	2413 5 496 773	5 853 596
	12	12 165		12 165	70 557		150 851	205 972	2.460 5 426 615	5 783 438
	19	12 165		12 165	70557		150 851	205 972	2.469 5 537 103	5893926
-	26	12 165		12 165	70 557		180 881		2623 5 785 852	6 142 675
May	3	12 165		12 165	70 557		150 851		2710 5 900 bus	6 257 466
	10	12 165		12 165	70 887		120 821		2833 6 110 386	6 467 209
	17	12 168		12 168	70 557		180 881	205 972	2898 6 201 808	P 228 P31
	24	12 165		12 165 1	70 557	148 -	180 881		3018 6 198 738	P 222 228
	31	12 165		12 168	70 887		180 851		3.105 b 221 70b	p 218 27d
June	1	12 165		12 165	70 557	148 -	180 881	205 972	3.135 b 282 465	6 639 288
	14	12165		12 165	70557		150 851	205972	3275 6400 296	6757119
1	21	12 165		12 165	70 557		150 851		3.323 6477 150	6 8 3 3 9 7 3
	28	12 165		12 165	70 557		150 851	205 972	3400 6 474 858	b 831 681

Janos			GOLD	BULLION (IN	FINE OUNCES	3).				GOLD COIN	Valua' Pric		ISSUE DEPT. GOLD AT	BOOK VALUE	BANKING DEPT.	TOTAL
Week ende		London.	Country.				To	TAL.		(at face value).	(per ounce	e fine).	Bullion.	Coin.	Coin.	BULLION.
. 195	00.									£	5.	d.	£	£	CIN £	£
July	5	12 165						12 1	65	70 557	248	-	150 851	205 97:	23447 6 507 983	6 864 806
	17	12 165						12	165	70 357	248	-	150 851	205 972	3505 6 613 374	6 970 197
	19	12 165						12 1	65	70 537	248	_	150 851	205 972	3006 6 704 120	7 060 943
	26	12 165						12 1	65	70 55	248	-	150 851	205 972	3659 6 810 599	7 167 422
August	2	12 165						12 1	65	70 557	. 248	-	150 851	205 972		7 149 965
	9	12 165						12 1	65	70 55	248	_	150 851	205 972	. 24	6 860 198
	16	12 165						12 1	65	70.55	248	-	150 851	205 972		6 683 470
	23	12 1 65						12 1		7055			150 851	205 972		6 284 586
	30	12 165						12 1	65 1	70 55		-	150 851	205 972	3938 5 494,245	5 851 018
September	8	12 165						12 1		70 55-	248	-	150 851	205 972	3959 4 793 109	5 149 932
	13	12 165						12 1		70 55	248	-	150 851	205 972	3888 4 290 063	4 646 886
E III	20	12 165						12 1	65	70 55	248	-	150 851	205 972	3788 3 bib 513	3 973 336
-	27	12 165		111111111111111111111111111111111111111				12 1	b5 1	0 55	248	-	150 851	205 972	37803 092 040	3 448 862
October	4	12 165						12 1	65	70 537	248	-	150 851	205 972	3808 2 714 390	3 071 213
	11	12 165						12 1	65	7055	248	-	150 851	205 972	3790 2699 878	3 056 701
	18	12 165						12 1	65	70 55	248	-	150 851	205 972	3771 2 677 913	3 034 736
	25	12 165						12 1	65	90 33-	248	-	150 851	205 972	3662 2 583 709	2 940 532
November	1	12 165						12 1	4	70 55	248	-	150851	205 972	2 3488 2 326 445	2 683 268
	8	12 165							65	70 557		-	150 851		3456 2 347 873	2 704 bgb
	15	12 165					1000		65	70 55	248		150 851	205 972	3331 2 239 818	2 59b b41
	22	12 165					107 7		65 4	70 55			120 821	205 972	3117 2 021 976	2 378 799
	29	12 165					1000	12 1		7055	248	-	150 851	205 972	2960 1 819 073	2 175 896
December	Ь	12 165						12 1	65	70 55	248	-	180 881	205 972	. >746 1 568 948	1 928 771
	13	12 165						12 1		7055	248	-	150 851	205 972		1760576
	20	12 165						121	1.0	70 88	248	-	150 851	208 972	247 1374836	1731 659
	27	12 168						121	65	7085	748	-	150 851	205 972	2510 1490936	1847 759

Week ended		WRITING UP. WRITING DOWN.	GOLD BOUGHT.	Gold Transferred From E.E. A/c.	Total Increase.	TOTAL DECREASE.		Week ended,		GOLD BOUGHT.	GOLD TRANSFERRED FROM E.E. A/c. TO E.E. A/c.	Total Increase.	TOTAL DECREASE.
January	4				-	_	July	.5				_	
· ·	11			031	_	_		12				-	
	18				_	· ·		19				_	-
	25				_	-		26				_	_
February	1				_	_	August	2					_
· ·	8				_	74-1-		9				_	_
	15				_	-	+	16				_	_
	22				_			23				_	-
March	(_	_		30				_	
	8				_		September	6				_	
	15				-	-		13				-	_
	.22				_	-	1	20				-	
	29				-		1	27					_
april	5				-	_	October	4					-
	12				_	-		11				4 -	
-	19				-	-		18					-
	26				_	-		25				_	
May	3				_	_	Nevember	(-	
-	10					-		8				-	
	17					_		15					
Transition of the same	24						1	57					-
0	31							29					
June	7						December	b					
	14						-	13					
100	28						-	20					TOTAL STATE OF THE PARTY OF THE
	-6							7					
							-						
													- 1
												and the same of th	

											W eek	ly Import	s of (Fold	and Si	lver .	Bullio	n	1	and Coin	, taken fr	om Cu	istom	House h	teturns.	(2	£ 000	s om	nittea.)	-			
195	50.								IMP	ORTED.					-							IM	IPQR	TED.						TOTAL IM	PORTS.		
Week e	nded	Britis Sout Afric	h	Briti Wes Afric	st	India.	Aust an New Z	id	Canada.	Norw Sweder Denm	and	Spain.	Germ	any.	Netherla	ınds.	Belgiun	n.		France.	Switzerland.	and	d	Central and S. America and W. Indies	Chit			Oth	er Countries.	Gold.	SILVER.	Receiv Bar	
		Gold.	Silver.	Gold.	Silver.	Gold. Silver	. Gold.	Silver.	Gold. Silve	r. Gold	Silver.	Gold. Silver	Gold.	Silver.	Gold. S	Silver.	Gold. S	Silver.		Gold Silver.	Gold. Silver	. Gold.	Silver.	Gold. Silve	er. Gold.	Silver	Gold.	Silver				Bullion.	Sovereigns.
January	4	2494		536					94						48				1	360				8	52	9	90	129	Aden Philippines Eire	3682	138		
		2500		168											39		185			143				24		1	6	61	Philippines.	3065	85		
	18	2544										708			13		120	4	1	227	12			28				117	aden	3.652	121		
	25	2499						4						2			68	22	1				111		78		2	133	Aden Umgray	2.597	272		
February	1			-				146	1			1164					bo			bo							68	48	Philippines.	1.353	194		
	8	2546	22				12										187			177							480	48		2.972	70		
-	15			571		-			3						990			2		132							86	63	Tanganyika Aden	1.782	65		
		2539				1		2		6	3			3	64	-	80		1	124			25			2	4	133	Philappined.	2.817	169		
March		2.500						130	2	-	13				62		120			189		4					39	16	Nicaragua Aden gua	2.910	181		
		2.499																	-								351	22	Japan	2.850	77		
		2.495		tob				13														199		19			61	34	Austria Malaya	3 180	47		
	22	2.308	46	630				120						14			0		1	2	2		53	22		1	41		Malaya Nicaragna Aden	2.571	143		
April	29	Sual		630				120					15	9			80	4		159				17		Ь	98	131	Philappines .	2512	150		
Pice	12	2.790						3					13		15												11	131	Butish E. Africa Sand Arabia	31			
	-	2.501		504	1			0	2						13								43	3			137	25	Nicaragna . makya halaya .	3145	14		
		2496				- 1		36						3				5					,,,	19		7	175	1	Bine 1	2691	58		
May		2.502																5	1					2		-	1 1		Thailand Maintins Phillippines Aden	2592	215		
1	10	2.504		575				142		1							70	-									81	28	Aden! The Chica		170		
	17			1				2	1									3		79	4		29				80	38	frech Indo-China Malaya Nicaragua	163	73		
	24		20					1	(3				2	1	79 75 35	5		,	42			12	18	British E. Africa Eve Philespowes. British E. Africa Nicaragna Aden Philespowes. British E. Africa	145	45		
	31	2501		279				160	2						86	2		5		35							59	17	Philippines.	2960	174		
June	1			. 1	11								4		19		2						152				18	45	Nicaragia	2960 83	108		4
	14	2.500				5									,		80			1	1	232				7	105	1.3	Philoppines.	2923	67		
	21	2497		589		1		151										,	-	1			16	(3			27	177	flillippines		244		
	28	2.498			Ц									4			-		1	147				126			88	147	fliclippines Phillippines Phillippines	2.859	155		
				-																													
127																																	
										1	-		1000	land.	-																		

Cold Nove Only Nove Cold Nove Co	Received at Bank. VKR. Bullion. Sovereigns.
Second Street S	Bank. Bullion. Sovereigns.
Second 19	59 b3 b2 8
12 12 13 15 15 15 15 15 15 15	b3 b2 8
19 102 17 800 223 1 2 218 440 1241 380 449 124 380 449 124 449	b2 8
2	¥ (30
26 255 b24	
1	
1	38
1	
1	34
September 17 18 18 19 19 19 19 19 19	39
11 18 18 19 19 19 19 19	63
11 18 18 19 19 19 19 19	34
11 18 18 19 19 19 19 19	30
11 18 18 19 19 19 19 19	
11 18 18 19 19 19 19 19	58
11 18 18 19 19 19 19 19	
16 18 25 3 187 5 60 5 60 5 60 60 60 60 60 60 60 60 60 60 60 60 60	ta
November 1 1 1 1 88 2 1 10 British East Africa 5112	19
November 1 1 1 1 89 2 1 10 British East africa 512	36
8 215 89 12 12 15 89 15 15 15 15 15 15 15 15 15 15 15 15 15	37
18 1 120 1 14 227 19 19 19 19 19 19 19 19 19 19 19 19 19	11
13 142b 19 142b 19 142b 1	
27 102 Maloya 2924 29 2498 29 2498 20 25 Maloya 2924 20 25 Maloya	93
29 2.498 27 102 Inaloga 2924 De 1 2 2 2 2 2 2 2 2 2 2 2 2 2 2 2 2 2 2	75
	7
December 6 2.196 210 46 30 Bitch Cart officer 3188	05
13 396 15 2 205 166 112 35 British Cast Offices 914	26
20 2501 28 5 11 British Cout africa 2815	6
27 2491 355 bs	1

and	Coin,	taken	from	Custom	House	Returns.	(£ 000's omitted.)

1950. Week ended	d	Afri	ica.	Indi	a.	Norway S and Den	Sweden mark.	Germ	any.	Netherl	ands.	Belg	gium.	Fran	ce.	
		Gold.	Silver.	Gold.	Silver.	Gold.	Silver.	Gold.	Silver.	Gold.	Silver.	Gold.	Silver.	Gold.	Silver.	
January	4		2	~	7	5				25	11	1				
J	11				1	1	28			2	70	701		50		
	18						20			95	37					
	25						109			366	47	706		20		
February	1						,			62	72	2145		40		
	8					995	43			30	4	31		by	12	
	15						20			33	74		1			
	77					1	32			3	5	42				
March	1						28			126	165	27		5	1001	
	15						11				10	17		3	154	
	22						41			184	18	1074	67	21	27	
	29		,	to ²			10			12	27	16		1		
April	5						7			2	6	16	27	8		
np rec	12						3					3202	-			4
	19					2	13			18	2	1		15		
	26						19				9					
May	3					4	43					1209		995		
V	10						38			3	180			44		
	17						11				34	5		100		
	24						24			89		4279				
	31						39			17	6			60		
June	1						9			95		1018		9		
	14									80	61					
	>1					10				18	2					
	24						20					3.712	-	110		
		-														
								-				-				

witzer	land.	Other	Europ	ean Countries.	China, an Hong	d	Centra South A and W.	merica	United	States.	()ther C	ountries.	Tota	1.
old.	Silver.	Gold.	Silver.	Principally to.	Gold.	Silver.	Gold.	Silver.	Gold.	Silver.	Gold.	Silver.	Principally to.	Gold.	Silver.
16		-							115	So				162	70
		26		Waly			16	2	P	27	43		Marocco	839	127
2		4		laly Portugal	-		8		3		14	3	Morocco Philimis	126	bo
146											217	10	Philappines Philappines	2455	166
282										76	bs	2	Morocco	2594	150
445		20	5	Ualy				1		1	114		Morocco	1699	65
		26		Italy				2	11	40	86	2	Lebanon	196	13 8
1							4	6		3	34		Marocco.	85	47
438		12	1	Luxembourg			2	5	13	1	2		Israel	565	200
1		26		Utaly Austria						3	151	1	Morocco	327	172
15		3	1	grece grece							131	- 1	Morocco	1407	154
10		30		Utely		-		1	-		81	30	Lebanon	1300	82
	-										92	10	hebanon	109	46.
134			4	Austria			6279	7	18	9	25		hebanon	7466	54
20									4941		18		Lebanon	8181	3
		2		Portugal	90 -		10	1			15		Lebanon	63	16
15		1	4	Portugal		413				61	39		Morocco.	61	sob
9		12	6	Italy	-						218		Philippines Formos	1447	49
4		13		Waly			1				61	85	Philuppines	128	303
								2		43	70	1	19407.	175	89
7		1	1	Porhigal	110						289	1	hebauon Fluch porces can in Egypt hocha Charliel Islands	4665	79,
1		20		Waly.			9	1		12	51	1	hebanore	157	59
14	1			0			1	61			22	4	Israel	1208	75
	5	3		Portugal				67		42	14	1	Egypt Litable. Philuppines	97	188
282		403		Poland	1						72		Lebanon	785	17
		2508	4	Poland.				49	* * * * .	122	266		Morocco	b.ogb	195
														2.090	1-
	-									-					

10	0001-	omitted.)
土	UUUS	omittea.)

					1				Wee	kly Exp	orts of	f Gold o	and S	ilver Bu	llion	1	and	Coin	n, taken	fro	m Custom Ho	use Re	eturns.	(#	000 s	omittea	(.)					
1950. Week ended		Afric	a.	Ind	ia.	Norway S and Den	Sweden mark.	Germa	iny,	Netherl	lands.	Belg	ium.	Fran	ce.		Switzerl	and.	Other	Europ	pean Countries.	China, an Hong	nd	Centra South A and W.	merica	United	States.		Other C	ountries.	Tota	al.
		Gold.	Silver.	Gold.	Silver.	Gold.	Silver.	Gold.	Silver.	Gold.	Silver,	Gold.	Silver.	Gold.	Silver.		Gold.	Silver.	Gold.	Silver.	Principally to.	Gold.	Silver.	Gold.	Silver.	Gold.	Silver.	Gold.	Silver.	Principally to.	Gold.	Silver.
July	5						>			90		1065					121							2	bo						1278	62
0 8	12					11	2			4				24		-	496		11		Austria Staly			,	132		2	32		Philippines		150
	19					1	24			40		2.151					778		5		Chamel Islands Italy				71			384		French Indo Chi		
	26						27			180		6		100			110	1	25	19	Italy Evel				42			772		French Indo - Chim		d2
august	1								52	18-	4					1	797		1	1	Porthgal			1	23			382		French Indo Chi		1
· ·	9											b							4		Portugal									Egypt.	11	9
	16						131		38		1					-	121		3		Portugal			1	24		22	128	2	Lebanon	354	217
	23						97			201	1 27	6							799		Staly Czahoslovakia			"	11		69	477	8	French Indo Chi	a 1:494	213
	30						157			51	1	>	1	43			180		, , ,	1	austria							152		Morocco	428	184
September	Ь					9	127			bl	,	2		199	9	1	83		2	13	Finland Stady			62	23		39	51		Philippines	474	211
	13						1		4	5	31						79		91	1	Staly Staly		11	12			119	58		Morocco	151	175
	20						80		43	102	8			39						10	Portugals Gustines					10	4	70		Eglon Egypt	221	147
	27	1					75			187	14				43	1	4		12	,	Gustria			5				189	,	Egypt. Lebanon	393	134
October	4				×		32			3	9	5		7				_	Ь		Italy				1			343		Lebanon	366	42
	11								18		1			7	9			-						b	17			12		Thailand	20	45
	18						27			143		0		1	80	1	121	(7	36	Lugarburg Yaly				(35		2	Lebanon debya Morocco	477	
1	25					1	10			35	2	8		997			20	-	5	_	Porhigal			10			7	92	1	Morocco Litya Morocco	1161	1.8
November														12		4		-		39	0	-			17			1			14	97
	8						1			43				100	35				70		Yngoslavia							153		Lebanon	265	37
	22				2		15		VI	140		42		1880						19	Italy Findand			261				1787	1	Canada	4.120	
-							14		54					96		4.			2						9			49	Ц	Lebanon Caylon French Indoblina	197	140
December	29			-1			71 28			37 68	86			,	15	-	61			1	Italy			0	5	2	10					
17201300	13						16		27			3		Ь	15		,							8	20			358		Inrocco	444	64
	20						92		27	12	15			,	61	-	- 1				die							266	3	morocco	279	1014
1	27					4				29				3	10	7			,	16	Italy			28	12		11	234		morocco	266	136
	-						2.0			2014	3				2				3		Staly			20	12	,	26	414		morocco	704	71
						-			- 1																							
																	7								1 2							1
		-				A		-	1000	Sec. 13		2				2520	San Ja	1		-	La Company	la constitution of the con										

SECURITIES PURCHASED (EXCLUDING BILLS MATURING WITHIN TWELVE MONTHS).

SECURITIES SOLD, OR PAID OFF (EXCLUDING BILLS MATURING WITHIN TWELVE MONTHS).

Dat	e.	Description.	Nominal.	Price	Rate of	A	.:.	Dat		P	Nominal P	rice	Rate of	Amount received.
1950		2 coordinate	romital.	Price per Cent.	Interest.	Amount p	aid.	195		Description.	Nominal. per	cent.	Rate of Interest.	Amount received.
T		~												
January	2.	Furnilure and Equipment.					48	January	3.	Interest in Goschens and Cunliffe Part ochayment				2 6 23.
	10	- do -					16		8	Interest in Goschens and Funliffe Part repayment Bristol Corporation Mortgage - Part repayment				292.
-	12	- do -					249	Jebruary	2	Funitive and Equipment				7765
	24	-do-					7		16	Interest in Brilish Oversea Bank (Final payment of				422
	27	Portals Lld Ordinary Shares of 5/- fully haid (500.000)	125 000	12/-		306	000		21	Furniture and Equipment				15
February	(Immiture and Equipment					118	May	26	Interest in F. Huter TCO				74 956
-	2	-do-				24	613	1	27	Interest in F. Huta rCo Llandly Harbour Trust Mortgage - Port repayment				1 813
		St Luke's Printing Works Control account				110	000	-		- do - Hop-Final repayment				547
	16	Funiture and Equipment					1	June	29	Bristol Corp " mortgage - Part repayment				292
March	8	- do -					12	July	Í	Interest in F. Shills olo- part repayment				807
		- do -					295		27	Funiture and Equipment				210
	10	- do					4	l Sept	20	-do —				3
	14	- do-					75	od	30	Interest in F. Huth & Co - febriller out)				100
	16	- do -					44			dlanelly Harbon Tour hortgage 3% - pat repayment				2865
	23	-do-					436			Interest in Cordillera herestments Ital - part repayment				1 200
		Portals Ltd Ord. Shares of St. fully paid (140.000)	35 000	13/6		96	390	Accente	9	Furniture and Equipment				3 400
april	3	24% Exchequer Stock 1955	10 000 000	(7eal)	24%	10 041	473		14	B.I.S. shares of Sw. Fes. 2.500 25% (British Issue) -2	156 shares			18660
-		Furniture and Egripment		0,			sb			Bristal Corpor Martgage - Part repayment				292
+	20	- do -					8 1							
May	18	- do -					84							
	22	- do -					174.	-						
	21	Continental assets Realisation Trust Hd El Shares	40 000	Par		40	000							
1	30	Furniture and Equipment					84							
June	16.	fecusities tranaquent truthta ord & bars.		-		10	000							
0	20	Furniture and Equipment					795	-						
	26	- do -					1	1						
July	3	Securities hamagenent Trust dtd Ordy Shares.				13	500							
						4	500	-						
4	20	funiture and Equipment					351							
	27 28	do				22	507							
	28	do					4-							
August	3	do					44							
	17	40.					3							
	24	Poluries Freehold and Leosehold.				2	302	2						
	31	Securities hanagement That did Ordy Shares (Participation in ban to 1.Cot. C. did)				-	500							
		(fasticipation in ban to 1.Colf. C. ded)	230000000000000000000000000000000000000											
									1					

BANKING DEPARTMENT.

23

SECURITIES PURCHASED (EXCLUDING BILLS MATURING WITHIN TWELVE MONTHS).

SECURITIES SOLD, OR PAID OFF (EXCLUDING BILLS MATURING WITHIN TWELVE MONTHS).

							oone, on this off				
Date. 1950.	Description.	Nominal.	Price per Cent.	Rate of Interest.	Amount paid.	Date. 1950.	Description.	Nominal.	Price per Cent.	Rate of Interest.	Amount received.
September 21	Securities hamagement Trust dtd ordinary shares (Participation in loan to 1.00 F.C.) Kumitud and Equipment -do - -do - -do -				5000						
28	(Participation in Isan to 1. Out.c)				10 500						
October 2	tunitue and Equipment to 1.0 of. ()				478						
5	-do -				9						
9	- do -				31						
24	- do -				5						
November 9	tunitud and Equipment - do - - do - Securities Inanagement Toust stat Ordinary Shares (Participation in boar to 1.6 of C) Furnitud and Equipment - do - Securities Management Toust 4th Ordinary Shares (Participation in boar to 1.0 of C)				11 500						
27	Furnitude and Equipment										
December 4	- do -				475						
	Securities Management Trust 4th Ordinary Shares				16 500						
27	(Participation in loan to 1.0. F. E)				18 000						
74	Securities Management Turb Atd Ordinary Shares (Participation in Loan to 1.C.F.C.) Furnituse and Equipment				10 484						
					Aller Entre						
-				- 1							
				,	of your control						
						1					
					*						
					1						
						*					
						7 -					
				-							
-											
						Marine Marine					

31

Title of Stock.	Amount (to the nearest £ thousand).		Description.	Amount (to the nearest £ thousand.)	
2½% Treasury Stock, 1975 or after	-		TREASURY BILLS	923 375	
3½% Conversion Stock, 1961 or after	. 1250		1	175	
4 % Consolidated Stock, 1957 or after	1 000				
3½% War Stock, 1952 or after	3 700				
2½% Consolidated Stock	1000				
4 % Victory Bonds	456		WAYS AND MEANS ADVANCES	101 525	
4 % Victory Bonds—Drawn for Payment	-				
3 % British Transport Guaranteed Stock, 1978-88	5.00				
3 % SAVINGS BONDS, 1965-75	800				
2½% SAVINGS BONDS, 1964-67	>000				
4 % Funding Stock, 1960-90	1000		COMMERCIAL BILLS	704	
3 % SAVINGS BONDS, 1960-70	1 500				
3 % Funding Stock, 1959-69	1000				
2½% Funding Stock, 1956-61	159550				
3 % SAVINGS BONDS, 1955-65	1000				
3 % War Stock, 1955-59	500		COIN OTHER THAN GOLD COIN	4013	
2½% National War Bonds, 1954-56	2000				
3 % NATIONAL DEFENCE STOCK, 1954-58	500				
23% Funding Stock, 1952-57	2 500				
2½% National War Bonds, 1952-54	7 150				
2½% National War Bonds, 1951-53	35 850				
13% Exchequer Bonds, 1950 (assented)					
· 21% National War Bonds, 1949-51 (Assen ed)	81150 1			- 10	
3% British Gas Gnaranteed Stock 1990/95	1 000 0				
3% British Transport anaraneed Stock 1968/73.	1000 /				
1346 Exchequer Bonds, 1950					
24% Exchequer Stock 1988	20 000 V				
3% British Electricity Surancuteed Stock 1974/17					
3% British Blackricity Burnauters Stock 1968/73					
340 British Electricity Suavanteel Stock 1976/19	1 000 1	(Market Spring)			
340 British Electricity Suavanteer Stock 1976/19 21/22 funding flock 1956/61 A	*				
21/2 National War Bonds 1949-51	10923				
326 Treasury Stock, 1977-80.	quis 1				
3% Funding Stock 1966-68	90320				
		BACHER STATE OF THE STATE OF TH			

LOANS SUBJECT TO DRAWINGS.		Loans subject to Drawings—continued.									
Title of Stock. Amount. Final Dates of Due Date. Payment.		Title of Stock.	Amount.	Final Dates Of Payment.							
Funding Stock 1952/57 24/0 10 000 000 15 Jun 1957 15 Decombo	at par by drawings or otherwise or or offer thank 1948			20 300000000000000000000000000000000000							
Funding Stock 1956/61 22% 10000 000 15 Apr 1961 18 April											
Funding Stock 1989/b9 3% 4000 000 18 Apr 1969 18 Aprile	at par by drawings or otherwise or or after 15 April 1989		0.0	a sports	1						
					,						

BANKING DEPARTMENT.

REDEEMABLE IN 1950	(See also previous	folio-"LOANS SUBJECT	TO DRAWINGS.")
--------------------	--------------------	----------------------	----------------

				9
Title of Stock.		Amou	int.	Tale of Soul.
To R Cross	3/ 0/	0.1	1	8 , 10 , 15 , 10
Tax Reserve Certificates	3/4%	928	200	Redeemable at any time . If surrendered
				in payment of tax during a period of
				five years after purchase, interest will
				be allowed for a maximum period of two
				year.
		1		
National War Bonds 1949/51	22%	3	-	
				12.4
		3		
		BE		

Redeemable in 1951.		
Title of Stock.	Amount.	
National War Bonds 1951/53 22%	3000 000	

Redeemable in 1952.		
Funding Stock 1982/87	2/4/0 10 000 000	
Funding Stock 1952/57 National War Bonds 1952/54	22% 5000 000	
War Stock 1952 on after	32% 4000000	

		CONTRACTOR OF THE PARTY OF THE			
Description.	Amount.		Description.	Amount.	
British Government Securities:—			British Government Securities		
2½% Treasury Stock, 1975 or after	5.000 000		(continued):—		
3½% Conversion Stock, 1961 or after	10.000 000				
$3\frac{1}{2}\%$ War Stock, 1952 or after	4.000.000				
			TAX RESERVE CERTIFICATES	856 500	
3 % British Transport Guaranteed Stock, 1978-88	7.000 000				
3 % Savings Bonds, 1965-75	10.000 000				
			TREASURY BILLS	362 065	
2½% Savings Bonds, 1964-67	8.000 000		(Banking Dept. and Customers' Money)	300 000	
				_ 348 1= L	
4 % Funding Stock, 1960-90	7 200 000				
7,0 20					
3 % Funding Stock, 1959-69	4000 000		Treasury Notes (Non-Interest Bearing)	+ 400	
, , , , , , , , , , , , , , , , , , , ,		No. of Concession, Name of			
2½% Funding Stock, 1956-61	10.000 000				
2½% National War Bonds, 1954-56	10.000 000				
23% Funding Stock, 1952-57	10.000 000				
2½% National War Bonds, 1952-54	5.000 000				
2½% National War Bonds, 1951-53	3.000 000	The same of the sa			
24% Exchequer Stock 1955	10.000 000				
Ziji zi ajust sisti.					
			1		
RESERVE ACCOUNT	28.250 000				
ALODAYB ACCOUNT					

47

Description.	When granted.	Rate per Cent.	Amount outst		Instali due in		Final Instalment due	Description.	Amo	ount.	Due.	Price in Books.
	g. sinceu.	Pos Contr	, , , , , , , , , , , , , , , , , , , ,									
Corporate Bodies :—								Miscellaneous :—				
Repayable by Instalments.								AGRICULTURAL MORTGAGE CORPORATION £1 SHARES	180	000		MID to \$100
		. (,			1				1		
Bristol	1894	32	7.952		583	68	22 nd Jecember 1951	Anglo-International Bank Ltd. Ordinary £1 Shares	895	poz.		WID to £100
LLANELLY HARBOUR TRUST	1910	3	105.956	17	8.687	11 5	29 th September 1964	(reduced to 15/- by part repayment)				
DEADELL HARBOUR TROST	10/10		103.950	1	3.05	11 -		B.I.S. Shares of Swiss Francs 2,500				(18.559 "
do.	1911/23	4	546	172	546	17 2	24th May 1950		48790	000	19 516 Shap	107 WID to 2 100
	, ,						,	25% Paid Belgian Issue. Swiss Fcs.		500	145 1	10 1 NID to \$100
			LI E.J.					BANKERS' CLEARING HOUSE LTD.	27	000		W1D to \$100
										201		
							A CONTRACTOR OF THE PARTY OF TH	British Overseas Bank Ltd.—Interest in Continental assets Realisation Trusk Ltd & Strates		785	Taken up at par	W/D 10 6100.
						,		Cordillera Investments Ltd.—Interest in		272	y or par	W/S to 100.
		4						THE PARTY OF THE P	1			
								GOSCHENS & CUNLIFFE—INTEREST IN	7	265		W/D To 100.
									14.			
								F. Huth & Co.—Interest in	_			Written Out.
								LONDON ELECTRIC TRANSPORT FINANCE CORPORATION LTD.		100		· Taken up at pa
								£1 Shares				
								Ottoman Bank £20 Shares (£10 paid)	100	000	(5:000 shares)	W/D to £100
					-		•				,	
					7			PORTALS LTD. 5/- SHARES	230	050	(920,224 shares)	£460.112.
	-											Taken up at par-
								RAILWAY FINANCE CORPORATION LTD. £1 SHARES		100		laken up at par-
								St. Luke's Printing Works—Capital A/c	26-	000		W() to kloo
								St. Luke's Printing Works—Control A/c	,	000		£110.000
												2.000
	1										,	
			,									
		-			1853-3	RE PER L						

BANKING DEPARTMENT.

Description.	Amount.	Due. Price in Books.	Description.	Amount.						
Miscellaneous (continued):—			Short Dated Securities:—							
	100	1.	Short Dated Securities.—							
SECURITIES MANAGEMENT TRUST LTD. ORDINARY £1 SHARES	1000	£1000 plus book and								
		of securities places of start								
		at disperat of 5 mil								
- do - Sacurities Reserve Accou	v I.VVA SOO									
Wanter Nerane Micou	4,1339 221									
,										
	2011			The state of the s						
Housing Loans to Staff	1178 232	1178.232			A DESCRIPTION OF THE PERSON OF					
					A STATE OF THE STA					
Sundries		1100								
		The second secon	Bills Purchased:—	14 059						
				1 1 1 1 1 1 1 1						
		and the second second second								
FURNITURE AND EQUIPMENT		£10.484								
Premises, Freehold and Leasehold		100								
		1								
		IN COLUMN THE PROPERTY AND ADDRESS OF THE PARTY OF THE PA								
		at material terrational state								
					The state of the s					
Market and the second s		Control of the Contro		A CONTRACTOR OF THE PARTY OF TH						

LIST	OF	SECURITIES	HELD	FOR	THE	SECURITIES	MANAGEMENT	TRUST	LTD.
------	----	------------	------	-----	-----	------------	------------	-------	------

Securities placed	by the	Bank	at the	disposal	of	the Trust
-------------------	--------	------	--------	----------	----	-----------

Lancashire Steel Corporation Ltd	
'A' Ordinary Stock 'B' Ordinary Stock	
Pearson and Knowles Coal and Iron Co Ltd	
Searson and Knowles Coal and Iron Co Ltd Ordinary Shares of 1- each	
Finance Corporation for Industry Ltd	
Finance Corporation for Industry Ltd Shares of \$10 each (4/- paid)	
Industrial & Commercial Finance Corporation ded	

Participation in loan to Industrial and Commercial Finance Corporation Ltd.

Shares of £ 1000 each (£500 paid)

£1.265.741 £500.000

· 745.759 shares

750.000 shares

500 shairs

368.000

Securities in which the Trust have a complete interest

Bankers Industrial Development Co Hd Ordinary Stranes of £10 each fully paid

Treasury Bills

153 shares

2.490.000

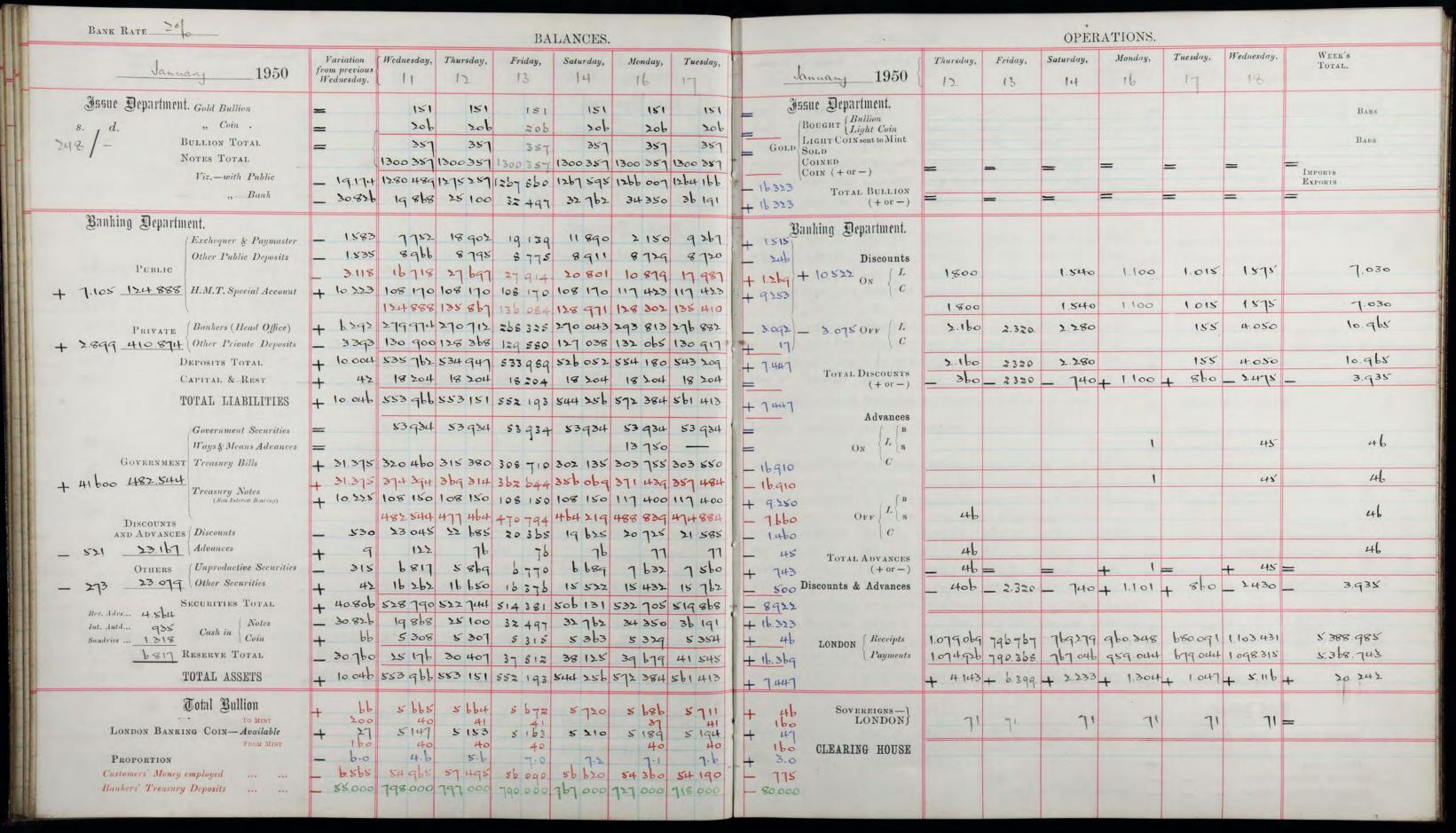
					ILATE	OF I	DISCOUNT,	EACH	Trons,	MISC	HULLAT	EOUS	TRIOES	,									
						RATES OF	DISCOUNT.					EXCHAN	GES ON LONDO	ON.				1	Manage	PRICE OF			
		TOTAL BULLION,	RESERVE, Bank of						-	PARIS.	New York.	BERLIN.	AMSTERDAM.	MILAN.	ZURICH.	BRUSSELS.	JAPAN (KOBE),	INDIA (BOMBAY).	MARKET DISCOUNT RATES,	SILVER.	Price of	Average Daily Clearing	WHEAT, Average Weekly
198	50.	Bank of England.	England.	Great Britain.	France.	Germany.	The Netherlands.	India.	U.S.A. (New York)	T. T. Francs.	T. T. Dollars.	T. T. Marks.	T. T. Florins.	T. T. Lire.	T. T. Francs.	T. T. Francs.	T. T. Yen.	Pence.	3 Months' Treasury Bills.	Price per Oz. 999 fine.	2½ % Consois,	for the Week.	Price.
January	4	5.599	58.93b	۷				3		980	2.80		10.64		12.242	140		18	17/32	64	10 xb		93/8
J	. ,,	5.665	25.176	2				3	1	980			10. but		12.242	140		18	17/32	64	69%		94/-
	18	5.775	45.420	2				3	1	980			10.64		12.242	140		18	17/32	64	68 8		94/4
	25	5.632	57.938	>				3	1	980			10.64		12.245	140		18	17/31	bet	714		94 4
February	(5.468	59.994	2				3	1	980			10.64		12.242	140		18	17/32	64	71/1		944
0	8	5.610	59.254	2				3	1	980			10-64		12242	140		18	17/32	64	70		94/8
	15	5.634	57.112	2				3	1	980			10.bet		12.242	140		18	17/32	but	70%		94/8
	22	5.512	58.3bs	>				3	1	980	2.80		10. bet		12.245	140		18	17/32	bu	70%		98/-
March	1	5.453	54.688	2				3	1	980	1.80		10.64		12.242	140		18	17/32	64	69/8x		94.8
	8	5.613	47.989	2				3	(980	1.80		10.64		12.242	140		18	17/32	bet	bq 1/bx		961-
	15	5.735	44.717	2				3	1	980	2.80		10.but		12.242	140		(8	17/32	64	6916		96/8
	22	5.716	45.307	2				3	1	980	2.80		10.64		12.242	140		18	17/32	64	68/16x		971-
	29	5.798	38.547	2				3	1	980	1.80		10.64		12.242	140		18	17/32	64	682x3		971-
april	5	5.854	13.796	2				3	1	980	2.80		10. but		12.242	140		18	11/32	64	68%		97/-
	12	5.783	17.689	2				3	1	980	2.80		10.64		12.242	140		18	17/32	63	Pd.8		98/4
	19	5.894	23.239	2				3	1	980	2.80		1064		12.24/	140		18	17/32	1	691/2		98/8
	26	6.143	28.412	7				3	1	980	1.80		10.64		12.242	140		18	17/32	63	6976		98/4
May	3	6.258	25.941	2				3	1	980	1.80		10.64		12.242			18	17/	63	683/4		988
0	10	b.468	12. bg3	Σ				3	(980	2.80		10.64		12.242			18	B2	632	68%		99/4
	17	b. 889	25.701	>				3	1	980			10. bit		12.242			18	17/32	632	694		99/4.
	24	6.556	24.876	2				3	1	10	2.80		10.64			140		18	17/32	63 2	704		99/8
	31	6.579	19.942	٤				3	1		1.80		10.64		12.242			18	44	632	70%		99 4
June	1	6.639	16.998	2				3	1	980	1.80		10.64			140		18	17/32	632	7011		99/4
	14	6.757	15.331	2				3	- 1		2.80		10.64			140		18	17/32	631/2	711/8		99/8
	21	6.834	17.587	2				3	1		2.80		10.64			140		18	17/32		71 %		100 4
	28	6.832	62.972	2				3	1	980	2.80		10.64		12.242	140		18	17/32	63 2	698 x1		100/8
E CONTRACTOR OF THE PARTY OF TH									1 5	1			1										. 3
						MARKET AND AND ADDRESS OF THE PARKET AND ADD	A STATE OF THE PARTY OF THE PAR		A Comment of		1		1		13			The same					

		,											EXCHAN	GES ON LOND	OON.						PRICE OF			
			TOTAL BULLION,	Reserve,			RATES OF	DISCOUNT.		,	PARIS.	NEW YORK.	BERLIN.	AMSTERDAM.	MILAN.	Zerich.	BRUSSELS.	JAPAN (KOBE).	ĮNDIA (BOMBAY).	MARKET DISCOUNT RATES.	SILVER.	Price of	Average Daily Clearing	WHEAT, Average
	1950.		Bullion, Bank of England.	Bank of England.	Great Britain.	France.	Germany.	The Netherlands.	India.	U.S.A. (New York)	T. T. Francs.	T. T. Dollars.	T. T. Marks,	T. T. Florins.	T. T. Lire.	T. T. Francs.	T. T. Francs.	T. T. Yen.	Pence.	3 Months' Treasury Bills.	Price per Oz. •999 fine.	2½ % Consols.	for the Week.	Weekly Price.
	July	5	6.864	54.261	2				3	1	980	2.80		10.64		12.242	140		18	17 32	631	69		104/8
	1	12	6.970	48.535	2				3	-1	980	2.80		10.64		12.142	140		18	17 32	632	69 76		1071-
		19	7.061	45 617	2				3	1	980	2.80		10.64		12.242	140		18	32	632	69 76		106/8
		26	7.167	37.437	2				3	9	980	2.80		10.64		12.242	140		18	17 32	632	6976		106/8
	Angust	2	7.150	28.275	2				3	1	980	2.80		10.64		12.242	140		18	32	632	692		108/4
	J	9	6.860	27.510	2				3	1 -	980	2.80		10.64		12.24 1	140		18	17 32	632	69 16		106/8
		16	6.683	37.114	2				3	1	1-980	2-80		10 64		1224/	140		18	17 32	63/2	70 %		106/8
		23		48.801	2				3	1	980	2.80		10.64		12-24/	140		18	32	63 1/2	72 /16		106/8
		30	5.851	53.820	2				3	1	980	2.80		10.64		12.24 2	140		18	17 32	635	718		106/4
	September	6	5.150	16.182	2				. 3	1	980	2.80		10.64		12.242	140		18	17 32	632	70 16 XC		106/4
		13	4.647	60.459	2				3	1	980	2.80		10.64		12.242	140		18	31	633	7275 70		106/8
		20	3.973	67.874	2				3	1 1	1-980	2.80		10.64		12.242	140		18	17 35 17 31	63 2	71 16 XD		100/8
		27	3.449	70.195	2	1			3	1	980	2.80		10.64		12.242	lito		18	31	632	724x0		1071-
	October	u	3.072	70.345	2	1111			3	1	980	2.80		10.64		12.242	140		18	32	635	72 % x0		107/4
		11	3.057	72.080	2				3	1	980	2.80		10.64		12241	140		18	32	631/2	73 %		109/8
+		18	3.035	74.442	2				3	1	980	2.80		10.64	-	12.242			18	17 32 17	632	73 76		110/4
		25	2.941	80.313	2				3	1	980	2.80		10.64		12.242	140		18	32	70	73 8		110/8
	November	1	2.683		2				3	1	980			10.64		12-24			18	17 32	70	74,		1111-
		8	2.705	74.355	2				3	1		1.80		10.64		12.245			18	131 131 131 131 131	70	73 76		111/8
		15	2.597	72.638	7				3	1-		2.80		10.bet		12.243			18	31	70	73 18		112/4
		22	2.379	72.824	2				3	1		1.40		10.04		12.245			18	31	10	73 8		112/8
		29	2.176	66.149	2				3	1		2.80		10.64		12.242			18	31	70	714		112/4
	December	6	1.926	43.934	2				3	1	980	2.80		10.64		12.242			18	17/32	70	71%		112/8
		13	1.761	37.442	2		-		3	1	980			10.64			140		18	32	70	7136x)	113/-
		20	1.732	28.429	7				3	1	980			10. but		12.24			18	17/32	70	701/6;	x)	113/-
		27	1.848	19.169	2				3	1	98.	2.80		10.64		12.242	140		18	17/32	70	70%,	9	113/4
100											1													
															1						*			

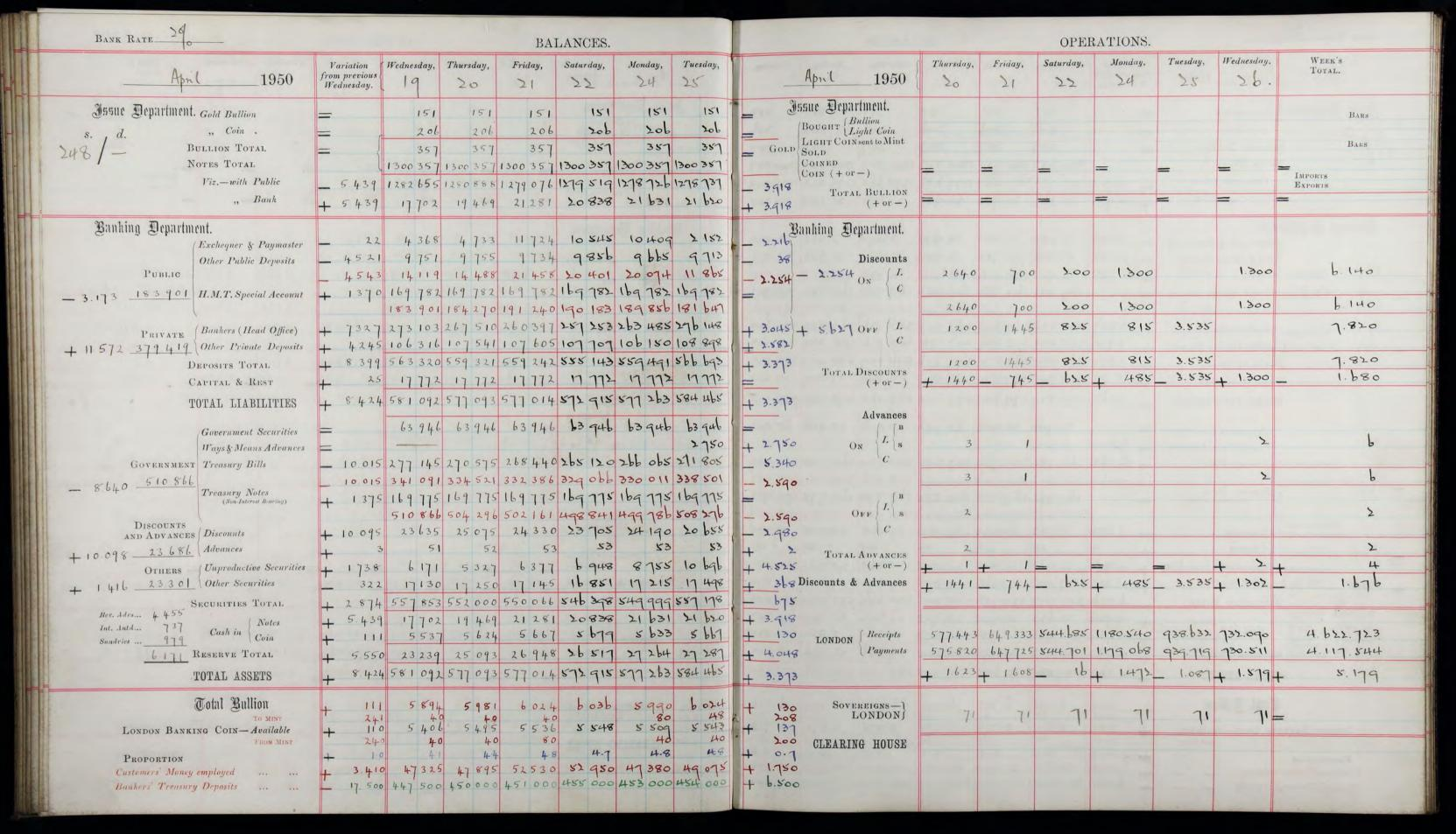
1950.	gan	4 3	au 11	Jan 18 9	Jan 28	Feb 1	Feb 8	Feb (5	Jet 22	Mar I	Mar 8	Mar 15	Marz	Marza		1950.		apr 5	apr 12	04.19	ipseb	May 3 M	ay 10 1	May 17	Mayru	May 31	June 7	June 14]	une 21 '	June 28
Bankers-Country Branches .	19.1	13 1	8.614	19.255	18.966	14.0gb	16.931	16.878	16.970	18.314	17.668	18.657	18.31	2 17.049	2 3	Bankers—Country Br	ranches .	18.810	17.203	20.109	18.420	16.005	17.602	18.341	17440	17467	(8.121	18.117	19 363 1	5.783
" Law Courts Branch .		18	120	115			1	117		- 1				1		" Law Courts	The second secon	110		106	91	103	102		132	127	127	127	120	15.0
Central Banks—Drawing Office	57.2	04 5	8.838	58.283	57.495	bo.298	bo.197	59.513	57918	61.078	19.427	23.917	23.213	5 24.ba		Central Banks—Draw	ving Office	25.261	24.776	27.529	30.921	31.009	33.261	35.815	38.648	35.349	37.589	35 730	34 115 3	6.642
Traders (Head Office)					1	20.623	, ,		, ,		,	,				Traders (Head Office						24.772 >								
Traders—Country Branches	3.6		3.335			2.861	, '									Traders-Country Bra		3.324	2.9kg	3.154	3,130	2.008	2.829	2.625	2.314	2761	2.635	256	2470	2.062
" Law Courts Branch	1.6	73	1.521	1.616	1.848	1.535	1.463	1.868	1.628	1.433	1.445	1.540	1.39	2 1.313		" Law Court	ts Branch	1.429	1.512	1488	1.501	1.480	1.379	1.416	1.388	1.341	1415	1330	1.300	1.268
Rest Suspense	1.4	too	1.475	1.525	1.635	1.918	2.005	1945	1.975		30	50	70	310		Rest Suspense		250	290	290	sbo	sbo	620	665	665	995	995	1.025	1.025	1.322
Interest on Treasury Bills .	7	79	834	832	831	847	873	gib	948	173	197	245	280	+ 310		Interest on Treasur	ry Bills .	334	361	395	420	443	489	828	583	sbs	603	635	666	182
No. 1	13,5	55 1	13.888	13.888	13.888	13.888	13.885	13.888	13.555	13.570	13.570	13.570	13.57	13.57		No. 1		13.590	13.570	13 570	13.570	13.570 1	3.570	13.870	13.570	13.570	13.570	13.5701	3.570 1	3.570
Reserve for Contingencies	49	189	4.989	4.989	4.989	4.989	4.989	4989	4.989	4.989	4.989	4.989	4.98	1 4.980		Reserve for Conting	gencies .	4.989	4.989	4.989	4.989	4.989	4.989	4.989	4.989	4.989	4.989	4 989	4 989	4.989
o/a Central Banking	1.0	00	1,000	1.000	1.000	1.000	1.000	1.000	1.000	1.000	1.000	1.000	1.004	1.000		o/a Central Banking	g	1,000	1.000	1 000	1.000	1.000	1.000	1.000	1.000	1.000	1.000	1.000	1.000	1.000
Stock Frauds	. 8	00	500	500	800	500	500	800	500	500	800	500	500	0 500		Stock Frauds .		500	800	500	800	500	800	500			800	500	500	H
Premises	. 1.2	.00	1.200	1.200	1.200	1.500	1.200	1.200	1.200	1.350	1.350	1.350	1.350	1.350		Premises		1.350	1.350	1.350	1.380	1.350						1 350		
Superannuation Fund .	. 3.8	28	3.528	3.528	3.528	3.528	3.528	3.528	3.528	3.004	3.004	3.004	3.000	4 3.001		Superannuation Fu		3.004	3.004	3.004			3.004					3 004	- 1	H
Reserve for Income Tax Recoverable Provision for Grants	1-1	17	1.117	1.117	1.17	1.117	1.117	1.117	1.117	641	641		but	1 bet		Reserve for Income To	nts)	641	b41	1249	1.249		1.349		1.249	1.249	1.249	1249	1.249	4.5
in respect of Temporary Staff	5	70	570	570	570			570	570				. '	1		in respect of Ten	~ ,	599	599	599	599	599	899	199	599	622	622	122	599	744
and certain Other Risk		22	622	622	622			622	622	622						and certain	n Other Risks	622	622	622	622	622	622	622	615	bis	bis	622	612	615
Provision for Replacement of Equipment Provision for Taxation .		25	528	. 525	525			525	525	615	618				4	Provision for Replacement		618	615	615	615	615	b15	292	292	292	292	292	292	292
Provision for Pensions,—Charter		58	188	188	188			128	188	292		1			1	Provision for Taxa		192	292	292	192	154	154	154	154	154	154	154	154	154
Dividends on Bank Stock Unclaimed for ten years and upwards		53	153	153	153	153	183	153	183	154	154	154			-	Dividends on Bar	nk Stock)	154	154	154	154	17	134	17	11	11	17	17	17	17
Bank Provdt Socty—Dep. a/c		17	1051	1.081	1.081	1.051	1.049	1.049	1.049	1.097	1.097	1.097	17			Bank Provit Socty		1.110	1110	1110	1.110	1.113	1.113	1.113	1.113	1.113	1.102	1102	11021	.102
Superannuation Fund—Dep. a		ba	69	ha	ba		ha	ba	,	, ,	,,	1	1	1		Superannuation Fund		136		136	136	136	136	1	136	63	63	63	63	63
Rebate		1	1		1					,,,,		(1-1)	(00	100		Rebate														
Charges, &c., Accrued Due		21	21	13	23	13	21	21	21	>	>	>	,	2		Charges, &c., Accrue	4.734	2	>	2	2	1	1	2	2	2	1	2	2	2
Customers' Deposits in United States Dollars	1	10	10		1.			10	10	10	11	(1	11	11		Customers' Deposits		11	11	11	11	11	11	11	11	11	11	11	11	11
	,			,,,													,													
																														- 1
																														=
Currency Account in United States Dollars	}	10	10	10	10	lo	10	10	10	10	11	11	11	11		Currency Account in	States Dollars	11	11	11	11	11	11	11	11	- 11	11	11	11	11
														,	1															
										-																				
													-		-															-
															10 .	ALT I	T.F.			-	-								0.00	21.0
Note Issue Overdraft		33	112		1					-1	100	100000		1	10	Note I me Overdr		1.	1.1			11-	Gas/	1		1.1.	ala		398	
Note Issue Income a c .		36	458			807		,			454	554	637			Note Issue Income a		b15			1	667	3					224		143
,, Expenses a c .				590				751						45		" Expenses	s alc.	147				278							423	
3	134	193 1	30.900	130.674	129.305	127.640	131.357	132.728	130,600	134810	92.118	98.134	98.17	1 101.03	-			99.404	102.071	106316	108.021	104.861 1	10.524	112.253	111.630	111.795	114.166	111.406	111.118	11.7.411
	-																													
						(Action)	1	-	1000	-			-	1					The same of the sa							-				li li

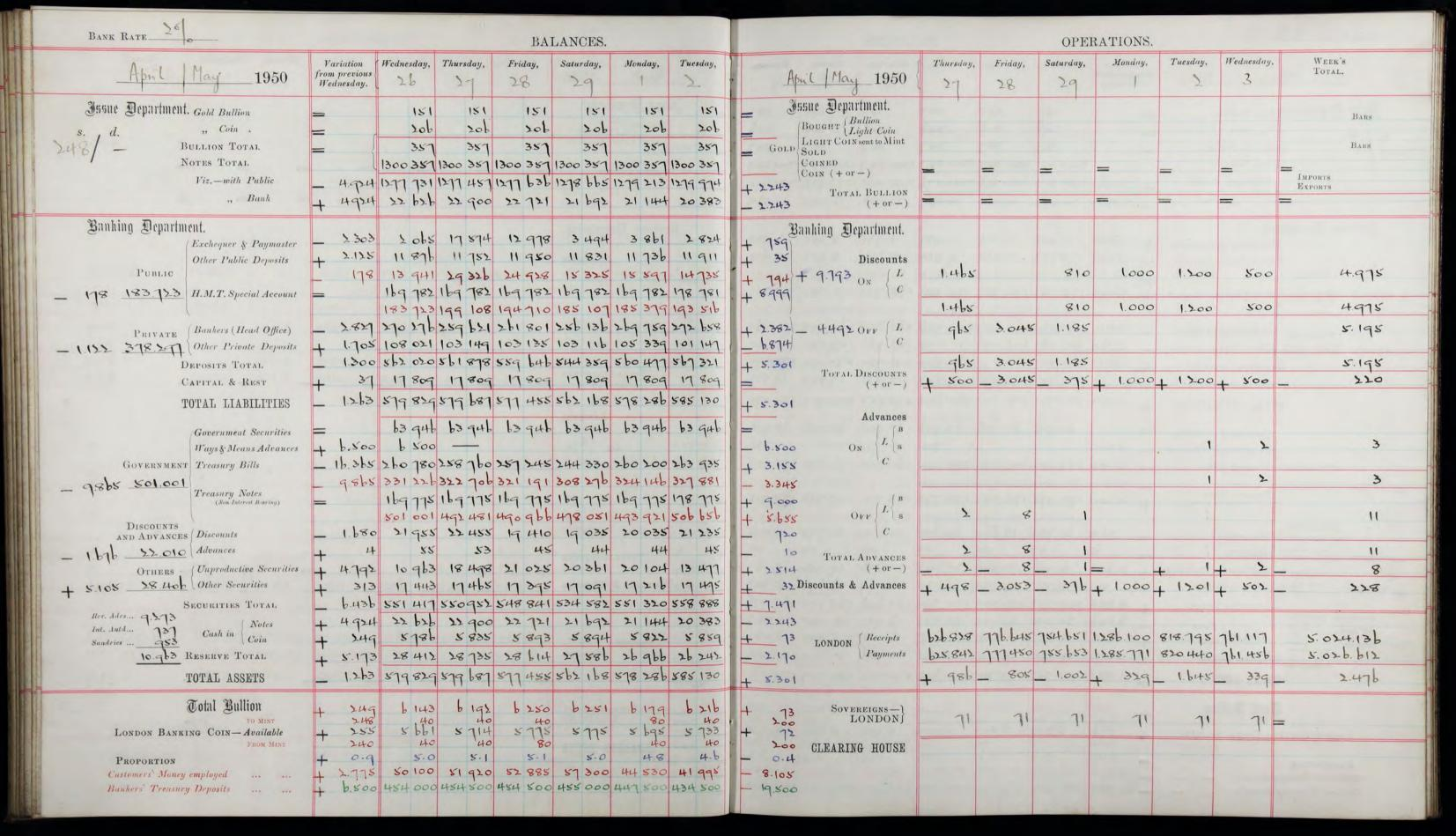
1950.	July !	5 Ja	ly 12	July 19	July 26	Agnot 2	Augustq	Augustib 1	August23	August 30	September 6	September (Septender!	Sopkenber)	7		1950.		October 4	October 11	October 18	October 25	November 1	Nove by 6	November 15	November 22	November 29	Secumber b])ecule, 13	December 1	December 27	
Bankers—Country Branches .	18.02	5 17	736	19.460	14.249	15.477	16.584	19.830	19767	17.935	17.315	19.091	19.383	16.701		Bankers	—Country Bra	anches .	19 107	18.628	18.098	18.831	17.533	17.250	18.720	18.495	16.077	16.687	17.105	18.403	14.650	
" Law Courts Branch .	12	7	136	131	136	135	129	124	148	146	144	144	145	143		,,	Law Courts	Branch .	127	142	142	143	142	138	141	141	139	138	136	123	133	
Central Banks-Drawing Office	35.62	5 31	.125	36690	39.871	37.775	35.929	36.984		34.741	34.691	35.156	31.457	33.257		Central	Banks-Draw	ing Office	32.094	30.937	27.988	26823	27.965	27.253	26.743	24.709	25.718	27.349	25835	27.206	26.950	
Traders (Head Office)	29.25	2 2-	1816	26.172	25.663	28 294	29.127	27493	26.401	26.836	26.884	27.166	26.479	27.25		Traders	(Head Office)	28.338	27.108	25.679	27.131	28 642	26.002	26.213	24.896	13.853	25.469	24443	24.544	25.58b	
Traders—Country Branches	2.25	51 3	1.138	2.175	2 33 3	2.170	2.251	2.119	2078	2.730	2.295	2.387	2.162	2.57	3	Traders	-Country Bra	anches	2.096	2737	2385	2.547	2.865	2.895	2909	2.706	2.168	2.188	2.343	2472	1.952	
,, Law Courts Branch	1.48	30 1	126.	1327	1.377	1.400	1.469	1.501				1.517			4 1	1	Law Courts	s Branch	1.484	1.529	1.484	1.431	1.420	1.313	1425	1318	1.362	1.441	1.528	1.589	1.513	
Rest Suspense	132	51	360	1.395	1.435	1.740	1.740	1.565	1.620	1.900	15	30	55	293		Rest St	ispense		310	350	350	350	615	700	740	410	995	995	1.055	1.055	1.325	
Interest on Treasury Bills .	70	+	735	768	800	831	865	883	907	911	195	221	246	258	,	Inter	est on Treasury	y Bills .	288	322	335	367	398	417	442	466	476	517	559	588	592	
No. 1	13.57	0 13	570	13.570	13.570	13.570	13.570	13.570	13.570	13.570	13.683	13.683	13.683	13.183	3	No. 1			13.683	13.683	13.683	13.683	13.683	13.683	13683	13.663	13.683	13.683 1	3.683	13.683	13.683	
Reserve for Contingencies .	498	89 1	1989	4.989	4.989	4.989	4.989	4989	4.989	4989	4.989	4.989	4.989	4.900		Reser	ve for Conting	gencies .	4989	4.989	4.989	4989	4.989	4.989	4.989	4.989	4.989	4989	4.989	4.989	4989	
o/a Central Banking	1.00	00	1.000	1000	1.000	1.000	1.000	1.000	1.000	1.000	1.000	1.000	1.000	1.000		o/a C	entral Banking		1.000	1 000	1.000	1.000	1.000	1.000	1.000	1.000	1.000	1.000	1.000	1.000	1.000	
stock Frauds	to	00	500	500	500	500	500	500	500	500	100	500	500	Joc soc		si Stock	Frauds .		500	500	500	too	500	500	too	500	500	500	500	500	500	1
Premises	1.33	10 1	350	1.350	1350	1.350	1.350	1.350	1350	1.593	1.593	1.593	1.593	1.593		Prem	ises		1593	1.593	1.593	1.593	1.593	1.593	1.593		1.593	1	1.593	1.593	1.893	
Superannuation Fund	3.00	34 3	cou	3004	3004	3.004	3.004	3.004	3.004	3.004	3.004	3.004	3.004	3.000	F	Supe	annuation Fu	nd	3.004	3.004	3.004	3.004	3.004	3.004	3.004	3004	3.004	3.004	3.004	3.004	3.004	
Reserve for Income Tax Recoverable Provision for Grants	1.24	19 1	249	1.249	1249	1.249	1249	1249	1.249	954	954	954	954	951	f		ve for Income Ta		954	954	954	954	954	954	954	954	954	954	954	954	984	
in respect of Temporary Staff	59	9	599	599	599	599	599	599	599	612	577	577	577			9	in respect of Tem	porary Staff	577	517	577	577	577	577	577	577	377	577	577	577	577	
and certain Other Risk		22	622	677	622	622	622	622	622	622	955	777	625	87,7		SO S	and certain	Other Risks	827	622	622	977	622	632	777	622	627	622	622	622	622	
Provision for Replacement of Equipment			615	615	615	615	615	615	615	721	721	721	721	721			sion for Replacemen		721	721	721	721	721	121	721	121	121	721	721	121	721	
Provision for Taxation .	. 29		292	292	292	292	292	292	292	458	166	166	ibb	126		1	ision for Taxa		1,89	166		166	166	166	166	155	166	166	166	166	155	
Provision for Pensions,—Charter Dividends on Bank Stock	13	4	134	154	154	154	154	154	154	127	137	133.	133	127			on for Pensions, lends on Ban		133	155	155	153	155	133	133	133	133	155	155	188	133	
Unclaimed for ten years and upwards	100		17	100	17	1001	1001	17	17	1	11	17	17	17		1	claimed for ten years	,	1000	1.00	1000	100	1000	1.091	1.091	1.091	1001	1.087	1.087	1.081	(.081	
Bank Prov ^{dt} Soc ^{ty} —Dep. a/c	. 1.09	3	098	1096	109%	1.094	197	1.094	17	1094	1092	1092	1.1	1.092			Prov ^{dt} Soc ^{ty} —I		1.09%	1098	1.098	101	1098	101	101	101	101	38	38	38	38	
Superannuation Fund—Dep. a/c		, 5	03	-,+1	-41	11	171	197	197	4	101	101	101	101			nnuation Fund		101	101	101	101	101			.01	-		36	20		
Rebate		3	3	1	1	1	3	2	1	11	11	11	22	22			s, &c., Accrue		22	22	22	55	22	22	22	22	12	22	22	22	22	
Customers' Deposits in		-	11	11	11	11	11	11	11	22	77	25	11	11			ers' Deposits	in)	11	11	11	11	11	11	11	11	11	11	11	11	11	
United States Dollars		1	110	11		- 1	- 11	- 11		1.4	-/(,,,	- 11	11			United S	tates Dollars				-11			- ' '		11.		- 1	,,,		4
														-		-																4
Currency Account in United States Dellars	}	11	11	- 11	11	11	11	11	11	11	-11	-11	11	11		Carren	cy Account in	tates Dollars	11	11	11	11	11	11	11	11	11	11	11	11	11	
					1				- "																							
						-										1																
Note Issue Overdraft			146													1										,	-	-				
Note Issue Income a c .		4	4	524		-	1.501	1.900	2.028	2.145	435	528	620	673		Note I	ssue Income a	c	451	551	2.273	2.363	614	618	537	602	110	745	876	966	1.019	
" Expenses a c .	. 5	60	200	275	617	703	749	749	749	733				47		,,,,,,,,,,,,,,,,,,,,,,,,,,,,,,,,,,,,,,,	Expenses	alc.	131	131	13.5	178	268	268	268	268	317	398	395	398	442	
	115.3	266 11	14.121			2114.261						115.376	111.0b	5 111.140					112.746	110.675	107.104	108.310	107.898	104.113	105.317	101.450	100.386	102.2721	00.503	103.566	99766	
										11		1																			1,1	
					-		and the same of	-	Cap.	-					Acres 1	-	-			-				-		-			-			

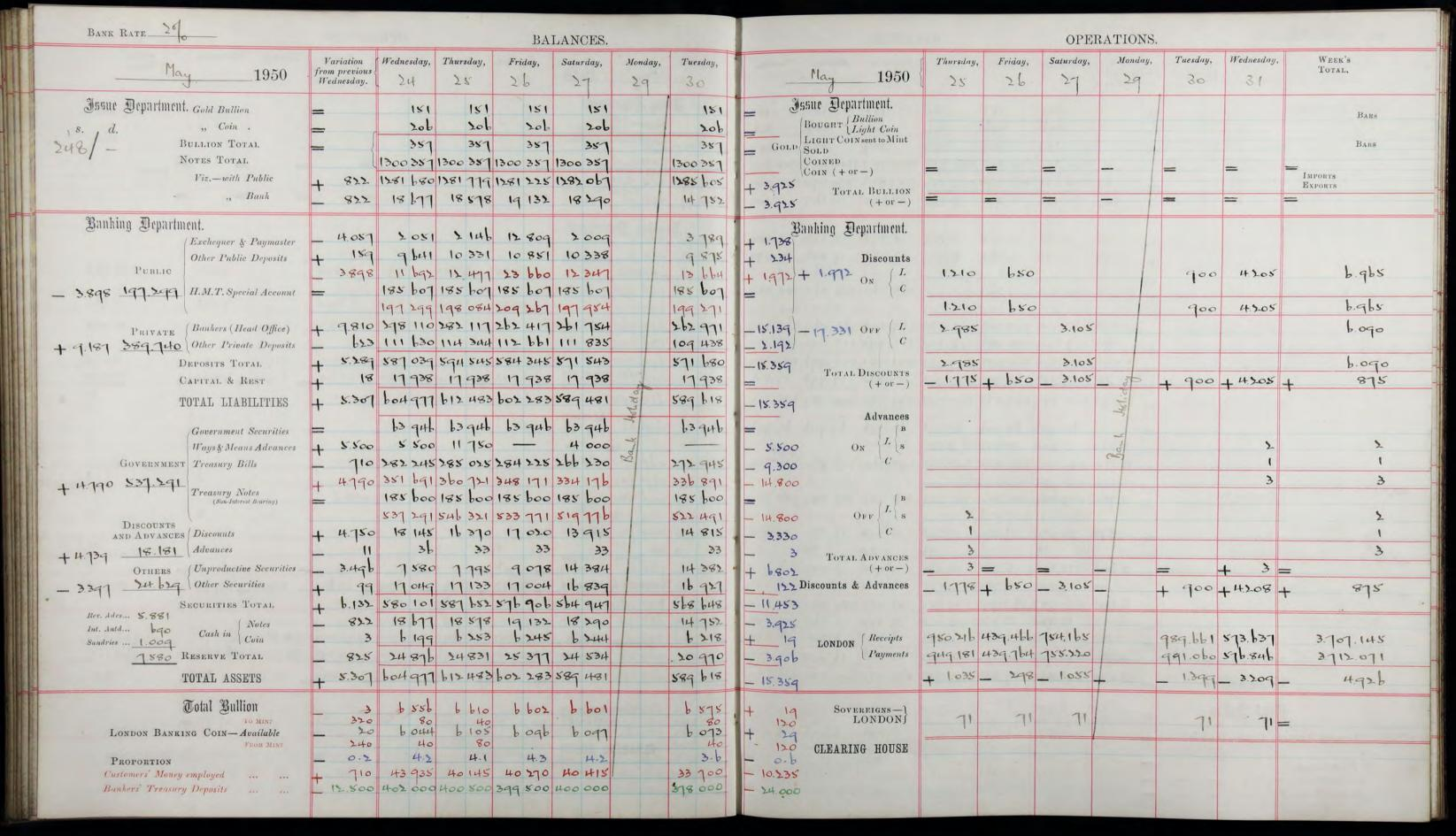
BANK RATE 26			1	BALANCES			= 0.9	12		OPER	ATIONS.			
	Variation from previous Wednesday.	Wednesday,	Thursday, Friday	y, Saturday,	Monday,	Tuesday,	January 1950	Thursday,	Friday,	Saturday,	Monday,	Tuesday,	Wednesday,	WEEK'S TOTAL.
Issue Department. Gold Bullion	_	151	151	51 15	1 15	1 151	Jesue Department.							BARS
s. d. "Coin .	_	206		06 201			BOUGHT (Bullion Light Coin LIGHT COIN sent to Mint							Baks
248 / — BULLION TOTAL NOTES TOTAL	- {	357	357 3 1350 357 1350 3	35	,		= Gold Sold Coined		_	_	_	_	_	= .
Viz.—with Public			1296 365 1289 s				Coin (+ or -) Total Bullion							IMPORTS EXPORTS
", Bank	+ 22.265	so bqu	53 992 bo8	29 bo 580	1 63 33	s 15 sqb			=	=				
Banking Department.	1 7.281	9 335	4869 95	140 201	1 209	6 4840	Banking Department.							7
Exchequer & Paymaster Other Public Deposits	+ 952	10501			,	8 10 047	L 4495 Discounts			200		1-00		t
Public	+ 8.203	19 836				4 14887	- 4949 + 5.274 ON (L	1.225	1.510	3.880		978		7.260
+ 8.203 117.783 H.M.T. Special Account	=	117 183	97947 979				+ 10.223	1.225	1.510	3.880		975		7.260
PRIVATE Bankers (Head Office)	1 . 1	273 687	286 360 284 c	13 293 bo	1 286 760	+ 290 710	+ 17.028 + 8.9 b 2 OFF (L	760	390	495		1.275	4.870	7.790
- 2.397 407.975 Other Private Deposits			129 949 128 8				_ 8.0bb	760	****	495		1278	4.810	1.190
Deposits Total Capital & Rest		1.	18 162 18 1			, ,	+ 14.23b TOTAL DISCOUNTS (+ or -)			+ 3.055	_		_ 4870	
TOTAL LIABILITIES			547 918 5487				+ 14.236	1						
Government Securities	_	53 934	83 934 53 9	34 53 930	4 53 93	4 53 934	Advances							
Ways & Means Advances	7750			4750	0 750	0 —	- On L s	9					46	86
GOVERNMENT Treasury Bills			289 300 282 4 343 234 336 3				+ 34.475					1	46	56
- 27.415 440.944 Treasury Notes (Non-Interest Braving)	_ 2 .413		97925 979		,	, , ,	+ 34.478 + 10.525							
DISCOUNTS		440 944	441 159 434 >	89 430 250	+ 432 130	9 485 644	+ 44.700 OFF / s	46	1					47
AND ADVANCES Discounts	+ 8945	23 575	24 040 251	bo 28 215			+ 4.340 C	46	-					47
+ 8.931 23.688 Advances OTHERS (Unproductive Securities	1 2.394			15 b 719	7 30		TOTAL ADVANCES (+ or -)	_ 37		_	=	+ 1	+ 46	
+ 2.091 23.382 Other Securities	303		16 408 16 3		1 15 85	8 16 207		+ 428	+ 1.119	+ 3.088	=	- 299	_ 4.824	521
Rec. Ades 4.783	16.387	-	488 bbb 482 b		_		+ 49.282							
Int. Antid 935 Cash in Coin	+ 22.163					0 5 294	- 35 ags ± 52 LONDON Receipts				763.587			4.784.800
7.132 RESERVE TOTAL	+ 22.223		59 252 bb 1			\$ 20 890	_ 35.04b Payments				760.846			
TOTAL ASSETS	+ 5.836	543 920	547 918 548 7	183 547 040	7 552 78	P 228 12P	+ 14.236	+ 2.105	+ 6.834	+ 181	+ 2.741	- 49.003	+ 5.740	<u> </u>
Total Bullion	_ 42		5 b17 5 b	48 5 65	561-	8 651	Sovereigns—	11	21	71	21	21	71	
LONDON BANKING COIN—Available	_ 14	5 120		36 5 145	5 5 119		Sovereigns— LONDON	- 11	11	1,	1,	(,	1,	
PROPORTION	+ 4.2	10.6	11-1	2.4 12.4	+ 12-	8 3.8	CLEARING HOUSE	-	-					
Customers' Money employed	8.875		58 555 58 9 843 000 839 5				4.980		1					
Bankers Treasury Deposits	31.000	833 000	843000 834 3	830 000	81 50	812 000	41 000							

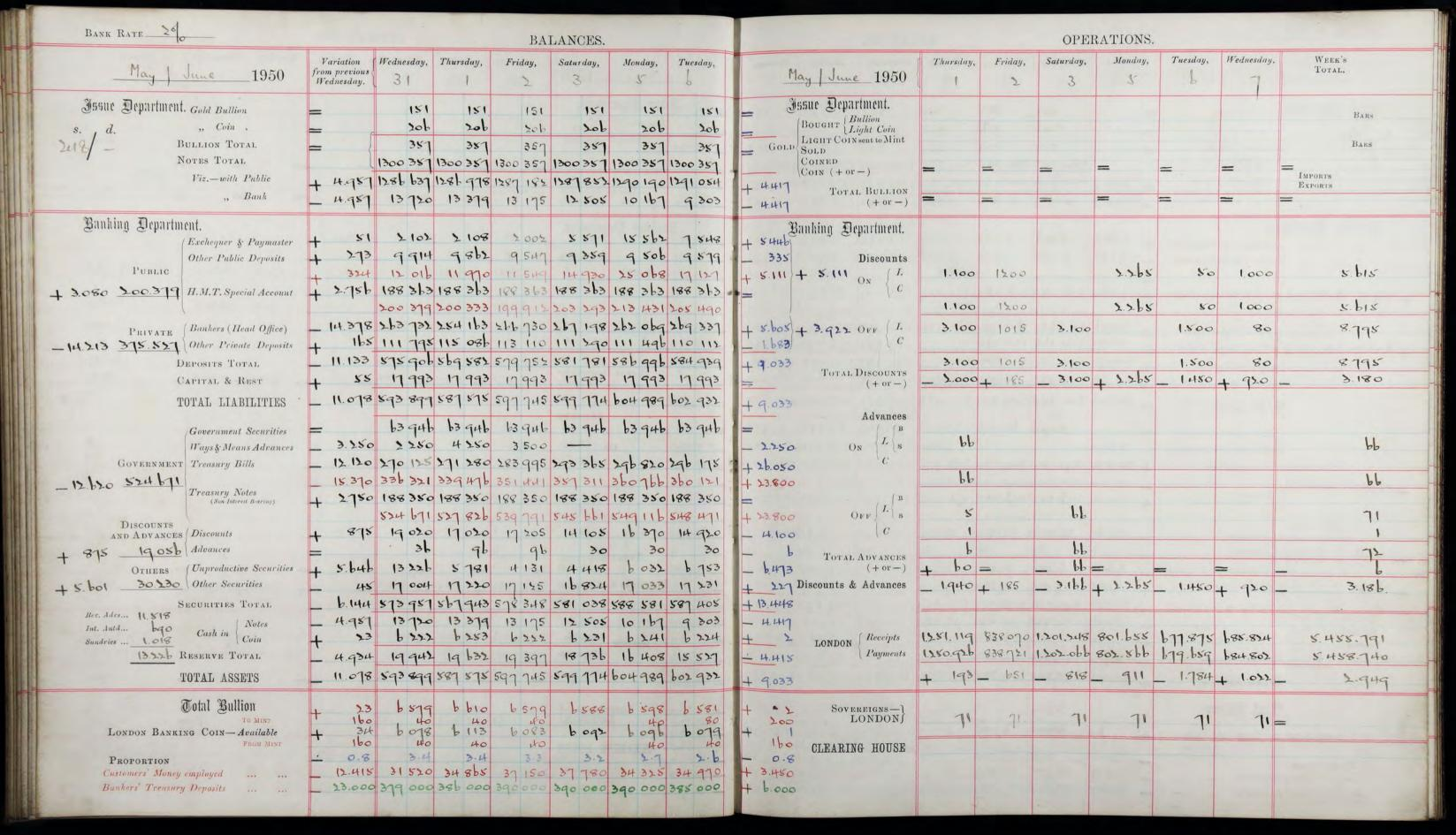


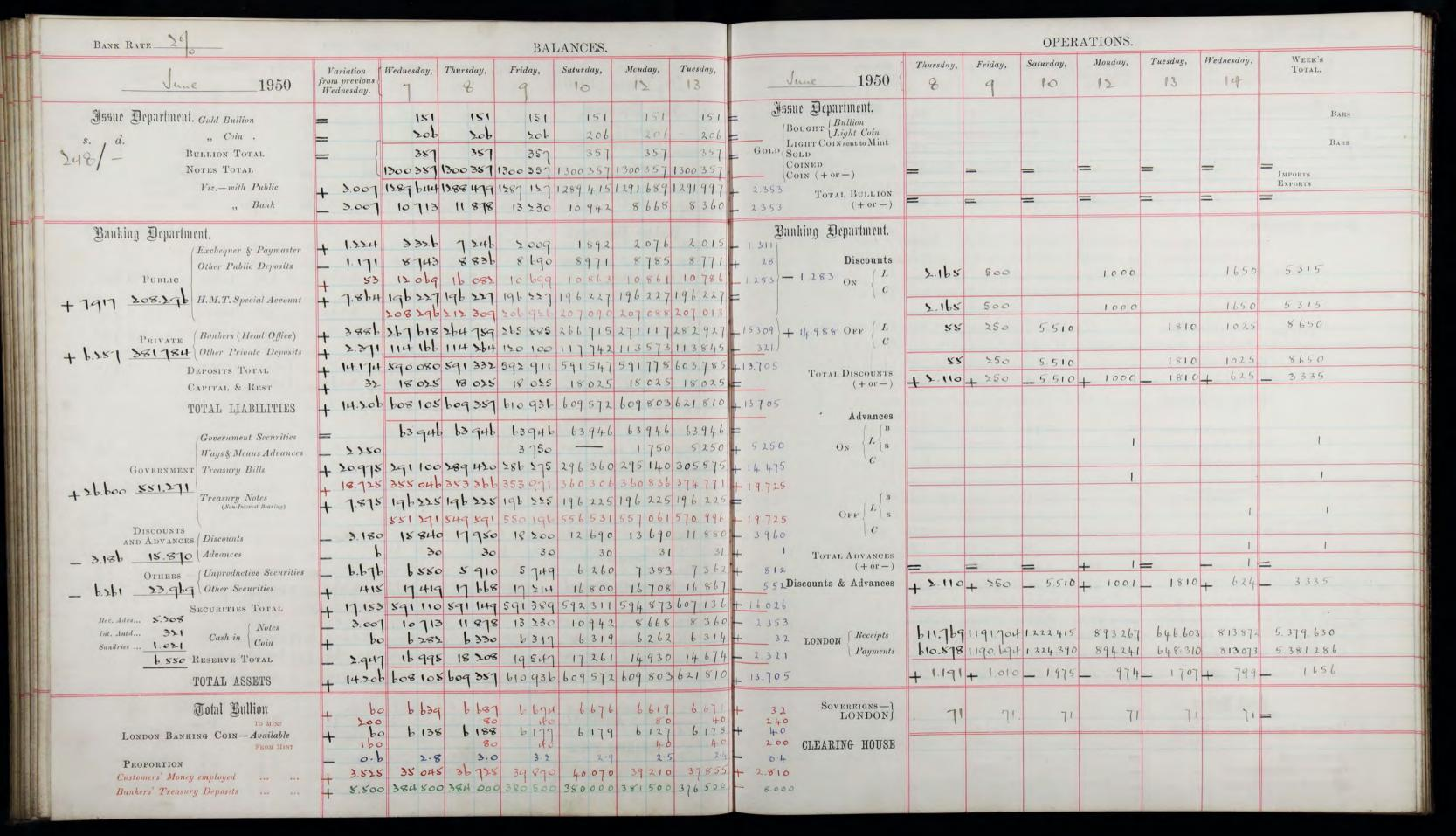
BANK RATE 26				BALANCES.						OPE	RATIONS.			
	Variation from previous Wednesday.	10	ersday, Frida		Monday,	Tuesday,	January 1950	Thursday,	Friday,	Saturday,	Monday,	Tuesday,	Wednesday,	WEEK'S TOTAL.
Issue Department. Gold Bullion s. d. , Coin .	=	151 20b	1000000	51 151 ob 201	151	181	JSSUE Department. BOUGHT {Bullion Light Coin							Bars
248/- BULLION TOTAL NOTES TOTAL			357 1300 3	57 357 57 1300 357	357	387	GOLD COINED COIN (+ or -)		_	=	_	_	_	BARS
Viz.—with Public ,, Bank	- 20.134 12 + 20.134 1						10.544 TOTAL BULLION (+ or -)	=	=	=	=	=	=	IMPORTS EXPORTS
Banking Department. (Exchequer & Paymaster Other Public Deposits		2 888 10 12 541 13	7 b84 15 2 3 375 13 8	02 13 547		2 209	Banking Department.							
Public Public H.M.T. Special Account	+ 9253 11	15 429 33	3 059 29 0	43 24 734	19743	15 839	$\begin{array}{c c} + 1.089 \\ + 410 \\ \hline \end{array} \begin{array}{c} \text{Discounts} \\ \text{On} \end{array} \left\{ \begin{array}{c} L \\ C \end{array} \right.$	1.110		1.280		400	1.000	3.760
PRIVATE Bankers (Head Office)	_ 7.622 2	72 352 25	1701 267 b	66 142 157 88 267 396	137 166 269 732	133 262	- 1.7bo - 8.333 OFF (L	1.110	380	3.210		400	1.000	3.7bo 8.270
— 7.848 403.026 Other Private Deposits DEPOSITS TOTAL CAPITAL, & REST	+ 116 53	35 878 535	1 694 126 7 5 877 540 9 5 245 18 2	18 534 583	530 462	527 985	- b.s73 C - 7.923 TOTAL DISCOUNTS (+ or -)	1.488	380	3.210 _ 1.960		808	2.420	8.270
TOTAL LIABILITIES	+ 157 55	84 123 880	+ 122 559 1	13 552 828	548 707	54b 200	1.923 Advances							
Government Securities Ways & Means Advances GOVERNMENT Treasury Bills	= .		3 934 53 9				$ \begin{array}{c} $			2		40	47	89
- 15915 466.629 Treasury Notes (Non-Interest Bearing)	- 25.165 30 + 9.250 11	tq 229 343	400 117 4	74 342 244	336 274	332 499	- 16.730			2		40	47	89
DISCOUNTS AND ADVANCES Discounts - 3.935 19.232 Advances	_ 3.935	19 110 18	804 463 6 8765 183	14 459 644 85 16 425 66 68	16 425	16 020 108	OFF (L\s) 3.090	5P					40	96
OTHERS Unproductive Securities 22.842 Other Securities	_ 399	6979 7	105b 73	72 7735	783b	8 74H	TOTAL ADVANCES (+ or -) >77 Discounts & Advances	_ 56		+ 1.958	_	+ 40 _ 365		96 - 7 - 4.517
SECURITIES TOTAL Hee. Ades 4.818 Int. Antd 952 Cash in Sundries 1.232 Coin	+ 20.134 1	40 002 45	837 505 4 6958 48 4 5327 5 3	07 47953	49 903	so sub	- 18.34b + 10.544 - 121 IONDON (Receipts	12/32/2	2315/10	1205303	919.125	lavus	1110001	b. 184.37b
LGIS RESERVE TOTAL TOTAL ASSETS	+ 20.244 4	48 420 51		35 53 290	SS 188	88 843	+ 10.423 Payments	1388.182	728.647	1.208.283	976.888	672652		b.141.868
Total Bullion	+ 110	5775 5	684 x b	ss s bqu	5 b42 37	2 p29	Sovereigns— LONDON	71	71	71	71	71	11 =	
LONDON BANKING COIN—Available FROM MINT PROPORTION Contention	+ 3.8	8.4	9.5 9	9 9.9	10.4	5 125	CLEARING HOUSE						\ \ \ \ \ \ \ \ \ \ \ \ \ \ \ \ \ \ \	
Customers' Money employed Bunkers' Treasury Deposits	_ 1.(38 8 _ 99.500 bg	18 800 P80	9 000 PP3 2	00 bug 500	46 685 614 500	46 160 bog 500	7.070							

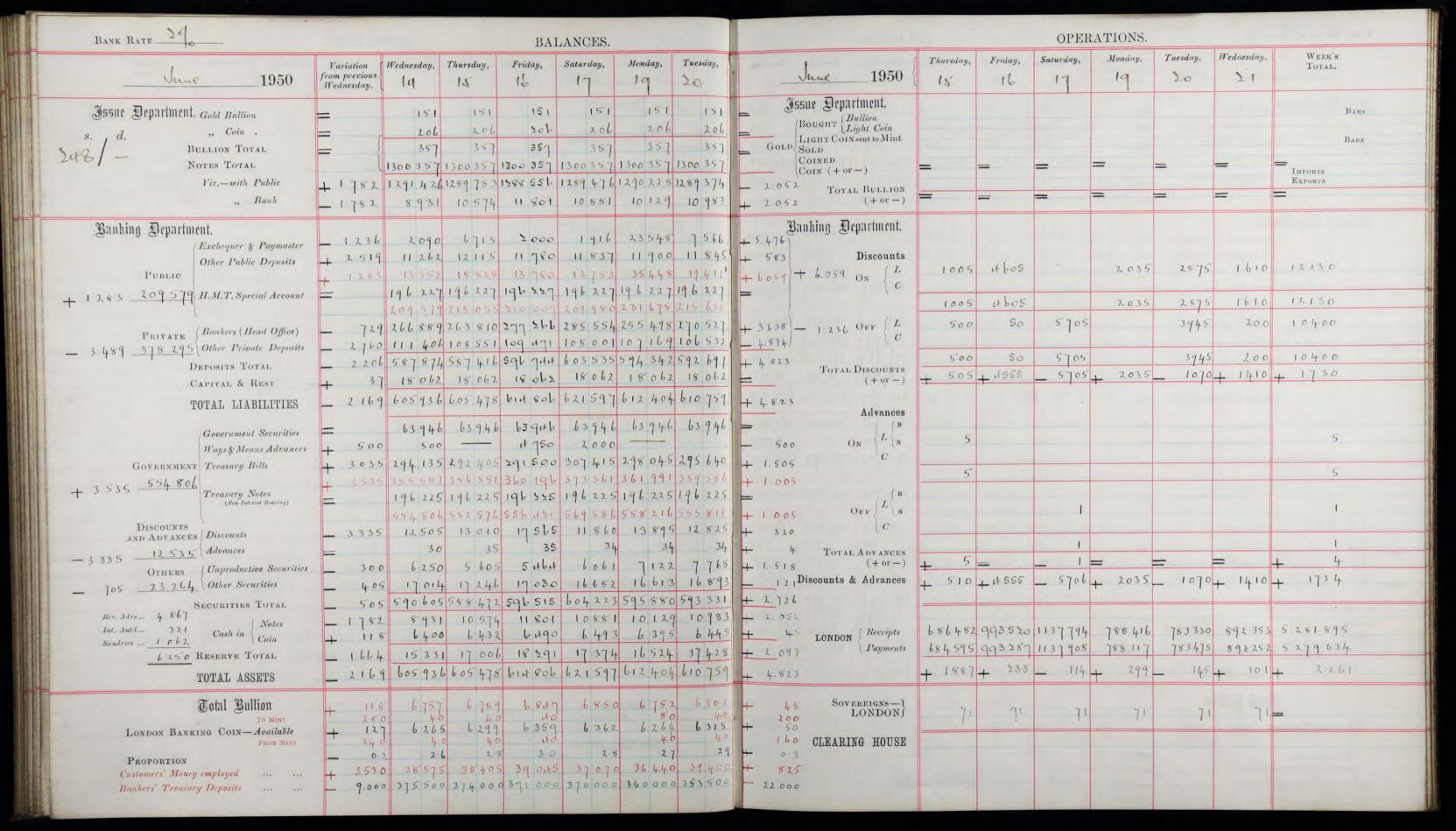


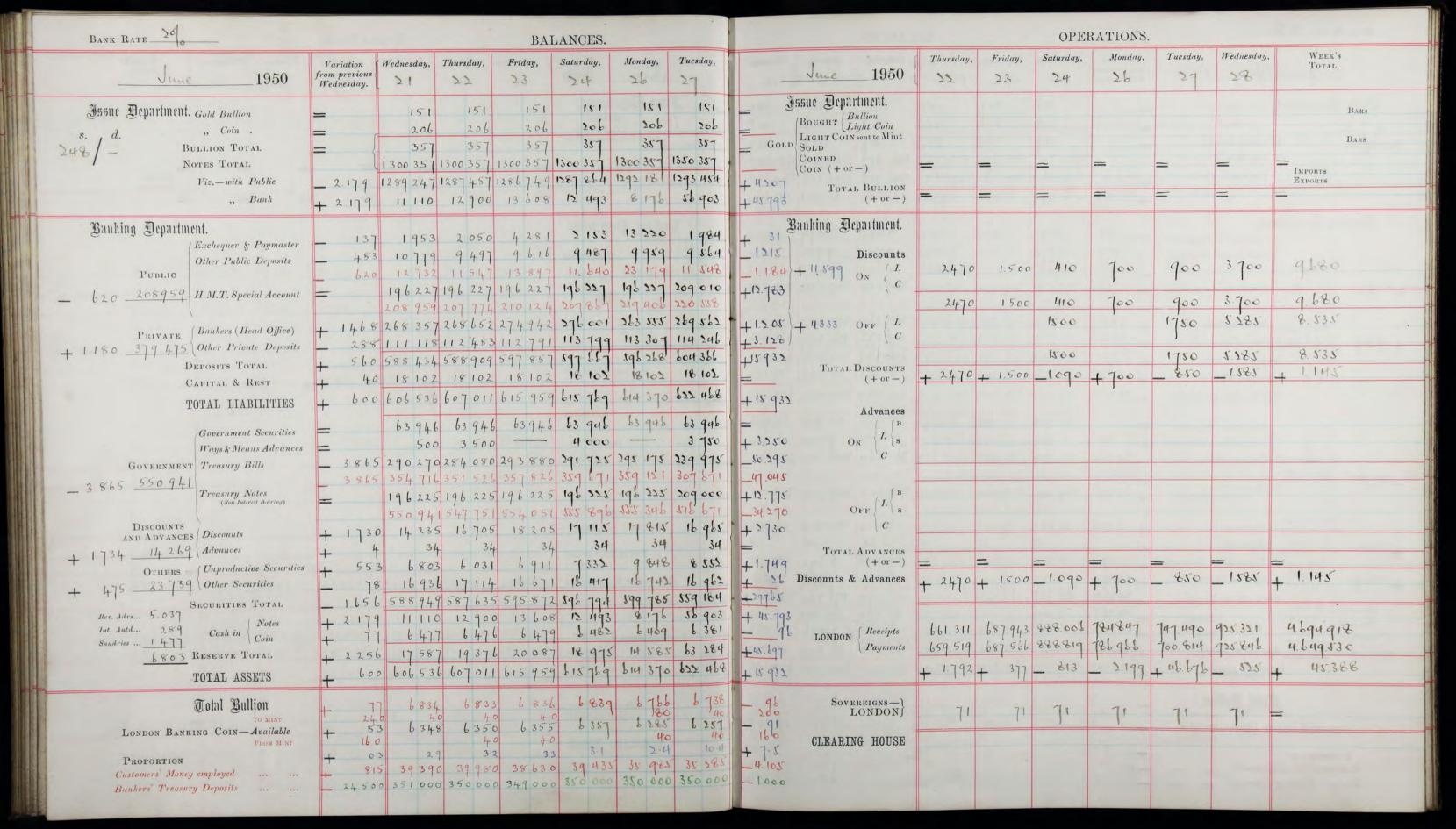




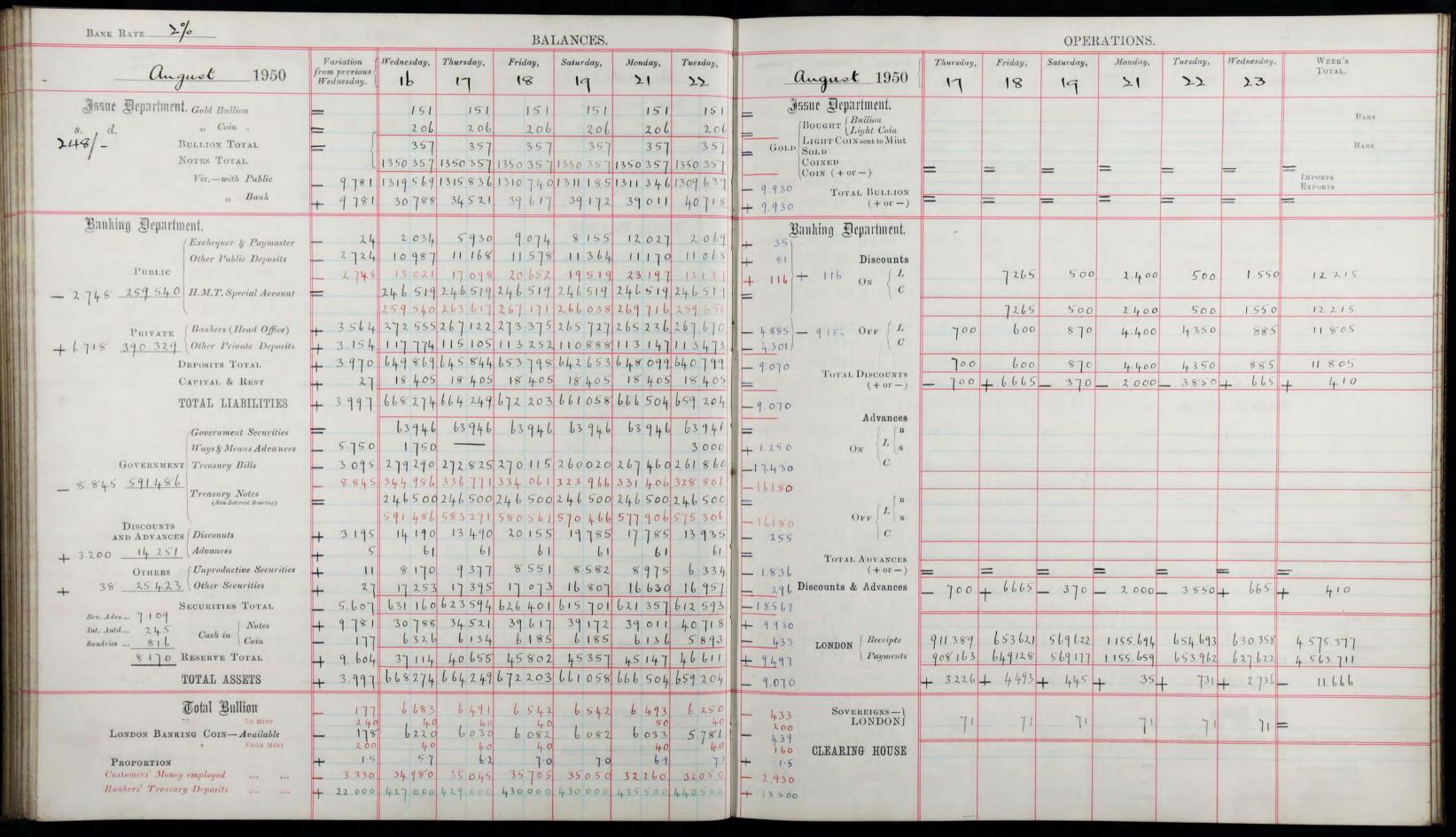








BANK RATE 1%				BA	LANCES.						OPE	RATIONS			
June / July 1950	Variation from previous Wednesday.	Wednesday,	Thursday,	Friday,	Saturday,	Monday,	Tuesday,	June / July 1950	Thursday,	Friday,	Saturday,	Monday, ≥	Tuesday,	Wednesday,	WEEK'S TOTAL.
Jesue Department. Gold Bullion s. d. "Coin . Lus – Bullion Total.	=	151 20b 357	151 206 357	151 20b 357	151 20b	151 20b 357	151 20b	BOUGHT (Bullion Light Coin Sold)							Bars Bars
NOTES TOTAL Viz.—with Public " Bank	+ 4.613 + 45.387	1350 357	1294 521	1		1300 013	1301 683	Coined (+ or -) + 7.823 Total Bullion (+ or -)	=	=	=	=	=	=	IMPORTS EXPORTS
Banking Department. Exchequer & Paymaster Other Public Deposits PUBLIC H.M.T. Special Account	+ 138 1.009 871 12.783	2091	10 107	9 898	9741	9 942	9 931	Banking Department. - 38 + 161 + 123 + 9.031 On L C	3.010	1650	1.725	3.600	1.915	5.425	17.335
PRIVATE (Bankers (Head Office) 4 9.139 388. 614 Other Private Deposits	+ 1.84b + 1.293 + 21.051	276 203	276 123 115 383	221 062 332 466 115 723	221 336 287 369 119 322	221 051	219 901	412 + 2976 OFF (L +3.388)	3.020	1.650 3.350	200	3.600	1915	300	17.335 9.605
DEPOSITS TOTAL CAPITAL & REST TOTAL LIABILITIES	+ 31.102	18 153	18 153	18 153	18 153 646 380	18 153	18 153	TOTAL DISCOUNTS (+ or -)	41.020		+1.525	+ 3.600	4355	45.125	9.605 + 7.730
Government Securities Ways & Means Advances Treasury Bills	+ >50.140		240 833	12500	26,660	7250	63 946 6 750 253 355 324051	$ \begin{array}{c ccccccccccccccccccccccccccccccccccc$	1					1	Σ Σ
DISCOUNTS AND ADVANCES Discounts	+ 12.775	209 000	200 000 516 801	209000	209 000	209 000	217 900	+ 8.900 +28.125 OFF \L\\\ 8				t			1
+ 1.148	+ 11.49b + 191 - 24.283	18 299 17 127 384 666	17409		35 17 548 17 180 586 194	17244	7024	± 38 4 Discounts & Advances		= _ 1700	+ 1225	+ 3.599	2.440	+ 1 -	+ 1.731
Int. Antd 289 Int. Antd 289 Sundries 1.388 Cash in Coin RESERVE TOTAL TOTAL ASSETS	+ 45.383 + 45.383		6 524 6 524	53 722 6 547	6 546 6 546	50 344 6 456 56 800	48 674 6 486 57 140	- 7.813	919.131	1.776.419	901.676	769.179	818.109 2.848		b.obo. 514 b.obg. 220
Total Bullion To MINT LONDON BANKING COIN—Available FROM MINT PROPORTION Customers' Money employed Bankers' Treasury Deposits	- 240 + 3 + 240 + 1.40	38 430		6 4 29 9 0 39 080	6 428 95 40 050	6 336 40 9.3 37 615	6 347 4d 8.8	Sovereigns—} LONDON LONDON CLEARING HOUSE	71	71	7'.	71	71	71 =	



BANK RATE 2%				BA	LANCES.						OPE	RATIONS			T - 2 705
August / September 1950	Variation from previous Wednesday.	Wednesday,	Thursday,	Friday,	Saturday,	Monday,	Tuesday,	august/September 1950	Thursday,	Friday,	Saturday,	Monday,	Tuesday,	Wednesday,	WEEK'S TOTAL.
Issue Department. Gold Bullion	_	151	151	151	151	151	151	Issue Department.							
s. d. " Coin .		206	206	206	206		206	BOUGHT Bullion Light Coin							Bars
Sullion Total.		357	357	357	357	357	357	GOLD SOLD LIGHT COIN sont to Mint							Bars
Notes Total						1350 357		COINED							DARS
Vizwith Public						1300 293		Coin (+ or -)	_	=	=	=	=	=	IMPORTS
", Banh	+ 5452			51 862		50 064	1 1	TOTAL BULLION (+ or -)	=	=	=	-	_		Exports
Banking Department.	1														
Exchequer & Paymaster	3.841	3 432	2057	8 199	2073	16 783	10 659	Banking Department.							
Other Public Deposits	5.338	9 320	9 793	9762	9 566	9 523	8 369	Discounts Discounts Disco							-
Public		15, 125	11 850	17961	11 639	26 305	19 028	+6.276 +6.276 ON { L	1.005	1.000		3.200	3.775	1.105	10.085
_ 5.33& 259.271 H.M.T. Special Account	=	246 519	246 519	246 519	246519	246 519	246 519	C					11		
, ,		259 271	258 369	264480	258 158	272 824	26554		1.005	1.000		3.200	3.775	1.105	10.085
PRIVATE Bankers (Head Office)	- 2.738	260 68b	270 837	253 667	268 028	248 503	266 477	+5791 +3.984 OFF (L	1.595	5.135	1.380	1.500	340	300	11.250
	2.354	113 790	113 964	114 455	112 798	115 443	111 983	(C	'						
DEPOSITS TOTAL		633 747	643 170	632 602	638 984	636 770	644007	TO TO		5.135			340	300	11.250
CAPITAL & REST	+ 24					18 458		+ $(+ or -)$ $-$	590	_4.135	2.380	41.700	+3.435	+ 805.	1.165
TOTAL LIABILITIES	_10.406	652 199	661 618	Pri opo	657 442	655 228	662 465	410.266.							
Government Securities		63 946	63 94h	63 946	63 gub	63 946	63 gub	Advances		-					
Ways & Means Advances		110	8 500	-	8-50		140	$\bigcup_{n=1}^{\infty} \operatorname{On} \left\{ L \begin{Bmatrix} B \\ S \end{Bmatrix} \right\}$							
GOVERNMENT Treasury Bills	37.775	228 720	229 155	241510			250000	+21,280 ON C						•	
37 775 \$39.166	37.775	292 866	301 601	305 456	315 586	311 181	313 946	121,280							
Treasury Notes (Non-Interest Bearing)	= 111	246 500	246 500	246 500	246 500	246500	246 500	(B							
DISCOUNTS		539 166	548 101	551 956	562 086	557 681	560 446	121.280 OFF L s	25						25
AND ADVANCES Discounts	+ 8.690	23 290	22 700	18 565	16 185	17 885	21320	1.970							
+ 8.693 _ 23.354 Advances	+ '3	64	39	39	39	39	39	TOTAL ADVANCES	25						25'
OTHERS (Unproductive Securities	+ 13.115	18 216	17 753	6 485	6479	8 030	8 290	-9.92b (+or-)	. 25 =	= :	_	=	_	_	25
+ 13.657 35.859 Other Securities	+ 592	17 643		17 354		16 803	17 127	Discounts & Advances	615	4.135	_2380	1 1.700	+3.435	+ 805	1.190
SECURITIES TOTAL	15.425	398379	-	594399		600 438		+8.843				1			1.
Int. Antd Cash in Notes	+ 5.452	48 32 6	50 688		51 121	50 064	58 484	+2.158	2 1 1 1	1035 1100	()	10	1	1	
Sundries 1.072 Coin RESERVE TOTAL	433	5 494		0 0 0	4 802		4 7 5 9	LONDON Receipts	63.806	023.436	1202 123	1.000.075	603.743	050.033	5.475.638
	+ 5.019	13 820			55 923	54 790	55 243				1	1	604.629		5.472.870
TOTAL ASSETS	10.406	632 199	661626	671090	657442	p22 558	662463	+10266	1.700	+ 1.342	- 576	_ 160.	_ 886	+ 1.342 +	2.768
Total Bullion	433	5 851	5 192	5 156	5 159	5 083	5116							- 1	
TO MINT	250	5 377	40	40		5 083 80 4 6 14	10 150	LONDON	71	79	71	71	70	71 =	
LONDON BANKING COIN—Available FROM MINT	200	40	9 121	4 687	4 690	4614	40 40	CITADING HOUSE	1						
Proportion	+ 0.9	8.4	8.6	6.9	8.7	8.6	8.5	+ O.I OLEARING HOUSE							
Customers' Money employed	5.025				27610		30 510	13.720					- 1		
Bunkers' Treasury Deposits	1.000	M30 000	130000	420 000	420,000	457 500	400 000	+10.000		-1					
				-	Mary Mary				-						

BANK RATE 2%				ВА	LANCES.							OPEI	RATIONS.			
September/October 1950	Variation from previous Wednesday.	Wednesday,	Thursday,	Friday,	Saturday,	Monday,	Tuesday,	Saptem	ber Joctober 1950 {	Thursday,	Friday,	Saturday,	Monday,	Tuesday,	Wednesday,	WEER'S TOTAL.
Issue Department. Gold Bullion s. d. "Coin .		151	151	151	151	151	151 20b		SSUE Department. Bought { Bullion Light Coin LIGHT COIN sent to Mint							Bars Bars
BULLION TOTAL NOTES TOTAL Viz.—with Public	_ 2.845	357 1350 357 1283 254	1283 693	1281 019	357 1350 357 1281 422	1282 920	1350 357	= Gold	SOLD COINED COIN (+ or -) TOTAL BULLION	_	_	=	=	=	=	IMPORTS EXPORTS
Banking Department.	+ 2.845	2046	10 441	2102				- 103	(+ or –) Banking Department.			=	=	=		
Public *	+ 1968	12 772	12 453	11 303	9 743	10 841	10 798	1.974	_ 1883 Discounts On { L C	- 1.130			2.475		1050	4.655
PRIVATE Bankers (Head Office)	+ 4.212	269 613	277 689	268 200	269 117	269311	276 015	+1.095	_1393 OFF (L	1.130 bso	3785	500	1.925		1.050	4 655 6.860
+ 4196 386 069 Other Private Deposits DEPOSITS TOTAL CAPITAL & REST	+ 2.265	832 883	661051	663 233	651 694	652 998	168 bb1 1652 40b	_3.276	Total Discounts	650 + 480	3785	500	1.925	_	+1050	1.860 _ 2205
TOTAL LIABILITIES Government Securities	+ 2286)	6 670 936		Advances							
Ways & Means Advances GOVERNMENT Treasury Bills			230 955		227 695		7 250	110.920	$O_N \left\{ \begin{array}{l} L \\ C \end{array} \right\}$		10					10
— 12.790 SH7.H26 Treasury Notes (Non-Interest B-aring) DISCOUNTS		254 775	254 775	254775	254 775	254 775	5 254 775 559 096	+ 11.670	$O_{FF}igg(egin{array}{c} Ligg(egin{array}{c} egin{array}{c} egin{array$	30		+	lo			wo
+ 1.235 AND ADVANCES Discounts Advances OTHERS (Unproductive Securities)	+ 2.430 - 195 + 10.504	18	48	58	1 -40	1 ,45	, '48	11.129	TOTAL ADVANCES (+ or -)	30	+ 10		10		_	40 30
+ 10.520 35.538 Other Securities Rec. Adcs 15.579 SECURITIES TOTAL	+ 16 - 35 - 1.845		610 143	609 628		. boi 362	60 276	-1.801	Discounts & Advances							2.235
Sandries 1.343 Cash in Coin RESERVE TOTAL	+ 2.321 + 2.321	3 093		2797	2 197	70 166	69 720	- 372		654.014	1.295.641	1.005.872	1.149.383	764.562	884.963 + 482	5.754.966
TOTAL ASSETS Total Bullion	514	3 449	11	3 154	3 154	3 08	3 077	372	Sovereigns—}	71	71	71	71	71	71	
LONDON BANKING COIN—Available FROM MINT PROPORTION Customers' Money employed	- 520 120 + 690	32 956	10.5	2 6 8 3 40 10 8 3 4 5 5 0	11.0	31 b95	10.6	180	CLEARING HOUSE							
Bunkers' Treasury Doposits		505 800	505000	505 000	505000	512000	517 000	412.000								

BANK RATE >%				BA	LANCES.						OPER	RATIONS.			
October 1950	Variation from previous Wednesday.	Wednesday,	Thursday,	Friday,	Saturday,	Monday,	Tuesday,	October 1950 {	Thursday,	Friday,	Saturday,	Monday,	Tuesday,	Wednesday,	WEEK'S TOTAL.
Jesue Department. Gold Bullion s. d. "Coin. BULLION TOTAL. NOTES TOTAL	=	151 20b	151 20b	151 20b	151 20b 357	151 20b	357	GOLD BOUGHT Shillion Light Coin LIGHT COIN sent to Mint							Bars Bars
Viz.—with Public ,, Bank	- 527 + 527		1282049	1280 156	1281115	1350357 1282354 68003	1282 313	Towar Rullion	=	=	=	=	=	= =	IMPORTS EXPORTS
Banking Department. Exchequer & Paymaster Other Public Deposits Public H.M.T. Special Account	- 140 - 1.826 - 1.966	1 90b 10 94b 12 852	10 be4	12 315	10 160	1954. 10446 12400 254795	14 565	_ 516 Discounts	1,650	500	1675	2765	2100	5620	14310
PRIVATE (Banhers (Head Office) 389 523 Other Private Deposits	+ 1.857	276777	288 052 112 093	267 233	267 025 285 815 111 340	267 195 287 854 114 989	280979 277 209 115 217	+ .432 + 2.471) + 2.903 OFF (L C	1.650	Joo	1675	2765 350	2100	5620	4425
Deposits Total Capital & Rest TOTAL LIABILITIES	+ 1.488 + 19 + 1.507	18 549	17 676	17 676	17 676 681 856	687714	17676	+ 16.235 - 873 TOTAL DISCOUNTS (+ or -) - 15.362 Advances	3.255 _1.605	+ 500	+ 1675	350 + 2415	+ 2100.	\$20 + 4800 -	4425
Government Securities Ways & Means Advances Treasury Bills Treasury Notes	+ 18.830	2 500	248 880	1500	2750 243530	63946 10750 240440 315136	240 665	$ \begin{array}{cccccccccccccccccccccccccccccccccccc$							
DISCOUNTS AND ADVANCES Discounts	_ 1.205 _ 30	562 256	572351	566 826	565 001	254775 569911 21735	571011	⊥ 11.1.25 (B							
OTHERS (Unproductive Securities 11.238 24.320 Other Securities Rec. Ades 4885	_ 10.923 _ 315 + 1.357	720b	17370 bi4 193	7 722 17 183 609 424		17 007	8 288 17 168 620 350	TOTAL ADVANCES (+ or -) = 5 4 Discounts & Advances + 14.976		+ 500	= = + 1675_	= = + ² 415 +	2100	= = + 4800 +	9.885
Int. Antd 1.233 Sundries 1.112 Cash in Coin RESERVE TOTAL TOTAL ASSETS	+ 327 + 377 + 150 + 1507	1 5 3 6 3 6 5 7 6 3 4 5 6 7 5 7 1 9	68 364 2 724 71 032 685 225	1	2 739	68003 2633 70636 687714	2687	+ 386 Payments	128.581	781. bout	505791	1.181339	869703	790184	5.058.943 5.057.202
Total Bullion TO MINT LONDON BANKING COIN—Available FROM MINT	- 377 240 - 382 200	3 072	3 081 2 603 40	3 096 2620 40	3 09 6 2 6 19	2 990 80 2 514 40	3 044 2 5 6 8 40	Sovereigns—} LONDON 23 160 CLEARING HOUSE	71	71	יך	71	7.1	71=	
PROPORTION Customers' Money employed Bankers' Treasury Deposits	+ 345 + 16.000	33 295	35 450 528 000	37 725 530 000	44 800 530 000	38 7 9 0 5 4 5 5 0 0	33 465 546 000	+ 170 + 25.000							

BANK RATE 2%				BAI	LANCES.				481		OPE	RATIONS			
October1950	Variation from previous Wednesday.	Wednesday,	Thursday,	Friday,	Saturday,	Monday,	Tuésday,	October 1950	Thursday,	Friday,	Saturday,	Monday,	Tuesday,	Wednesday,	WEEK'S TOTAL.
Issue Department. Gold Bullion	-	151	151	151	151	151	151	Jesue Department.					1		Bars
s. d. "Coin. 248/ - Bullion Total.		20b	20b 357	357	357	357	357	GOLD BOUGHT & Bullion Light Coin LIGHT COIN sent to Mint SOLD							Bars
NOTES TOTAL		1350357	1350 357	1350 357	1350357	1350 35	1350 35-	Coined Coin (+ or -)		_	=	=	_	=	DARS -
Viz.—with Public ,, Bank	- 1750 + 1750	1280977		, ,	31	1281314 69043	1 1	TOTAL BULLION		_		=	=	_	IMPORTS EXPORTS
Banking Department.				1	1 1			+ 196 (+ or -) + 3.605 Banking Department.							
Exchequer & Paymaster Other Public Deposits		2800					15 737	1 2 2 2			7				
Public	+ 3.617	16 469	23 996	16935	18 041	17706	22 142	+5.673 + 5.673 ON L		3625		5.695	6.020	14.310	33.245
_ 15 236 282 883 H.M.T. Special Account	+ 11.619	266 414	290410	266 did	284455	284120	288 856		3.595	3625		5.695	6.020	14.310	33.245
PRIVATE Bankers (Head Office)	+ 5.374	282151	275 428	290428	287367	291257	283392	+1.241 -3.913 OFF (L	1.380			1. 615	6.115	1.070	10.680
+ 3 303 392 826 Other Private Deposits DEPOSITS TOTAL	+ 18 539	675 709							1.380	500		1.615	6.115	1.070	10.680
CAPITAL & REST	838	17711	17711	17711	17711	17711	17711	Tomas Diagoniums	+ 2.215		=	+ 4.080			+ 22.565
TOTAL LIABILITIES	+ 17701				1 3 1	1 1]	+ 1.760 Advances							
Government Securities Ways & Means Advances	2500	63 946		2500	7	4250	63.946	$L \begin{cases} B \\ S \end{cases}$	1						1
GOVERNMENT Treasury Bills	_ 3710	237 325	232605	235 865	135 685	234 100	128 250	9 075							
+ 5 415 567 671 Treasury Notes (Non-Interest Braring)	- 6210 + 11.625	266 400	296551	302311 266 400	266 400	266 400	206 400	- 9.075°	1						
Discounts	,	567 671	562 951	568711	566 631	568 bab	558 596	- 9.075 OFF	7						1.
+ 9885 28.683 Advances	+ 4.000	48	30 850	33975	33 913	42	3 1 9 80 42	TOTAL ADVANCES	7						1
OTHERS Unproductive Securities 24986 Other Securities	+ 454	7660	7 339	7 543	7 752			+ 755 (+or-)	_ 6	=	_	= "-0"	= 0.6	=	_ 6
SECURITIES TOTAL	+ 15.966	621340			624810		622 516	Discounts & Advances	+ 2.209	+ 5125		+ 4.080	_ 95	+ 13.240	+ 11.519.
Int. Antd 1 2 33 Sundries 1 1 3 8 Notes Coin	+ 1.750	69 380	1		71 527 2 733	4 . 4	69 976	+ 596 - 12 Janpan Receipts	642 001	833 405	449212	1254.029	704415	1408 393	5.291.464
Sundries 1 138 Coin 7660 RESERVE TOTAL	+ 1.735			74595			72664	LONDON Payments			1				5.189.094
TOTAL ASSETS	+ 17.701	693420	691483	702296	699070	703 914	695 180	+1.760	+ 958	+ 1.148	+ 34	_ 1.373	182	+ 2.285	+ 2.370
Total Bullion	15	3057	3 0 3 9	3 094	3 090	3 043	3 045	Sovereigns—) LONDON	71	71.	71	71	71	7,	
LONDON BANKING COIN—Available FROM MINT	- 9	2582	2 566	2 628	2 623	2577	2579	- 3 CLEARING HOUSE	1		1	1		1	
PROPORTION Customers' Money employed	0.1	36 805	36375	33 115	33 265	30 835	31 820	4.985		-					
Bankers' Treasury Deposits	+ 25.000	546 000	549500	555 000	555 000	568 500	568 000	+22,000		- 1					
			William .			-					-				

BANK RATE 2%				BA	LANCES.				14)		OPE	RATIONS.			
October1950	Variation from previous Wednesday.	Wednesday,	Thursday,	Friday,	Saturday,	Monday,	Tuesday,	October 1950	Thursday,	Friday,	Saturday,	Monday,	Tuesday,	Wednesday.	WEEK'S TOTAL.
Issue Department. Gold Bullion	=	151 20b	151	151	151	151 20b	151 20b	Bought Bullion Light Coin	1						Bars
S. d. BULLION TOTAL. NOTES TOTAL	= {	357	357	357	357	357	357	GOLD COINED				_		_	Bars
Viz.—with Public ,, — Bank	_ 2.384 + 2.384	1278 593	1277 715	1273 728	1273 783	1273940		Coin (+ or -) - 4 423 Total Bullion (+ or -)		=	=	=	=	=	IMPORTS EXPORTS
Banking Department. (Exchequer & Paymaster	_ &94	1 90b		6 574		4 773	2142	+ 23 & Banking Department.	,						
Public Deposits Public Viscon Grant Control of the Public Deposits	3.359	13 110	19 476	17 617	10 999	15 642		$ \begin{array}{c c} -387 \\ -151 \end{array} $ - 151 Discounts $ \begin{array}{c c} Ox & C \end{array} $	1.125		1.675	500	3.690		6.990
-3.359 279.524 H.M.T. Special Account PRIVATE Bankers (Head Office)	+ 8.924	279 524	285 890	284031	185 532	282 056	279 373	6.431 _ 7.252 OFF (L	1.125	1.765	1.675	500	3.690 4.140	2.545	6.990 17.905
+ 5.353 392.179 Other Private Deposits DEPOSITS TOTAL	3.571		107893	108 988	106 944	108 142	106 283	- 1.4°3 " C	2.650	1.765		6.805	4.140	2.545	17.905
CAPITAL & REST TOTAL LIABILITIES	+ 2.019	695 449			689 504				_ 1.525	_1.765	+ 1.675	b.305	450	_2545	_10,915
Government Securities Ways & Means Advances	+ 3.000	3 000			63 946	,	4 500	$= \begin{array}{cccccccccccccccccccccccccccccccccccc$							
GOVERNMENT Treasury Bills 13.470 SHH. 201 Treasury Notes (Non-Interest Bearing)	23.470	277801	270 571	271996		270711	273 551	4.250							
Discounts AND ADVANCES Discounts	+ 12.565	544 201	536 971	538 396	535 396	537 111	539 951	$ \begin{array}{c} = \\ -4.250 \\ -6.370 \end{array} $ OFF $\left\{ L \left\{ \begin{array}{c} B \\ s \end{array} \right\} \right\}$							
+2259 51242 Advances OTHERS Unproductive Securities	+ 508	8 168	8 177	8 057	42 8 333	8 752	9 13 9	TOTAL ADVANCES (+ or -)	_	= :	=		=	= -	
+ 578 25.554 Other Securities Hee. Ades 5.842 (Notes	+ 333	621 007	17 535			17 060 bob 245	609 240	118 Discounts & Advances -11.767 + 4.423	1.525	_1.765.	+1.575	_ 6.305	_ 450	_ 1.545	10.915
Int. Antd 1.186 Sundries 1.170 Cash in Coin RESERVE TOTAL	+ 2362	2 578	75 304	2 672		2 603	2619	LONDON Receipts	1)				4	1.020.853	6.706.839
TOTAL ASSETS	+ 2.029			bgioub	689 504	685 265	688 046	_ 7.403	+ 1.030	12.948.	+ 197	+ 567	_ 1.227	+ 1763	1 5.878
Total Bullion To MINT LONDON BANKING COIN—Available FROM MINT	- 13 - 13	3 035 40 2 569	46	3 029 40 2 569	The same of	180	40	Sovereigns— LONDON LONDON CLEARING HOUSE	71	71	71	71	71	71	
PROPORTION Customers' Money employed	+ 0.3 + 11.410	10.9 48 215			38 24b 574 000			+ 0.8 OLEARING HOUSE + 12.855							
Bankers' Treasury Deposits	+ 23.300	1 300	13 300	1,000	19	300 300		1 1,000							

BANK RATE 26	BALANCES.	OPERATIONS.
November 1950	Variation from previous Wednesday, Thursday, Friday, Saturday, Monday, Tuesday, Wednesday.	November 1950 Thursday, Friday, Saturday, Monday, Tuesday, Wednesday, Week's
Issue Department. Gold Bullion	= 151 151 151 151 151	Jesue Department.
s. d. "Coin .	= 20b 20b 20b 20b 20b	Bought { Bullion Light Coin
BULLION TOTAL NOTES TOTAL	= 357 357 357 357 357 357 357 1350 357 1500 357 1500 357 1500 357 1500 357 1500 357 1500 357 1500 357 1500 357 1500 357 1500 357 1500 357 1500 357 1500 357 1500 357 1500 357 1500 357 1500 350 1500 357 1500 350 1500 350 1500 350 1500 350 1500 350 1500 350 1500 350	GOLD LIGHT COIN sent to Mint Sold Coined
Viz.—with Public	+ 2851 1275479 1276 567 1275 147 1275 780 1277 757 1278 078	Coin (+ or -) = = = = = = =
" Bank	- 2851 74878 73790 75210 74577 72600 72279	+2.599 Total Bullion Exports -2.599 Total Bullion = = = = = = = = = = = = = = = = = = =
Banking Department.	_ 167 1964 5727 20127 17114 26 bgg 15025	Banking Department.
Exchequer & Paymaster Other Public Deposits	- 167 1964 5727 20127 17114 26 697 15025 - 261 11087 11226 11170 10872 10900 10988	
Ривые	1 94 13 051 16 953 31 297 27 986 37 597 26 013	12.962 +12962 Discounts 6905 600 560 685 11.050
+ 94 279.465 H.M.T. Special Account		CN C
Bankers (Head Office)	- 9.749 287 255 286 642 282 511 278 386 285 396 292 429	2300 6.905 600 560 685 11.050
- 10 161 395 153 Other Private Deposits	412 107 898 107 440 107 022 102 547 102 576 103 071	+5.174 + 353 OFF (L. 3115 400 420 8.165 500 12.600
DEPOSITS TOTAL	- 10067 674 618 677 449 687 244 675 333 691 983 687 933	+13.315 400 420 8.165 500 12.600
CAPITAL & REST	+ 61 17 825 17 825 17 825 17 825 17 825 17 825	Total Discounts (+or-) - 815 + 6505 - 420 + 600 - 7.605 + 185 - 1.550
TOTAL LIABILITIES	- 10 006 692 443 695 274 705 069 693 158 709808 705 758	413 .3 15 Advances
Government Securities Ways & Means Advances	= 63946 63946 63946 63946 63946 63946	B
GOVERNMENT Treasury Bills	+ 2995 221 670 226 460 217 260 204 725 219 925 227 990	$\begin{array}{c c} -3.250 & On \\ 4.320 & C \end{array}$
5 555.266	5 288 866 290 406 281 206 268 671 283 871 291 936	+ 3.070
Treasury Notes (Non-Interest Bearing)	= 266 400 266 400 266 400 266 400 266 400	
DISCOUNTS AND ADVANCES Discounts	- 8.205 32 080 31 265 37 770 37 350 37 950 30 345	+ 3.070 OFF 1 s 97
_ 8.103 32.224 Advances	+ 102 144 47 47 47 47 46 46	- 98 Total Advances 97 1 98
OTHERS (Unproductive Securities 1 21 27 749 (Other Securities		+14.531 $(+or-)$ -97 = -1 = -98
SECURITIES TOTAL	- 284 17223 17490 17324 16948 19143 17332 6897 615239 619128 627472 616195 634870 631 116	1 109 Discounts & Advances - 912 + 6.505 - 420 + 599 - 7.605 + 185 - 1.648
Hec. Ades 8.329	- 2851 74878 73790 75210 74577 72600 72279	±15.877 -2.599
Sundries 1.083 Cash in Coin	<u>_ 158 2326 2356 2387 2386 2336 2385</u>	± 37 LONDON Receipts 1.169.605 1.751.576 443.972 745.089 1.091.238 761.290 5.962.770
10.526 RESERVE TOTAL	- 3.109 77 204 76146 77597 76963 74 938 74 642	2.562 Payments 1.169.716 1.751.282 444.440 Tab.260 1.092.304 761.639 5.965.641
TOTAL ASSETS	- 10.006 692 443 695 274 705069 693 158 709 808 705 758	+13.315 - 111 + 294 468 1.171 - 1.06 349 2.871
Total Bullion	- 258 2683 2713 2744 2743 2695 2720 240 40 40 40 140 140	+ 37 Sovereigns - 1 71 71 71 71 71 71
LONDON BANKING COIN—Available FROM MINT	- 254 2228 2262 2296 2296 2222 2240 80 40 40 40 40	+ 12
PROPORTION	- 0.3 11.4 11.2 11.2 11.3 10.8 10.6 5.335 31 455 26 665 26 865 29 940 24 140 26 675	- 0.5 CLEARING HOUSE
Customers' Money employed Bunkers' Treasury Deposits	5.335 31 455 26 665 26 865 29 940 24 740 26 675 + 4.000 585 500 585 500 573 000 573 000 553 500	-4.780 -30.000

BANK RATE 2%				BA	LANCES.		1			21		OPEI	RATIONS.			
November 1950	Variation from previous Wednesday.	Wednesday,	Thursday,	Friday,	Saturday,	Monday,	Tuesday,		November 1950	Thursday,	Friday,	Saturday,	Monday,	Tuesday,	Wednesday,	WEEK'S TOTAL.
Issue Department. Gold Bullion	=	151	151	151	151	151	151		Issue Department.							
s. , d. ,, Coin .	=	200	206	206		206	206		BOUGHT Bullion Light Coin							Bans
Bullion Total.	=	357	357	357	357	357	357	Goi	LIGHT COIN sent to Mint							Bars
NOTES TOTAL Viz.—with Public	1 2.871	1278 350	10.00 miles		1350 357				Coined Coin (+or-)	=	_	=	=	=	=	
"Bank	1 2.8			1276 907	1 1 1	1280 385		+1.679	TOTAL BULLION							IMPORTS EXPORTS
	- 2.0	72 007	2 500	73 450	71 642	69 972	70 328	-1679	(+ or -)		=	=	=	=	=	
Banking Department.	1 2.735	4 699	2 013	2 198	1941	7 941	13 367	0110	Banking Department.							
Exchequer & Paymaster Other Public Deposits	T 508	10 579	- 1	1	1	10 33	10 263	+8.168								
Ривые	+ 2.227	15 278	12 173						Discounts (L		1100		4.735			5.835
+ 2.227 281. 692 H.M.T. Special Account	=	266 414			266 414				On C				1			
	2			, ,	278 629				-		1.100		4.735			5.835
PRIVATE Bankers (Head Office)	+ 3.707	290 962	1 1 1	1 1 1	293 568			-1747	- 670 OFF (L	1.800		200	450			2.450
- 76 395.015 Other Private Deposits	1) 149	-	680271		678 450			+1.077	(C	1.0						
DEPOSITS TOTAL CAPITAL & REST	1 36	17861	17 861		17861			+7.667	TOTAL DISCOUNTS	1.800	. 1100	100	450			2.450
TOTAL LIABILITIES	1 2.185	694 628	,)		696 311					1.000	+ 1.100	200	+ 4.285	=		+ 3.385
TOTAL MADINITIES	T	1	1		,	1	1	+7682	Advances							
Government Securities	3.250	63 946	1500	63 946	63 946	63 946	63 940	=	$L \begin{cases} B \\ C \end{cases}$							
Ways & Means Advances GOVERNMENT Treasury Bills	L 6.125	227 795	333 790	52.1 170	233 555	233 1100	325 6/6	=	On (L)s						9	9
+ 2875 SSE.141 Treasury Notes	1 2.875				298 001			+7770	C						9	0
Treasury Notes (Non-Interest Bearing)	=				266 400			+1770	В							
		1538 141	504 636	564 516	564 401	Jh2 83h	565 911	17.770	O (L)							
DISCOUNTS AND ADVANCES Discounts	_ 1.550	30 530	28 730	29 830	29 630	33 915	33 915	+3385	$\setminus c$							
_1.648 30.576 Advances	- 98	12 000	46	ith	46	48	46	=	TOTAL ADVANCES							
OTHERS Unproductive Securities Other Securities	+ 3.463	13 404	12 22 1	12 458	11 336		12 342	-1.647	(+ or -)		_	= =	=	=	+ 9 +	9
+ 3.807 31.58 Other Securities SECURITIES TOTAL	+ 5.034	620 373	17 543	17327	612 288	17211	1 1	_ 108	Discounts & Advances	1.800	+ 1.100	200	+ 4.285	=	+ 9 +	3.394
Rev. Adrs 11.743	+ 2.871	72007	72 600	73 450		69 972	70 328	+9402								-
Int. Antid 1.1914 Cash in Coin	+ 77	2 348	1	2381	2 381	7311	2307	- 41	LONDON Receipts	1.036.122	680.792	689.115	2.214.059	691.044	861767	6.173.299
13.989 RESERVE TOTAL	2.849	74 355	74 956	75 831	74 023.	72 183	72 635	-1.720								6.175.007
TOTAL ASSETS	+ 2.185	694 628	698132	700008	b96 311	698 294	702310	+7.682		+ 1.107				1.400		1.706
Total Bullion	. 11	1 701	5 412	5030	3 420	2 110	114									
To MINT	+ 222	40	140	2738	2 738	2 668	2 664	- 200	Sovereigns—} LONDON	71	- 71	71	71	71	71	
LONDON BANKING COIN—Available FROM MINT	- 200	\$ 226 40	2 240 Ho	2 266	2 266	2 198	2192	120			1					
PROPORTION	- 0.5	10.9	110	11-1	10.9	10.6	10.6	- 0.3	CLEARING HOUSE							
Customers' Money employed Bankers' Treasury Deposits	4.585		26 875		25 910	29 770	547 500	+1.825								4
Bankers Treasury Deposits				0000		4.10.000	1	-1.000					-			
			1000	-	The same of the sa		ALCO PLANT	No. of Contract of								

BANK RATE >%				BA	LANCES.						OPEI	RATIONS.			alexander of
November December 1950	Variation from previous Wednesday.	Wednesday,	Thursday,	Friday,	Saturday,	Monday,	Tuesday,	November December 1950	Thursday,	Friday,	Saturday,	Monday,	Tuesday,	Wednesday,	WEEK'S TOTAL.
Issue Department. Gold Bullion	=	151	151	151	151	151	151	_ Issue Department.							Bars
s. d. "Coin . BULLION TOTAL	-	206	206	206	206	206		BOUGHT { Bullion Light Coin LIGHT COIN sent to Mint							
Bullion Total. Notes Total	=	1350 357	1380 387 1380 387	357	357	357	357	GOLD SOLD COINED							Bars
Viz,—with Public	+ 6.472		1288 425					Coin (+ or -)	_	_	=	=	=	=	IMPORTS EXPORTS
" Bank	- 6.412	64 330			59 479			17.781 TOTAL BULLION (+ or -)	=	=	=	=	=	=	- DAFORTS
Banking Department.	lian	- 1 a						Banking Department.							
Exchequer & Paymaster Other Public Deposits	+ 474	7 373	10 318	2077	4560	7 407		- 5.244	*						
Public Public	351	18 360	12 464	12872	14 769	17 672	12 323	1 - 193 Discounts L ON L	3.120			2.200			8.320
- 351 284.774 H.M.T. Special Account	= .	266 414	266 414	266 414	266 414	266 414	266 414	(ON { C							
	_ 2.106	264774	278 878	279 286	281 183	284 08b	278737	(1)	3.120	15		2.200		CON	8.320
PRIVATE Bankers (Head Office) 387.125 Other Private Deposits	1.064	100 386	292 910	101341	99 809	103 002	100 933	+ 124b) + 1793 OFF (C	1.500	1500	1305	paa	1.400	838	7.195
Deposits Total	3 521		674095					4244	1.800	1500	1305	bss	1.400	835	7.198
Capital & Rest	+ 36	17 974	17974	17974	17974	17974	17 974	TOTAL DISCOUNTS (+ or -)	+ 1.620	1500	_ 1.305	+ 1.545	_ 1.400	838	1.878
TOTAL LIABILITIES	_ 3.485	689 873	692069	693 596	690231	689 034	p82 p7d	Advances							
Government Securities	=	63 946			63 946	b3 94b	1	B							
GOVERNMENT Treasury Bills	_ 6.435	120 100	11 000		027.022	> >	2 280	+ 1.150 On \(\begin{array}{c} L \\ c \\ \end{array}\)				1			
6.435 550.54b	6.435	184 146	287 646	294 056	301876	305 29b	308 471	+ 22.075				1			1
Treasury Notes (Non-Interest Bearing)	=	266 400	266 400	266 400	266 400	266 400°	26b 400	(r) B							
DISCOUNTS	1 20	370 546	36 360	5 bo 45 b	568 276	571 696	574871	+ 24.328 OFF (S							
AND ADVANCES Discounts Advances	+ 20	3/ 180	39 380 sb	56	365 (5	38 120	36720	1.040	,						
OTHERS (Unproductive Securities	+ 9.607	17 721	17 084	15 593	6 938	8 081	8 404	TOTAL ADVANCES (+ or -)		>	_	+ 1=	=	=	- 1
+9.605 35.362 Other Securities	- 2	17 841	17812	17 579	17171	17 331	17 448	1q3Discounts & Advances	+ 1.620-	1500	1.305	+ 1.546	_ 1.400	_ 835 _	1.874
Her. Ades IS 461 (Notes	+ 3.190	623 724	61932	631 5b4	629016	52 167	46 548	+ 13.776							
Int. Antd 1.107 Sundries 1.153 Cash in Coin	203	1819	1749	1736	1736	1882	1581		1.016.251	988508	1.489.127	1.133.718	713.945	665.379	b.00b.928
17.721 RESERVE TOTAL	- 6.675	66 149		62032	61215	53 749	48129	- 18.020 Payments	1.017.327	991.314	1.490.203	1.138.988	721.163	670.185	6.029.180
TOTAL ASSETS	_ 3.485	689873	b92 obg	b9359b	690231	689 034	b85 b29	_ H. 24H	_ 1.076_	2.806	1.076	5.240	- 7.218	_ 4.80b	22.222
Total Bullion	203	2176	2 (ob	2093	2093	1939	1 938	Sovereigns—	71			4.			
LONDON BANKING COIN—Available	_ 186	1718	1 650	1 639	1642	1 439	1 475	LONDON)	71	71	71	Tr	71	11 =	
PROPORTION FROM MINT	_ 0.9	9.8	9.4	9.1	9.1	40 8.0	1.2	CLEARING HOUSE							
Customers' Money employed	- 190	24 970	36 470	33 060		26 420		+ 1.525							
Bankers' Treasury Deposits	11.000	270 000	838 800	28 500	515 000	\$ 314 000	541 500	- 8.500							
				-											

BANK RATE 2%	BALANCES.	OPERATIONS.
December 1950	Variation from previous Wednesday, Thursday, Friday, Saturday, Monday, Tuesday, Wednesday.	December 1950 Thursday, Friday, Saturday, Monday, Tuesday, Wednesday, Week's TOTAL.
Jasue Department. Gold Bullion s. d. "Coin . Bullion Total. Notes Total	$ \begin{array}{cccccccccccccccccccccccccccccccccccc$	GOLD Sold Coine Bars Bought { Bullion Light Coin Light Coin Sold Coined}
Viz.—with Public ,, Banh	1380387 1380387 1350357 1378387 1378387 1375357 + 21.968 1307992 1312 034 1313 419 1318 922 1324 987 1333 282 - 21.968 42368 38323 36938 89 438 80370 42075	Coin (+ or -) + 25,290 Total Bullion
Banking Department. Exchequer & Paymaster Other Public Deposits PUBLIC HMT Special Account	- 3.55b 3817 2037 4660 4835 2125 2055 594 10393 10850 10678 10813 10473 10600 4.150 14210 12887 15338 15 648 12598 12655 266 414 266 414 266 414 266 414	Banking Department. - 1.762 + 207 Discounts - 1.555 - 1.555 ON L 1.235 1410 b30 3.115 2855 525 9.245
PRIVATE Bankers (Head Office)	280 624 279 301 281 752 282 062 279 012 279 069 823 285 916 288 082 287 878 288 382 293 994 292 089	$\begin{array}{c ccccccccccccccccccccccccccccccccccc$
+ 1.063 388.188 Other Private Deposits DEPOSITS TOTAL CAPITAL & REST	+ 1.886 102 272 101 073 105 565 104 630 107 480 103 189 - 3.087 668 812 668 426 675 195 675 074 680 486 674 347 + 12 17986 17986 17986 17986 17986 17986	2300 1.770 250 2780 7.625 TOTAL DISCOUNTS (+or-) + 1.235 890 1.140 + 2.865 + 75 525 + 1.620
TOTAL LIABILITIES Government Securities Ways & Means Advances	= 3.078 b8b 798 b8b 412 693 181 b93 0b0 b98 472 692 333 = b3 94b b3 94b b3 94b b3 94b b3 94b = 2250 = 5250 4250	Advances
GOVERNMENT Treasury Bills + 31 335 S81 881 Treasury Notes (Non-Interest B-aring)	+ 31 335 281 835 281 670 263 860 242 830 248 435 250 175 + 31.335 315 481 317 866 327 806 306 476 317 631 318 371 = 266 400 266 400 266 400 266 400 266 400	- 1.360 + 1.890 = (1.360
DISCOUNTS AND ADVANCES Discounts - 1.874 35.942 Advances	- 1.875 35 885 37 120 36230 35090 37955 38 030 + 1 57 57 55 55 55 55	+ 1.890 OFF L s 2 2 2 2 2 2 2 2 2
OTHERS Unproductive Securities Other Securities SECURITIES TOTAL	- 10.31b 7405 734b 6770 6988 7421 8571 - 5 17636 17 158 17 463 17 127 17 241 17 483 + 19.140 642 864 646 547 654724 632 136 646 703 648 910	+ 1.166 (+or-) = -2 = + 40 + 88
Itee. Advs S. 017 Int. Antd 1.070 Sundries 1.318 THOS RESERVE TOTAL TOTAL ASSETS	- 21965 42 365 38 323 36 938 59 435 50 370 42 075 - 250 1569 1542 1519 1489 1399 1348 - 22215 43934 39865 38457 60924 51769 43 423 - 3.075 686 798 686 412 693 181 693 060 698 472 692 333	- 290 - 221 LONDON Receipts b12.384 76748313274981.162.830 628.475 715.220 5.213.890 511 614.942 770.0271.308.187 (.169.040 637.823 723.349 5.220.368 5.535 2.544 22.311 6.210 9.348 8.129 6.478
Total Bullion TO MINT LONDON BANKING COIN—Available FROM MINT PROPORTION Customers' Money employed Bankers' Treasury Deposits	- 250 1926 1899 1876 1846 1756 1705 - 280 - 255 1461 1438 1407 1377 1291 1239 - 3.3 6.5 5.6 9.0 7.6 6.4 + 2.265 27 235 27 100 26410 27 740 27 535 30 795 - 1.000 543 000 544 500 545 500 545 000 537 500 537 000	+ 3.560

BANK RATE Z %		В	ALANCES.			OPERATIONS.	
December 1950	Variation from previous Wednesday,	Thursday, Friday,	Saturday,	Monday, 25	Tuesday,	December 1950 Thursday, Friday, Saturday, Monday, Tuesday, Wednesday, Total.	
Jesue Department. Gold Bullion s. d. ,, Coin . Z48/- BULLION TOTAL	= 181 = 20b = 387	20b 20 387 35	1 387			BOUGHT Light Coin Light Coin	Bars Bars
NOTES TOTAL Viz.—with Public ", Bank	+ 11984 1381 303 + 11984 24084		9 1352 974			Coined Coin (+ or -) = = = - - = = Imports Exports = = - - = = = = = =	
Banking Department. Exchequer & Paymaster Other Public Deposits	_ 1.68H 13 bqc	1 12 041 12 28	1 12 242			Banking Department. + 171 + 518 + b92 + b92 On { L 90	.880
PRIVATE Bankers (Head Office) Other Private Deposits	+ 7 462 290785	14572 1479	1 14 796	70		90 590 900 1.	.880
DEPOSITS TOTAL CAPITAL & REST TOTAL LIABILITIES	1 18 083 1 41 18 083 1 263.118 426 838	18 083 18 08	8 398 309 3 18 083	9	30 D	10.14b 428 530 4.770 2.790 8	432
Government Securities Ways & Means Advances Government Treasury Bills		0 9 150 400	+6 63 qub	hist	Boxing	$ \begin{array}{cccccccccccccccccccccccccccccccccccc$	
DISCOUNTS AND ADVANCES Discounts	+ 1b. bbo 339711 _ 2bb.000 400 340 111 _ 1410 36 038		340 941			$ \begin{array}{cccccccccccccccccccccccccccccccccccc$	
- 1.888 3b.092 Advances OTHERS Unproductive Securities - 207 24.90b Other Securities	- 88 5 + 248 7 671 - 455 17 236	57 5 5 6489 520 5 17 488 17 20	57 5 3870 16 700			Total Advances 3.80b (+0r-) = = = - = = = = = = = = = = = = = = =	938
SECURITIES TOTAL Rev. Ades S.278 Int. Antd 1.038 Sundries 1.363 7.676 RESERVE TOTAL	_ 12.013 25 420	1 23 177 23 21 6 1404 145 7 24 881 24 79	8 12 383 0 1 481 .8 13 834			- 8.551 - 1.671 + 76 LONDON Receipts 892.006 804.163 826.073 - 1.898 Payments 891.296 805.131 827.422 1.428.077 3.948.2	926
TOTAL ASSETS Total Bullion TO MINT LONDON BANKING COIN—Available	_ 263, 118 42 b 538 _ 29 1 732 _ 25 1 273	17b1 180 3 130b 135	1 1 808			+ 7b Sovereigns— + 81	181
PROPORTION Customers' Money employed Bankers' Treasury Deposits	+ 0.7 b.2 + 0.7 b.2 1.880 30 018 - 9.800 828 800		0 35 830			80 CLEARING HOUSE - 0.3 + 5.6(\$ - \$00	

BANK RATE 2 %	male and		BA	LANCES.	-			. **			OPE	RATIONS.			
	Variation Wednesda	, Thursday,	Friday,	Saturday,	Monday,	Tuesday,	+		Thursday,	Friday,	Saturday,	Monday,	Tuesday,	Wednesday,	Week's
December/January 1950/1	from previous Wednesday. 27	28	29	30	1	2	Decen	ber January 1950/	28	29	30	1	2	3	TOTAL.
Issue Department. Gold Bullion		1 151	151	151			-	Issue Department.		,					
s., d. , Coin .							1-	BOUGHT & Bullion LIGHT COIN sent to Mint SOLD CONNED							Bars
Zu8/- Bullion Total.	38		357					LIGHT COIN sent to Mint							Bars
NOTES TOTAL		1 1375 387					- 40	COINED							
Viz.—with Public	+ 6.376 1387 67						1-	COIN (+ or -)	=	=	=	_	_	_	IMPORTS
" Banh	_ b.376 17 b7	8 21 173	31 235	36 405			1-	TOTAL BULLION (+ or -)	=	=	=	_	econs.	_	EXPORTS
Bunking Department.				7			-								
Exchequer & Paymaster	+ 13 203	b 12011	5354	5 301)	Banking Department.							
Other Public Deposits	+ 1.biz 13 33	9 13 565		12 853				Discounts	,						
Public	+ 1.685 1537						_	$-$ On $\begin{pmatrix} L \\ C \end{pmatrix}$	1.020	2750	300				
+ 1.685 18.789 H.M.T. Special Account		4 414					_	C		1					
		9 25 990							1.020	2750	300				
PRIVATE Bankers (Head Office)	+ 7.897 298 68	1 293 030	323 737	337 722			1-	OFF (L	7.715	820					
+ 4.091 398.448 Other Private Deposits	_ 3.800 9971	06 104 883	106 235	108 814			1-	(C							
	+ 5.782 414 23						-	TOTAL DISCOUNTS	7.718	820					
Capital & Rest	+ 40 18 12						1-	(+ or -)	_ b.bqs.	+ 1930	+ 300	_			-
TOTAL LIABILITIÉS	+ 5.812 432 31	OHUI bab	466 891	480 227			1-								
Government Securities	= b3 qu	b 63946	63946	b3 94b			1_	Advances							
Ways & Means Advances	+ 250 475							$O_N \left\langle \begin{array}{c} L \\ s \end{array} \right\rangle$							
GOVERNMENT Treasury Bills	+ 23.780 29500							C							
+ 24.030 364.141 Treasury Notes	+ 24.030 36376			388 416											
Treasury Notes (Non-Interest Braring)	= 46						1-	$L \begin{pmatrix} B \end{pmatrix}$							
DISCOUNTS	364 14	1372 891	378 851	388 816			-	OFF							
AND ADVANCES Discounts	- b.938 2910						1-	(C							
_ b.938 _ 29.181 Advances	= "						1-	TOTAL ADVANCES							
OTHERS Unproductive Securities Other Securities	_ 4.800 28° _ 213 1701	7 17 199		11 778			-	(+or-)		.00					
	+ 12.082 413 10						-	Discounts & Advances	- 6.695	+ 1930	+ 300				
Hev. Adrs 491	+ b.376 17 b						-								
Int. Antil 1.038 Cash in Coin		1 1 537						LONDON Receipts	842.231	1385757	1.324.668				*
2.81 RESERVE TOTAL	1 b.260 1916							Payments	840.281	1376234	1.318.077				
TOTAL ASSETS	1 8.822 432 31		THE RESERVE OF THE PERSON NAMED IN	PERSONAL PROPERTY IN					+ 1.944						
		1					1		1	1	1				
Total Bullion	+ 11b 18L	8 1894	1859	1860			_	Sovereigns— LONDON	71	71	71				
LONDON BANKING COIN—Available	+ 124 130	7 1445	1 414	1414			1-	LONDON	1'	- 11	1,				
FROM MINT	_ 1.6 4.	40	40					CLEARING HOUSE							
PROPORTION Customers' Money employed	+ 3.125 33 14						1								
Bankers' Treasury Deposits	500 525 00	0 525000	525000	525 000					,						
		A DESCRIPTION OF THE PERSON OF	The second second	-											

