Let's get ready to repo! by Victoria Saporta

Given at Association for Financial Markets in Europe (AFME), London

22 July 2024

Speech

Introduction

It's a pleasure to be here today, particularly as this is my first speech as the Executive Director for Markets at the Bank. You may have heard of the American boxing announcer Michael Buffer and his trademark catchphrase: "let's get ready to rumble!"¹. Well, today my message is "let's get ready to repo!" While I'm not averse to whipping a crowd into a frenzy, the key difference I should be clear about is that I don't expect this to mark the start of any pugilism. Much the opposite, it's a call for us to work together to prepare for the normalisation of the Bank of England's balance sheet, in a world where the Bank is no longer taking extraordinary monetary policy actions and we supply most of our reserves by lending against collateral.

The question of what our balance sheet might look like after the process of unwinding our extraordinary monetary policy operations is over (in so-called "steady state") and the journey to it (the "transition" to that steady state) sits right at the heart of central banking. A few weeks ago, in his LSE lecture, Governor Andrew Bailey set out² the critical role that central bank reserves play in the financial system and how that relates to our core objectives of implementing monetary policy and contributing to financial stability.

As Andrew has shown, the size of the Bank's balance sheet is largely determined by the size of reserves we supply. This gives rise to the question of what is the best operational framework for supplying these reserves and what is the optimal quantum of them in steady state. Andrew and my predecessor Andrew Hauser have set out why we judge that monetary policy implementation and financial stability objectives are best delivered by a framework where we meet the system's demand for reserves and no more.³

As I will argue in the main body of the speech, implementing such a demand-driven system implies the need for regular and flexible lending operations which can respond effectively to fluctuations in the demand for liquidity. We launched the Short-Term Repo facility (STR) in 2022 as one critical component of such a framework. Its aim was to ensure interest rate control at the point the Monetary Policy Committee (MPC) started the process of unwinding its asset purchases, and it's encouraging to see it being used, as we intended it to be. But the STR is just one part of our operating framework. We need to have other operations ready to fulfil our

¹ I would like to thank Rhys Phillips for the analogy.

² The importance of central bank reserves by Andrew Bailey | Bank of England

³ 'Less is more' or 'Less is a bore'? Re-calibrating the role of central bank reserves - speech by Andrew Hauser | Bank of England. In this speech, Andrew makes the valid point that the system's demand for reserves (what he calls macroprudential needs) is not the same as the sum of the demand for reserves of individual banks (what he calls microprudential needs).

steady state vision and our Sterling Monetary Framework (SMF) counterparties need to be ready to use them. This is the subject of my speech today.

To give you the three key takeaways and the single punchline upfront:

First, we welcome the increased use of the STR as a key mechanism in ensuring interest rate control as we normalise our balance sheet. To generate the reserves that will deliver on our vision of a demand-driven operating framework in steady state, we need to use other operations to complement the STR.

Second, out of the two most obvious ways of doing so, asset purchases and lending (e.g., through longer-term repo facilities), we think there is a good case to do so through repo. The Bank already has a facility in place that can play this role alongside the STR - our Indexed Long-Term Repo facility (ILTR), which supplies reserves in market-wide auctions for a 6-month period against a broad range of collateral. We are in the process of reviewing the calibration of the ILTR to ensure that it is effective and attractive enough to support potentially large provision of reserves. We will be engaging further with the market later in the year, including through a discussion paper.

Third, the transition from where we are now - with surplus reserves - to a demanddriven framework, is well underway. While we are still well above estimates of where the preferred minimum range for reserves demand may be, there is uncertainty about the accuracy of these estimates. It's important therefore that our facilities are robust to this uncertainty, and that firms step up their preparations to ensure they are ready to use them sooner rather than later: the point at which banks will be required to borrow reserves to satisfy their payments and precautionary demand is firmly in sight. As part of this, the recent increase in the usage of STR demonstrates welcome willingness and operational readiness to use our facilities. Indeed, for the same reasons, we also expect and would welcome increased usage of the ILTR as we move further into the transition to steady state.

The single punchline is that both we, the Bank, and you, the market, need to prepare ourselves for increased usage of both our short-term and long-term repo operations.

Or in short, let's get ready to repo!

Some basics about operational frameworks

Before we get to the core of the speech, let us recap some basics about operational frameworks.

Implementing the desired monetary policy of policymakers to achieve the inflation target is a core aim of central banks like ours. Contributing to financial stability is the Bank's other core aim.

But what do we precisely mean by a demand-driven system?

Let us first recall the classic motives for reserve demand: (i) transactions (to meet known or predictable outflows); (ii) precautionary (to meet potential outflows in a stress, some of which follows from risk appetite influenced by prudential regulation); and (iii) relative return (return on reserves relative to other liquid assets).

In so-called "supply-driven" operating frameworks, the supply of reserves by the central bank exceeds the minimum level of aggregate demand of market participants at the prevailing policy rate. These frameworks are also referred to as conditions of abundant reserves⁴ and are illustrated in the right-hand side of Figure 1. The Bank has been operating with abundant reserves since Quantitative Easing (QE) programmes and lending schemes expanded reserve supply above aggregate demand. Under such a framework, banks' payments and precautionary demand is satiated and marginal changes in demand are determined by the relative return motive. In that situation, if reserves had a relatively lower rate of return than other assets, banks would individually try to economise on their reserves balances, by lending them out to those more willing to hold them, or investing in other liquid assets, and that would drive short-term interest rates downwards. To avoid that, central banks operating such supply-driven frameworks maintain interest rate control by remunerating deposits at the policy rate. In this way, no bank has an economic incentive to lend out their reserves at a rate lower than the policy rate, as they can borrow reserves in the market and earn the policy rate by depositing them at the central bank, thereby ensuring interest rate control.

⁴ Previous speeches by Lorie K. Logan have explained this terminology in some depth - for example "Ample reserves and the Friedman rule" - Dallasfed.org and "A Return to Operating with Abundant Reserves" (newyorkfed.org).

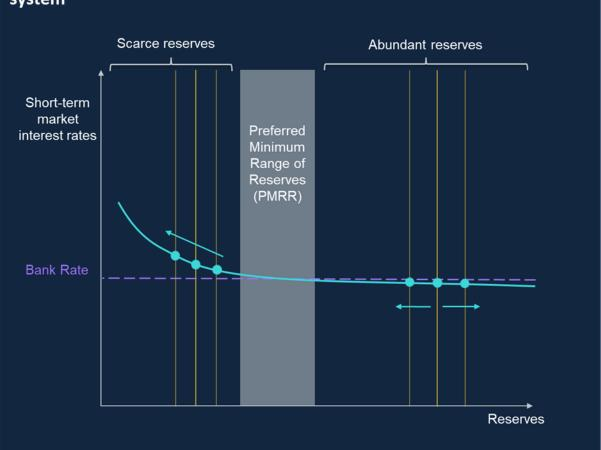


Figure 1: Monetary control under an ample supply and demand-driven system

As our balance sheet normalises and we shift from the right-hand side of the figure to the left, there will come a point where supply reduces to the level consistent with the aggregate demand for transactional and precautionary balances. We do not know where this point is, but for planning purposes, we have a range of estimates of where it may lie which we call the Preferred Minimum Reserve Range (PMRR). This is depicted by the shaded grey area.

Were we to move further to the left of the PMRR, we would be in conditions of 'reserves scarcity'. Under such conditions, banks would try to borrow reserves in the market, driving short term market rates upwards, and we would not maintain interest rate control, all else equal. This is the reason the Bank introduced the STR at the point that the MPC started unwinding its asset purchases.⁵

In a demand-driven framework, we aim to ensure banks can obtain enough reserves at or just above the point of incipient reserves scarcity. We expect market interest rates to be relatively stable around Bank Rate in this region achieving interest rate control - a key and common objective of central bank operating frameworks. The net terms of our lending facilities will also influence the quantity demanded and will impact on the degree of volatility around Bank Rate. Put differently, quantity demanded is endogenous to the terms of supply.

We also expect a demand-driven framework to deliver financial stability benefits largely because it is designed to supply the reserves that banks demand for payments and precautionary purposes. Precautionary demand is in turn influenced by regulatory liquidity requirements on high quality liquid assets (HQLA) that depend on the size and flightiness of banks' liabilities.

By comparison to the demand-driven system I have described, a scarce reserves framework would encourage banks to rely more on non-reserves HQLA to meet banks' liquidity needs. Such assets are highly-liquid as the definition implies but in order to be used to meet cash outflows, would still need to be converted into reserves⁶. As a result, such a framework would place greater reliance on the ability to immediately and smoothly convert non-reserves HQLA into reserves in a stress. At the same time, such frameworks may promote more private money market activity and liquidity recycling, potentially supporting the depth of repo markets and the ability of banks to convert non-reserves HQLA into cash. By the same token, the footprint of the central bank tends to be lower with associated reputational, financial and political economy benefits.⁷ On the other hand, if markets are not used to banks accessing lending facilities in normal times, central bank operations may get stigmatised during market stress.

As a second reference point, abundant reserves frameworks could encourage firms to rely too much on reserves to meet their HQLA needs and hold only limited amounts of other HQLA. If in addition these reserves were provided through lending operations encumbering assets that could otherwise be used to raise liquidity in a

⁵ See <u>Explanatory Note: Managing the operational implications of APF unwind for asset sales,</u> <u>control of short-term market interest rates and balance sheet | Bank of England</u>

⁶ A point also made by Andrew Hauser in his speech referenced earlier.

⁷ An argument made by Claudio Borio in <u>Getting up from the floor | BIS.</u>

stress (reducing so called "dry powder"), this could reduce the overall liquidity resilience of the banking sector.

Given the trade-off involved between the financial stability costs of potentially stigmatised facilities associated with scarce reserves systems and the potential financial stability costs of less dry powder that could be associated with abundant reserve systems, a demand-driven system seems to strike the right financial stability balance⁸.

Having argued that a demand-driven framework achieves interest-rate control and best aids financial stability, the next question is how to assess the demand for reserves. In practice, we regularly survey banks on their preferred minimum level of reserves holdings and the factors that drive the PMRR. We cross-check this with estimates of the level of the PMRR derived from models⁹ and by using information from banks' prudential liquidity returns. Critically, any estimate is uncertain and will change over time. For example, if the world became structurally a riskier place, we would expect precautionary demand for reserves to go up. That is why our framework is explicitly designed to be robust to that uncertainty – to stand ready to provide reserves whether the true revealed demand turns out to be higher or lower than our estimates.

That implies we must have a set of flexible and useable facilities to meet reserves demand as it arises. Given that on all our measures we expect a higher level of reserves demand through repo than prior to the Global Financial Crisis, those flexible supply arrangements must be able to do two things:

- 1) Supply a potentially large <u>stock</u> of reserves in the event that the revealed demand for reserves turns out to be large;
- 2) Be responsive to higher frequency <u>changes</u> in the demand for reserves, both to maintain interest rate control as conditions evolve but also responding to meet demand in stress.

The latter implies the need to supply at least some reserves elastically via repo so that changes in demand are broadly matched by changes in supply, rather than by causing fluctuations in market interest rates. This is the primary purpose of the STR, in that once a week, the supply of reserves is perfectly elastic. Banks can get as many reserves as they want for a short tenor of one week, against high quality (level A, e.g. gilt) collateral at Bank Rate. Banks retain incentives to manage their liquidity over short horizons, as they can borrow reserves each day through private markets and they can also make use of our Operational Standing Facilities and the discount

⁸ As explained by Andrew Bailey in his LSE speech our view of a demand-driven framework with neither ample reserves nor scarcity is the emerging view across a number of other central banks, including the Bank of Canada (<u>Going back to normal | Bank of Canada</u>), the Reserve Bank of Australia (<u>The Future System for Monetary Policy Implementation | RBA</u>), and the European Central Bank (<u>The Eurosystem's operational framework | ECB</u>).

⁹ What do we know about the demand for Bank of England reserves? | Bank of England

window, which are there to be used, albeit those are priced at a spread to Bank Rate.

But how to best deliver the former requirement for our supply arrangements is more of an open question - so now let me explore that in more detail focussing on the steady state balance sheet. I will come to the transitional issues later in the speech.

We need a way of supplying a stock of reserves

At the simplest level, there are two choices for the Bank in deciding how to supply the stock of reserves: we could supply a large portion of reserves by purchasing assets directly – which forcibly injects a fixed quantity of reserves into the system (until those purchases are unwound). In our case the most natural asset to purchase would be UK government bonds, i.e., gilts. Alternatively, we could supply a large proportion of reserves by offering lending facilities (i.e., repo). As I have explained, the demand-driven nature of the operating framework we want to implement already certainly implies some role for short-term lending operations to supply the marginal reserve. But here, the question is how much of the 'stock' of reserves should be supplied by asset purchases versus repo operations.

In his LSE speech, Andrew already gave you the headline, that is, that we think there is a strong case against a set of principles for a majority of reserves to be supplied by our repo operations in future. In coming to that view, we have assessed how a repo-led and a gilt-led framework would perform against a set of principles.

There are several strong reasons to favour a repo-led framework from the perspective of our core policy objectives.

First a repo-led framework will allow the Bank's balance sheet to shrink or grow in response to the changing level of reserve demand in the system, as well as from individual firms. The result is likely to be both a more efficient and responsive balance sheet and a more variable one – in which changes in size from one period to another come to be expected by the market. Moreover, a repo-led framework for reserves supply normalises the use of Bank lending facilities which brings financial stability benefits. Firms are more likely to borrow from the Bank in scale during periods of stress if they already do so in normal market conditions. And by operating one which accepts a broad range of collateral, we ensure the largest possible number of firms can access our facilities¹⁰.

By contrast, supplying the majority of reserves through gilt purchases is likely to reduce the scale and breadth of participation in Bank facilities and risks producing

¹⁰ This reflects a deliberate push on our part to expand Sterling Monetary Framework (SMF) access to smaller banks, CCPs and broker-dealers over the past 20 years.

periods of excess reserves supply, since the central bank needs to decide the size of the portfolio¹¹.

Second, a repo-led portfolio will leave monetary policy makers with more room to manoeuvre. Providing the majority of reserves via repo would preserve the potential headroom for any future QE programmes relative to a gilt portfolio. Reserves supplied via repo can easily be displaced by QE operations, when monetary conditions require such a stimulus¹² whilst keeping the risk of possible market distortions from the central bank purchasing a significant fraction of gilts lower.

Third, a majority gilt approach in normal times would expose the Bank and the public sector at large to greater interest rate risk, whilst not providing greater monetary and financial stability benefits. Andrew's LSE speech covers this area fully, so there is no need for me to elaborate further.

Although we believe the policy case for moving towards a repo-led framework is strong, there are also a number challenges that we, and firms, will need to navigate.

First, by tying up collateral for use in our reserve supply operations, a repo-led framework may result in the banking sector having less dry powder in the form of unencumbered assets to use if a market stress did occur, relative to a gilt-led system.¹³

Our analysis to date suggests that a repo-led framework would only result in a modest rise in overall encumbrance levels although aggregates may conceal pockets of encumbrance within the system. Critically, the UK banking system has a large amount of potentially eligible collateral. By way of illustration, we estimate the potentially eligible universe of sterling loan collateral that exists today is around three times the amount that would be needed to generate estimates of the PMRR.¹⁴ But currently only around a third of that potentially eligible loan collateral is prepositioned with us to use if needed (Chart 1).

That highlights the need for us to collectively work on further pre-positioning. And Chart 1 shows just the sterling denominated loan collateral (a subset of Level C collateral) – we accept a much broader range than that (Levels A, B and C, all in sterling and non-sterling).

¹¹ This in turn could have financial stability costs through the excessive creation of flighty deposits (see Acharya Viral V., Rajan, Raghuram, "<u>Liquidity, liquidity everywhere, not a drop to use - Why</u> <u>flooding banks with central bank reserves may not expand liquidity</u>" Working Paper, NYU, 2022.)

¹² See Box A in <u>Monetary Policy Report - August 2023 | Bank of England and The central bank</u> <u>balance sheet as a policy tool: past, present and future - speech by Andrew Bailey | Bank of</u> <u>England</u>

¹³ Encumbrance could also be a problem if it structurally subordinated some providers of funding, making them more flighty in stress, a consideration also pointed out by Isabel Schnabel in her recent speech: <u>The Eurosystem's operational framework | ECB.</u>

¹⁴ Sterling loan collateral is used by way of illustration but of course the SMF accepts a much broader set of collateral, including collateral in other currencies. See: <u>Eligible collateral | Bank of England</u>

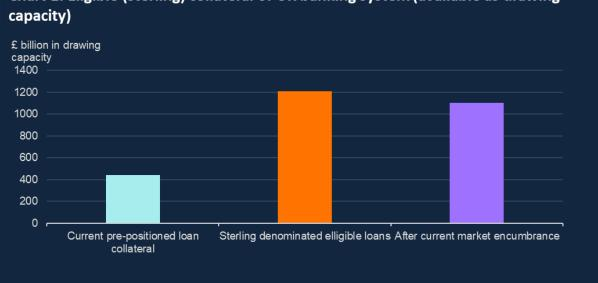


Chart 1: Eligible (sterling) collateral of UK banking system (available as drawing

Source: Bank of England, PRA regulatory returns, Bank calculations.

Sterling-only assets. Shown as drawing capacity, defined as the market value of loans adjusted by conservative haircuts. Potentially eligible loan collateral comprising household mortgage, corporate, and personal lending (excluding overdrafts and credit card lending) by UK firms. Data excludes level C securities collateral not currently pre-positioned. Drawing capacity after market encumbrance is estimated using aggregate an asset encumbrance estimate from regulatory returns.

Second, it will be a major change in operating practice, both for us and firms. The Bank has not supplied a large stock of reserves via a repo portfolio for an extended period of time. That's what I will turn to now.

The Indexed Long-Term Repo (ILTR) facility can play this role

In order to supply the potentially large stock of reserves that the system may demand in steady state - judging from our current survey-based PMRR estimates of £345-490bn - we need to complement the STR facility with a longer-term facility. Even at the bottom end of this range, it would not make operational sense either for us or our counterparties to keep rolling over such large amounts in using solely short-term facilities repeatedly. These longer-term lending facilities also need to be collateralised with a broader range of assets making them usable for the widest range of firm business models admitted into the sterling monetary framework. This will aid the distribution of reserves where they are needed. And by accepting non-HQLA collateral in return for reserves (suitably valued and risk managed), a longer-term facility against broad collateral offers a way for the banking sector to adjust its aggregate holdings of HQLA as it deems necessary - since a liquidity upgrade against non-HQLA adds to the supply of liquid assets in the financial system, which can be beneficial for financial stability.¹⁵

¹⁵ For some recent academic arguments see: Caballero et al (2017): The Safe Assets Shortage Conundrum, Ramaswamy and Turner (2020): Larger Central Bank Balance Sheets: A New

We already have such a facility. The ILTR facility provides liquidity in the form of central bank reserves, for a term of 6 months, against the full range of eligible collateral (from the most liquid levels A – such as gilts or Treasuries, to the least liquid level C – such as loan pools). It is designed to be flexible and responsive to evolving market conditions, by providing more liquidity to the market as demand for liquidity increases.

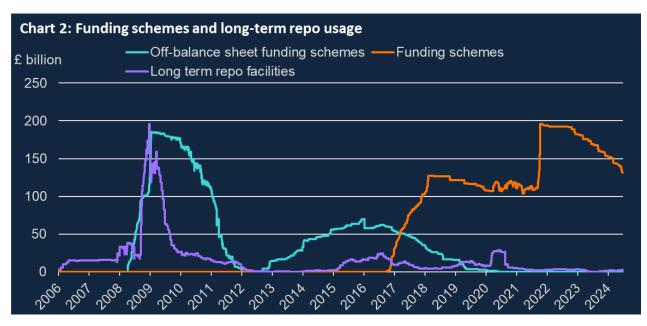
The ILTR has been used by the market in size before but, unsurprisingly, usage has only been moderate in recent years. With ample liquidity in the system, including the presence of cheap term funding in the form of the Covid-era Term Funding Scheme with additional incentives for SMEs (TFSME) more recently, there has been less of a role for the ILTR (Chart 2). That means the ILTR has mainly been associated with providing liquidity insurance which is why most of the use we've seen in the past has been during periods of stress.

As we transition to our repo-led, demand-driven framework, we expect firms to use the ILTR in normal times to source reserves for payments and precautionary reasons. Critically, we do <u>not</u> view it as a facility to be used solely for liquidity insurance purposes. Using a phrase deployed by Mark Carney when he was the Governor of the Bank of England, we are **open for business**¹⁶ and firms should use our repo facilities, both short and long term, to source reserves in the future. And as I have explained, this means that, unlike in a system of supply-driven abundant reserves, moving forward the ILTR plays a greater role in both supplying the reserves necessary for interest rate control, as well as supporting financial stability.

Normal for Monetary Policy?, and Vissing-Jørgensen (2023): <u>Balance sheet policy above the ELB.</u>

¹⁶ <u>The UK at the heart of a renewed globalisation (bankofengland.co.uk)</u>; <u>New Economy, New</u> <u>Finance, New Bank - speech by Mark Carney (bankofengland.co.uk).</u>

To be clear all of our Sterling Monetary Framework (SMF) facilities are 'open for business'. In this speech I am focussing on the STR and ILTR as we expect these facilities to operate as the primary day-to-day facilities for liquidity management and reserves supply. More detail on the range of our facilities can be found here: <u>Bank of England Market Operations Guide | Bank of England.</u>



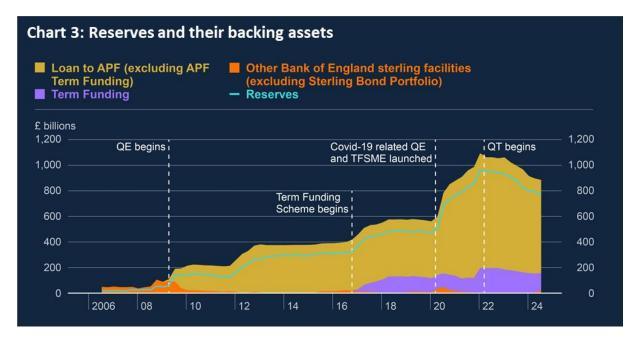
Source: Bank of England. Off-balance sheet funding schemes includes the Special Liquidity Scheme (SLS) and Funding for lending scheme (FLS); funding schemes includes the Term Funding Scheme (TFS) and the Term Funding Scheme with additional incentives for SMEs (TFSME). Long term repo facilities includes the ILTR and former Long Term Repos (LTR).

We are therefore also in the process of reviewing the calibration of the ILTR to ensure it is effective and attractive enough so that it is used in business-as-usual, consistent with our policy objectives.

By the end of 2024, we plan to further step up our dialogue with market participants around how our facilities are calibrated, should evolve over time, and how markets will adapt to a changing liquidity environment, including through publishing a discussion paper, where we will be asking firms' views on calibration amongst other issues. We'll also be doing sessions with firms next year to explain how our facilities work and what firms need to do to be ready to use them.

The transition from supply-led abundant reserves towards the PMRR is underway

As I have already alluded, we're not starting from a blank slate. Our current assets and liabilities reflect multiple crisis-era interventions, and by far the dominant driver of reserves has been unconventional monetary policy. The lion's share of that reflected funding for the MPC's QE programme, via reserves created to finance the Asset Purchase Facility (APF) (Chart 3).

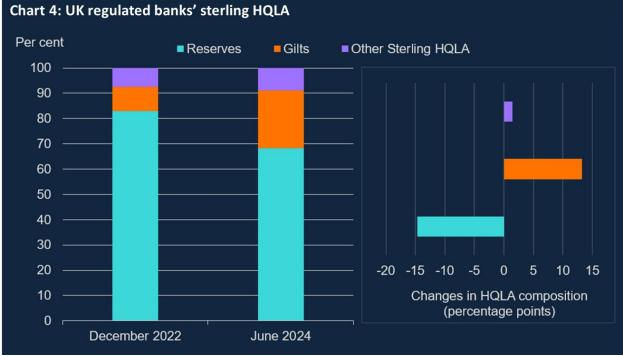


Source: Bank of England. Coloured areas summarise the Bank's main on-balance sheet sterling facilities. The gap between the sum of those facilities and reserves primarily reflects sterling banknotes. 'Term Funding' includes the Term Funding Scheme (TFS) and the Term Funding Scheme with additional incentives for SMEs but excludes the Special Liquidity Scheme and the Funding for Lending Scheme (which were funded off-balance sheet). To avoid double counting, 'loan to APF backing QE' excludes lending backing the TFS while it was in the APF (pre-2019); prior to 2013 Q3, the series shows the quantity of assets financed by the creation of central bank reserves on a settled basis. 'Other sterling facilities' includes Short-Term Open Market Operations, Long-Term Repos, the Contingent Term Repo Facility and the Covid Corporate Financing Facility; it excludes the Sterling Bond Portfolio used to fund the Bank.

In addition, Covid stimulus such as the TFSME added further reserves into the system. TFSME aimed to support the pass-through of low interest rates and support lending to the real economy through covid-related disruption, and its unwind represents a normalisation of the Bank's balance sheet from such crisis-era funding schemes.

As reserves fall as a result of QT and TFSME unwind, money markets are moving from years of plentiful reserves and relative collateral scarcity to the present period of falling, though still ample, reserves supply, and more available collateral (including as government debt issuance continues). We are beginning this transition away from a supply-driven framework towards the demand-driven framework I talked about earlier. We are moving from the right-hand side of Figure 1, towards the PMRR.

As that process continues, banks' preferred holdings of reserves as well as nonreserves HQLA will evolve depending, amongst other things, on asset availability, relative rates of risk and return and regulatory rules as well as perceived ease of monetisation in a stress. We are beginning to see some of the changes in this new liquidity environment already in the behaviour of banks, as they have increased the share of gilts in their HQLA buffers (Chart 4).

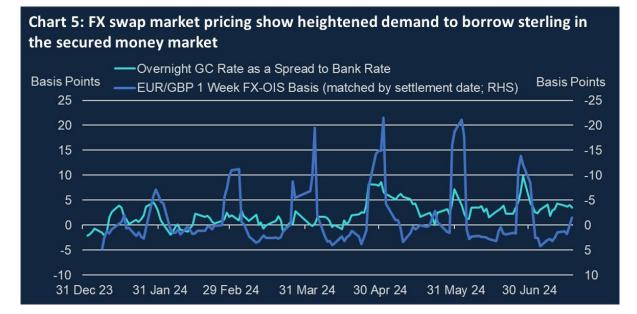


Source: Bank of England. Chart shows only a subset of participants in the sterling monetary framework. Chart shows sterling HQLA holdings for UK regulated banks only and does not include holdings by foreign branches.

As we are moving towards the PMRR and before we reach it, we expect frictions in the distribution of reserves to lead to pockets of reserve demand appearing which could lead to periods of market rates moving upwards. Factors such as the return on reserves relative to other forms of HQLA could push up or down on the demand for sterling reserves (perhaps even above the PMRR) even for extended periods of time, and that may be reflected by usage of our facilities. That makes it possible that reserves could settle for periods above the PMRR, and correspondingly we will expect firms to come to our repo facilities - either the STR or ILTR - to source reserves.

Indeed, we think we have been seeing some of these frictions, albeit in a temporary form, recently. Money market rates have been slightly more likely - than in the recent period of especially abundant reserves and correspondingly stable rates - to move upwards in response to demand for cash, especially around month and quarter ends, when bank balance sheets are most constrained. We had an example of this at end-April when a large gilt maturity (and a related fall in reserves) coincided with global factors increasing the relative demand for sterling through FX swaps. Repo rates rose to around 10bps above Bank Rate (Chart 5), and STR usage increased shortly thereafter, as intended in periods like these¹⁷. We saw a moderation in the level of market interest rates, thereafter, as the temporary factors unwound.

¹⁷ While reserves are still abundant, spikes in repo rates caused by technical factors can be arbitraged away if the STR becomes attractive (taking account of balance sheet and risk management costs).



Source: Bloomberg, Sterling Money Markets Database and Bank calculations. The cross-currency basis reflects the difference in the cost of borrowing a currency via the FX swap market vs. direct funding in the cash market. When this measure is positive it reflects a premium for borrowing GBP against EUR.

Turning to unsecured markets, in recent years, when reserves have been abundant, the overnight unsecured rate (SONIA) has sat beneath Bank Rate. As reserves have been falling, we have seen an increase in SONIA rate and the SONIA to Bank Rate wedge compressing, with the spread compressing by 1 basis point from around 6bps in Q1 2024 to 5bps¹⁸ (Chart 6).

¹⁸ Incidentally, since early May, the SONIA rate has printed at exactly 5.20% - remaining flat for two months counting. SONIA remaining the same isn't necessarily concerning – most importantly, the SONIA methodology continues to operate as designed, and SONIA continues to measure the market.

Basis Points





Source: Sterling Money Markets Database and Bank calculations. 'SONIA' is the Sterling Overnight Index Average, the benchmark risk free rate for sterling markets: SONIA interest rate benchmark Bank of England. GC reportate is the General Collateral (DBV) overnight interest rate on a repo transaction.

Reflecting this change in market dynamics, it is likely that market rates will be a little higher on average relative to Bank Rate than they have been over recent years. As a one-off transition that can be observed in real time asset prices by the MPC, this is unlikely to be of material significance to the setting of monetary policy.

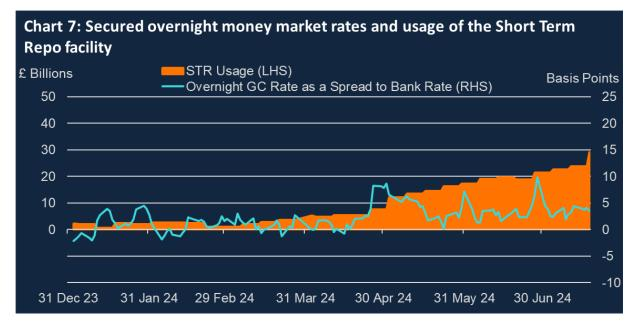
As the market adjusts to a structurally lower level of reserves, reportates will likely become more volatile than we have observed in recent years - we will see them be more sensitive to changes in the balance of demand/supply of cash and collateral¹⁹. As more firms become prepared to use our facilities to generate reserves, this friction should ease. Although there may be some limits to arbitrage from regulatory and accounting rules, we expect that over time, money markets may become more adept at recycling a lower quantity of aggregate reserves as the incentives to engage in such activity increase – which should contain the impact of these transitional bumps.

The STR has continued to be used over the period, with usage increasing in recent operations (Chart 7). One reason is that banks tend to roll their STR drawings. Our market intelligence conversations with market participants are clear that the willingness of banks to do so does not mean that we are at or near the PMRR, but rather that the STR is increasingly viewed as a business-as-usual part of banks'

¹⁹ In recent years reportates have on average been very close to Bank Rate. While we expect some more volatility, we do not by far expect a return to the very high levels of volatility seen prior to the launch of the Bank's review of the SMF in 2004. For a discussion of volatility of short-term money market rates over time and under different operating frameworks see: Monetary policy and volatility in the sterling money market | Bank of England Staff Working Paper No. 588.

liquidity management and funding diversification even in conditions of abundant reserves (see also the minutes of the Money Markets Standing Committee²⁰).

This broadening and normalisation of STR usage across our counterparties²¹ helps smooth the transition to both a more settled level of demand of reserves and toward a repo-led Bank of England asset portfolio, which will also involve increasing usage of the ILTR.



Source: Sterling Money Markets Database and Bank calculations

The point at which the banking system will actively need to obtain reserves, including directly from the Bank's repo operations is now firmly in sight

This all begs the often-asked question, when will we arrive at the PMRR? The takeaway here is that we could in some scenarios be there relatively soon. I should of course remind that we explicitly don't need to rely on being able to estimate it with a degree of precision - this estimate is uncertain and depends on many things, some of which will evolve over time. The repo-led demand-driven nature of the framework is designed to account for that. That said, it is of course relevant for us all collectively as a planning assumption for getting ready to generate the majority reserves through borrowing from the central bank.

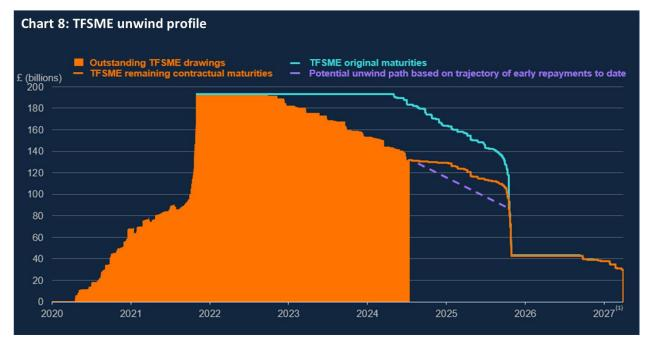
In aggregate, QT and the continued unwind of TFSME will further reduce reserves towards the PMRR. The pace of QT will next be decided by the MPC in its annual QT review in September. With most TFSME drawings set to mature by 2025, we ask that firms continue to actively consider their plans for the repayment of TFSME funding and refinancing using other sources, where necessary²². Indeed, many firms

²⁰ <u>Minutes of Money Market Committee meeting – June 2024 | Bank of England.</u>

²¹ Since introduction of STR, over 60 firms have participated in at least one STR operation.

²² Financial Stability Report - June 2024 | Bank of England

are actively considering their repayment profiles of TFSME and some have already made early repayments ahead of contractual maturities (Chart 8). Some firms have also indicated plans to use the ILTR as they refinance TFSME, which is welcome.



Source: Bank calculations. A small number of previously extended TFSME drawings due to mature in 2026 and 2027 will be eligible for a further 4-year extension.

As TFSME maturities will result in a release of collateral previously encumbered, firms will need to balance any desire to use the collateral released by the repayment of TFSME to raise secured funding in private markets against their preparedness to access Bank facilities, including the ILTR which as mentioned is envisioned to play a substantial role in supplying reserves going forward. Either way, firms should continue maintaining and building an appropriate amount of pre-positioned collateral at the Bank to access all our liquidity facilities as needed both in normal times and in stress²³.

To sum all of these factors up, Chart 9 sets out the path for reserves as well as our survey-based estimate of the demand for reserves taking into account different assumed paths for QE and TFSME unwind. Given our estimates of the PMRR (latest survey: £345-490bn), we do expect reserves to settle to a relatively more stable level over the next few years, and perhaps in 2025.

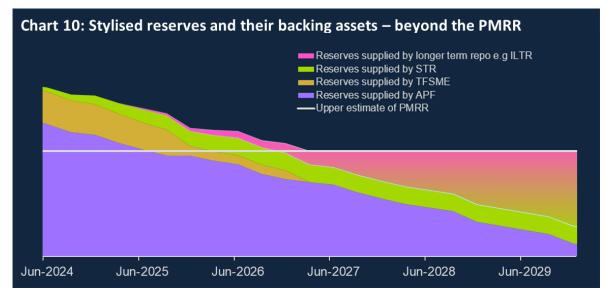
²³ Further detail on the market-wide operations and facilities we use to achieve our monetary policy and financial stability objectives can be viewed <u>here</u>. We offer liquidity insurance options on an 'open for business' basis, to eligible financial firms which meet our prudential requirements



Chart 9: The Preferred minimum range of reserves could be reached in 2025

Source: Bank of England and Bank calculations. Chart shows reserves backed by APF and TFSME drawings, not those created in the Bank's Short Term Repo or Indexed-Long Term Repo facilities. Chart shows illustrative paths for reserves supply under the following assumptions: (a) TFSME follows contractual maturities (with no further early repayments); (b) MPC's QE unwind continues at a pace of either £80bn or £100bn a year – the paces they have so far chosen in the first two years of operation; and (c) there are no other influences on reserves supply, including any operations to meet reserves demand – the core issue of the remainder of the speech. The steps in the lines reflect anticipated gilt redemptions as part of QT.

At that point, we will have entered a second part on the transition toward a majority repo framework – one where the overall level of reserves is more stable, but the composition of assets backing those reserves continues to evolve. What we do need is to ensure the system and participants are ready to generate reserves, to meet the PMRR using both our short-term and long-term repo facilities. Chart 10 illustrates in a stylised form how usage of our facilities **could** evolve as we transition towards a majority repo portfolio.



Source: Bank of England. Charts shows illustrative drawings in our repo facilities as we transition from abundant supply to a repo-led demand driven system. Reserves supplied by long term repo (e.g ILTR) are shown as a gradient given the broad range of collateral we accept. For simplicity assumes a QT pace of 100bn, given the current MPC policy and no further early TFSME repayments. A small number of previously extended TFSME drawings due to mature in 2026 and 2027 will be eligible for a further 4-year extension; this further extension is not reflected in this chart.

You can see from the chart that as well as growing use of the STR, we also expect to see growing use of the ILTR against the broad range of collateral, with usage becoming larger as TFSME gets repaid and QT continues further.

Given the increasing role that the Bank's facilities will play in the transition, banks will need to be operationally ready and have considered their plans for using our facilities as part of their normal liquidity management. If a member of the audience is a Bank counterparty (a SMF participant, in the jargon) without access to the ILTR and STR, then speak to us about getting access. Some firms currently don't have access and should be thinking actively about getting that plumbing sorted. And if your firm does have access to the ILTR and STR, then it will be important to have ensured you have been through the relevant testing and then by using the facilities, considered your collateral pre-positioning, and that you have considered how our facilities can play a key role in your day-to-day liquidity management²⁴.

All in all, we envisage a much bigger role for repo. On our part we will ensure that our operations are ready to provide that stock across the ILTR and STR, and that we engage with you fully. On the part of firms, I ask that you ensure you are signed up, operationally ready, and have positioned sufficient collateral to use in both businessas-usual and in stress.

²⁴ Of course, we have Operational Standing Facilities that are available on request for more ad hoc liquidity needs. We encourage usage of these as well. The Discount Window Facility (DWF) is part of our liquidity insurance framework but should be seen as a normalised facility.

So let's get ready to repo!

Summary

I have already given you my punchline (let's get ready to repo!). To sum up my other points, I have argued that we need complementary operations to the short-term repo facility to reach our steady state vision of a demand-driven framework that supplies enough reserves to meet system-wide demand but no more. I then explained why we think that this should be done through a repo-led portfolio rather than a gilt-led portfolio and that we already have a facility in place to complement STR, the ILTR. We are currently reviewing the calibration of the ILTR to ensure it can play this role effectively. We will be engaging with the market later this year on this. In the meantime, the transition to the steady state is happening, the point we will no longer have excess reserves is in sight and it's important that we and you get ready, including through increasing ILTR usage. We are open for business.

Thank you.

This speech is joint work with Jack Worlidge, although all errors are my responsibility. I would also like to thank Dan Beale, Michelle Kearns, Josh Lillis, Grainne McGread, Finn Meinecke, Amina Sagna, Oscar Pedeira Sanchez for their contributions and suggestions for the charts. Many thanks for helpful comments to: Saba Alam, Andrew Bailey, Dan Beale, Nat Benjamin, Chas Biling, Nick Butt, Sarah Breeden, Antonia Brown, Shiv Chowla, Iain de Weymarn, Rebecca Estrada-Pintel, Phil Evans, Rand Fakhoury, Andrea Graves, Abigail Haddow, Andrew Hewitt, Paul Hawkins, Rafael Kinston, Clare Macallan, Grellan McGrath, Arif Merali, Kirstine McMillan, Joanna McLafferty, Finn Meinecke, Rob Patalano, Rupal Patel, Rhys Phillips, Huw Pill, Will Rawstorne, Francine Robb, Matt Roberts-Sklar, Andrea Rosen, David Rule, Nazneen Sherif, Martin Seneca, George Speight, Tim Taylor, Ada van Wijdk, and Ashley Young.