

Statistical release

Press Office

Threadneedle Street
London EC2R 8AH
T 020 7601 4411
F 020 7601 5460
press@bankofengland.co.uk
www.bankofengland.co.uk

Published on 29 April 2016 at 09.30am

Effective interest rates: March 2016

The effective rate paid on **households**' **outstanding time deposits** decreased by 2bps to 1.42% in March and the rate for **households**' **new time deposits** decreased by 5bps to 1.28%.

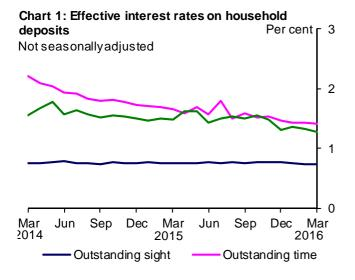
The effective rate on the stock of outstanding secured loans (mortgages) decreased by 1bp to 2.94% in March and the new secured loan rate fell to 2.49%, a decrease of 2bps on the month. The rate on outstanding unsecured personal loans decreased by 3bps to 6.94% in March and the new unsecured personal loan rate decreased by 33bps to 6.65% (see Table A for households' effective rates).

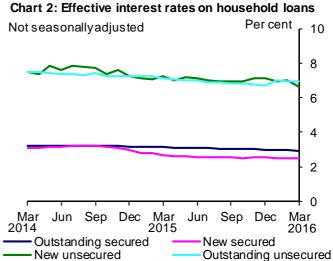
Table A: Effective interest rates paid/received on household balances by UK MFIs (excluding central bank)

Per cent

Not seasonally adjusted

		Out	standing	New business			
	Sight	Time	Unsecured	Secured	Time	Unsecured	Secured
	deposits	deposits	loans	loans	deposits	loans	loans
	HSCV	HSCW	HSDI	HSDE	BJ74	BJ93	BJ95
2015 Dec	0.78	1.46	6.73	2.99	1.32	7.12	2.55
Jan	0.75	1.44	7.01	2.96	1.37	6.93	2.49
2016 Feb	0.74	1.44	6.97	2.95	1.33	6.98	2.51
Mar	0.74	1.42	6.94	2.94	1.28	6.65	2.49





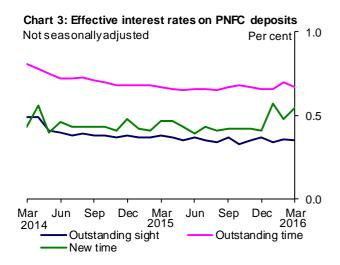
The effective rate paid on private non-financial corporations' (PNFCs) outstanding time deposits decreased by 3bps to 0.67% in March, and the rate on PNFCs' new time deposits increased by 7bps to 0.55%. The rate on PNFCs' outstanding loans decreased by 2bps to 3.13% in March and the rate on new lending increased by 1bp to 2.71% (see Table B for PNFCs' effective rates).

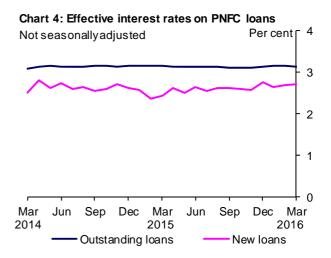
Table B: Effective interest rates paid/received on PNFC balances by UK MFIs (excluding central bank)

Per cent

Not seasonally adjusted

	Outs	tanding	New business		
	Sight	Time		Time	
_	deposits of	deposits	Loans	deposits	Loans
	HSCT	HSCU	HSDC	BJ72	BJ82
2015 Dec	0.37	0.66	3.13	0.41	2.76
Jan	0.34	0.66	3.16	0.57	2.65
2016 Feb	0.36	0.70	3.15	0.48	2.70
Mar	0.35	0.67	3.13	0.55	2.71





Technical notes

- 1 Full data on effective rates are available in Table G1.4 of Bank of England monetary and financial statistics (www.bankofengland.co.uk/statistics/Pages/bankstats/current/default.aspx); these data are sourced from the Bank's effective interest rates return, currently completed by 19 MFIs.
- 2 The statistical interactive database (www.bankofengland.co.uk/boeapps/iadb/newintermed.asp) provides long runs of statistical data with comprehensive search options and the ability to download in a variety of formats. The series codes are listed in the tables in this release.
- 3 For further information on the compilation of the Bank's effective interest rates series please refer to the explanatory notes (www.bankofengland.co.uk/statistics/Pages/iadb/notesiadb/effective_int.aspx)