

Working Paper no. 298

Optimal monetary policy in Markov-switching models with rational expectations agents

Andrew P Blake and Fabrizio Zampolli

June 2006

Bank of England

Optimal monetary policy in Markov-switching models with rational expectations agents

Andrew P Blake* and Fabrizio Zampolli**

Working Paper no. 298

- * Centre for Central Banking Studies, Bank of England. Email: andrew.blake@bankofengland.co.uk
- ** Monetary Assessment and Strategy Division, Bank of England. Email: fabrizio.zampolli@bankofengland.co.uk

The views expressed in this paper are those of the authors, and not necessarily those of the Bank of England. Earlier versions of this paper were presented at the Selected Economists' Workshop, Centre for Central Banking Studies, Bank of England, September 2004, the Society for Computational Economics Conference, Washington, D.C., May 2005, and the Money Macro and Finance Research Group Conference, Rethymno (Crete), September 2005, with the title 'Time-consistent policy in Markov switching model'. The new title better reflects the content of the original version. The authors wish to thank Peter Andrews, Mark Astley, Marco Del Negro, Emilio Fernandez-Corugedo, Richard Harrison, Jarkko Jaaskela, Hashem Pesaran, Simon Price, Tim Taylor, participants at the above-mentioned workshop and conferences, seminar participants at the Bank of England and the Catholic University of Milan (March 2005), and two referees for many useful comments. All errors are our own. This paper was finalised on 8 February 2006.

The Bank of England's working paper series is externally refereed.

Information on the Bank's working paper series can be found at www.bankofengland.co.uk/publications/workingpapers/index.htm.

Publications Group, Bank of England, Threadneedle Street, London, EC2R 8AH; telephone +44 (0)20 7601 4030, fax +44 (0)20 7601 3298, email mapublications@bankofengland.co.uk.

©Bank of England 2006 ISSN 1749-9135 (on-line)

Contents

Abstract			3
Summary			4
1	Introduction		6
2	The solution of a linear rational expectations model with regime shifts		8
	2.1	The method of undetermined coefficients	8
	2.2	Arbitrary rules and commitment	11
3	Optimal control		12
	3.1	The quadratic control problem with regime shifts	14
	3.2	Complete solution	17
4	Application		19
	4.1	A small open-economy model	19
	4.2	Experiments	21
5	Simulating the model under asymmetric beliefs		26
	5.1	A number of cases	26
	5.2	Learning	29
	5.3	Simulation results	29
6	Conc	lusions	33
Appendix A: State-space solutions for the time-consistent policy			34
	A.1	A generalised rational expectations solution	34
	A.2	Control	36
	A.3	Iterative schemes	41
Ap	Appendix B: Commitment		
	B .1	Commitment to an (arbitrary) optimised policy rule	46
	B.2	Optimal policy under commitment	47
Appendix C: Model in semi-structural form			50
	C.1	Loss function	51
References			52

Abstract

In this paper we consider the optimal control problem of models with Markov regime shifts and forward-looking agents. These models are very general and flexible tools for modelling model uncertainty. An algorithm is devised to compute the solution of a linear rational expectations model with random parameters or regime shifts. This algorithm can also be applied in the optimisation of any arbitrary instrument rule. A second algorithm computes the time-consistent policy and the resulting Nash-Stackelberg equilibrium. Similar methods can be easily employed to compute the optimal policy under commitment. Furthermore, the algorithms can also handle the case in which the policymaker and the private sector hold different beliefs. We apply these methods to compute the optimal (non-linear) monetary policy in a small open economy subject to random structural breaks in some of its key parameters.

Key words: Monetary policy, structural breaks, regime switching, rational expectations, heterogeneous beliefs, time consistency, commitment.

JEL classification: C6, E5.

Summary

Uncertainty is one of the major problems faced by policymakers. Economic models are simple representations of how the economy works, and might turn out to be wrong. For example, the way the economy works might change over time in an unanticipated manner which would not be captured by normal economic models. This paper focuses particularly on this type of uncertainty. As interest rates normally affect output and inflation with a lag, rates must therefore be set while bearing in mind how the economy might change by the time that the interest rates exert influence on inflation and aggregate output. Unfortunately, the normal way of modelling the economy is to assume that it does not change over time and that the only uncertainty faced by the policymaker is about the type and duration of the shocks that hit the economy – for example, changes in foreign demand. To put it differently, the normal way of modelling the economy is to assume that the policymaker knows how economic shocks affect inflation and output (ie the transmission mechanism), and also to assume that this mechanism will not change. In this paper, instead, we consider an economy in which the transmission mechanism can change over time in an uncertain manner. For example, aggregate demand may become more sensitive to changes in interest rates, or the degree to which the exchange rate affects consumer prices can become larger. This implies that the shocks hitting the economy might not have always the same impact on the variables targeted by policymakers. By ignoring these potential changes, policymakers might be in danger of missing the inflation target more often than otherwise, or to cause inflation and output to be more volatile than is really necessary.

The main contribution of this paper is to develop simple methods for working out the best interest rate response to shocks in such an evolving economy. More specifically, the economy is modelled as a so-called Markov-switching framework. That is, the economy is assumed to alternate over time between a number of regimes (eg high and low exchange rate pass-through regimes) according to some given probabilities. It is also assumed that in this economy the private sector forms so-called rational expectations. That is, in forming their views about the future they understand what the transmission mechanism is in the different regimes and they also understand how policymakers set the interest rate in response to shocks. The paper also shows how the methods for calculating the best interest response can be applied to the case in which policymakers and the private sector differ in their views as to the probability of the regime change. Another important feature we consider in this paper is the possibility of assuming that uncertainty

4

is asymmetric – that is, a given change is more likely to occur in one direction than in the opposite (eg an increase in the sensitivity of aggregate demand to interest rates is more likely than a fall of the same size).

We apply our procedure to a small open economy model in which some of its key features can suddenly change. In this application we are considering so-called time-consistent policies, ie policies which continue to be the best possible as time passes. With such policies the monetary authority is unable to affect the private sector's expectations. In our results, which should be thought of as first steps, we find that for the most part interest rates are set more cautiously when uncertainty about changes in the economy is symmetric. That is, in response to shocks the interest rate is varied by less than when such uncertainty is absent or ignored. Being less cautious would make the economy more volatile without the benefit of an improved tradeoff between output and inflation, which would result from the ability of policymakers to affect the private sector's expectations. We also find that the optimal policy can be significantly affected by differences between the policymaker and the private sector in their views about the probabilities of parameter changes. When changes in the economy are asymmetric, the findings about the optimal policy response cannot be easily generalised.

1 Introduction

Uncertainty is one of the major problems faced by policymakers. It surrounds observed data, unobserved expectations and potential equilibria as well as both the structure and parameters of the economy. Even if uncertainty is quantifiable, it can have a substantial impact on the formulation of optimal monetary policies. A considerable amount of recent research has therefore been directed at countering these and other sources of uncertainty.⁽¹⁾

In this paper we focus on one such quantifiable risk, in which the economy is subject to regime shifts with the particular regime determined by a Markov process. This set-up can be thought of as encompassing a number of possible representations of the world. It can be viewed as a model with stochastic parameters, or perhaps a model in which agent's learning is characterised as a jump process.⁽²⁾

The economic policy problem is pervasive in such a world. For any model, particularly a stochastic one, we need to decide what form of policy rule we should implement and together with rational, forward-looking agents we need to consider the appropriate treatment of expectations in the optimal policy problem. In this paper we adopt a game-theoretic framework for the design of optimal policy. In particular we seek policies which are both time consistent and subgame perfect, following Fershtman (1989): policies need both to be consistent and to take into account the stochastic nature of the problem. The time-consistency restriction rules out policymakers adopting policies which are *ex ante* likely to become suboptimal simply because time passes, and are therefore unsustainable as a description of credible policy. Both considerations require us to consider solutions derived by dynamic programming rather than Lagrange multipliers: we need a 'rule' for agents' expectations, not a time path for future actions (Başar and Olsder (1999)).

This is particularly appropriate in our case. We adopt a recursive approach to optimal policy formulation with Markov-switching parameters. Such an approach necessarily imposes time consistency via the principle of optimality. If the model itself is subject to change, why should policymakers' actions be immune? We therefore rule out potentially time-inconsistent behaviour through our recursive formulation.

⁽¹⁾ See, in a partial but recent list, Kozicki (2004); Swanson (2004); Planas and Rossi (2004).

⁽²⁾ This latter set-up can be particularly useful for models in which bubble-like behaviour is observed. A collapsed bubble is one where sufficient agents feel it is unsustainable. For an application using standard linear quadratic techniques see eg Batini and Nelson (2000).

To do this we develop algorithms both for the solution of linear rational expectations models with probabalistically driven regime changes and for the optimal time-consistent subgame-perfect control of such models. In the latter case the control solution adopted in Zampolli (2006) is adapted to provide the best policy. In the engineering literature, Aoki (1967) had already studied the control of discrete-time regime-shifting models or models with jumps in parameters, which are currently referred to as Markov Jump Linear System (MJLS).⁽³⁾ We also show how these algorithms can be modified to allow the policymakers and private agents to hold different beliefs over the probability of a regime shift. These methods are then applied to a small open economy model developed by eg Batini and Nelson (2000) and Leitemo and Söderström (2004) to investigate structural changes in agent behaviour. In Appendix A we develop the same methods in a form consistent with Oudiz and Sachs (1985) rather than the semi-structural form used in the main part of the paper (see Dennis and Söderström (2002)).

While our focus is on time consistency, it should be noted that the rational expectations solution we develop could be used for any arbitrary policy rule, such as a Taylor rule, and the optimal time-inconsistent policy could be obtained using very similar methods.⁽⁴⁾ There are difficulties with time-inconsistent policy in this context, however, as any change in policy must be in response only to news about changes in regime rather than potential welfare improvements from reneging. This means that the implications of any inherited part of policy for a new regime could be bad enough that the policymakers would never want to carry them out. We focus on time consistency to remove this possibility.

The paper is organised as follows. Section 2 provides the undetermined coefficient model solution

⁽³⁾ For recent contributions on the control of MJLS in the engineering literature, see Costa, Fragoso and Marques (2005). Applications to macroeconomics of quadratic control of MJLS include Blair and Sworder (1975), do Val and Basar (1999), and more recently, Zampolli (2006) and Rodriguez, Gonzalez-Garcia and Gonzalez (2005). The latter paper, in particular, applies unstructured robust control in a Markov-switching small open economy model. (4) After the earlier versions of this paper were presented in 2004, Svensson and Williams (2005) have produced algorithms for the analysis of monetary policy under commitment and arbitrary rules in Markov-switching models. Here we stress that the first algorithm in the original paper is not limited to time consistency but it is of more general use, as a careful reading reveals. In particular, it can be applied in a straightforward manner to the optimisation of an arbitrary (fixed or time-varying coefficients) policy rule. Solving for an arbitrary rule is indeed an essential building block of the discretionary solution. In addition, the quadratic control problem with regime shifts used for the time-consistent solution can also be employed for finding the optimal policy under commitment. In this latest version we have therefore added an appendix which spells out, first, how the first algorithm in (the original version of) the paper can be applied to the optimisation of an arbitrary instrument rule, and second, shows how the control problem with regime shifts can be applied to the commitment case using existing concepts from the control literature in economics. The solution proposed here (which is an addition to the original version) is different from the solution to the optimal control under commitment proposed by Svensson and Williams (2005) in that it is not based on the recursive saddlepoint method of Marcet and Marimon (1998).

of a rational expectations model with regime shifts or random parameters. This solution forms the basis for solving the optimal control problem which is dealt with in Section 3 (Appendix B shows how dynamic programming can be easily adapted to obtain the commitment solution.) Section 4 describes the small open economy model used in the application and the experiments being carried out. Section 5 describes how to simulate the model both under symmetric and asymmetric beliefs. Section 6 concludes.

2 The solution of a linear rational expectations model with regime shifts

We consider a linear rational expectations model in semi-structural form:

$$x_t = A(s_t)x_{t-1} + B(s_t)E\left[x_{t+1}|I_t\right] + C(s_t)\varepsilon_t$$
(1)

where x is a vector of variables that can depend on lags and leads, $A(s_t)$, $B(s_t)$ and $C(s_t)$ are stochastic matrices which will depend on regime $s_t \in \{1, 2, ...N\}$ and $E\left[\varepsilon_{t+1}|I_t\right] = 0$ is a vector of stochastic shocks with I_t the information set at time t. The shocks are uncorrelated with s_t . The regime s_t , which is observable at t,⁽⁵⁾ is assumed to be a Markov chain with probability transition matrix⁽⁶⁾

$$P = \begin{bmatrix} p_{ij} \end{bmatrix} \qquad i, j = 1, .., N \tag{2}$$

in which $p_{ij} = prob \{s_{t+1} = j | s_t = i\}$ is the probability of moving from state *i* to state *j* at t + 1; and $\sum_{j=1}^{N} p_{ij} = 1, i = 1, ..., N$. These probabilities are assumed to be time-invariant and exogenous. The formulation (**17**) is general enough to capture different types of random changes in the economic system, and therefore different sources of model uncertainty.

This model is described as semi-structural as it distinguishes between leads and lags for each potential equation, although for longer leads and lags the model would need to be augmented. By contrast, the state-space form (Appendix A) requires classification of the variables by type (ie jump or predetermined).

⁽⁵⁾ This means that the uncertainty faced by the policymaker is about where the system will be at t + 1, t + 2, and so forth. Other assumptions about timing could be made, and we discuss them further in Appendix A.

⁽⁶⁾ For an introduction to Markov chain and regime-switching vector autoregressive models see eg Hamilton (1994).

2.1 The method of undetermined coefficients

The model can be solved depending on agents' expectations of future policy regimes. Let the assumed reduced-form law of motion be:

$$x_t = D(s_t)x_{t-1} + F(s_t)\varepsilon_t$$
(3)

where $D(\cdot)$ and $F(\cdot)$ are matrices of undetermined coefficients and we have solved out for expectations. For simplicity we assume that there are only two states. The formulae are easily generalised to the *N*-state case (see Appendix A, for example).

To find the unknown coefficients, first solve for the expectation:

$$E \begin{bmatrix} x_{t+1} | I_t \end{bmatrix} = E \begin{bmatrix} D(s_{t+1})x_t + F(s_{t+1})\varepsilon_{t+1} | I_t \end{bmatrix}$$
$$= E \begin{bmatrix} D(s_{t+1}) | I_t \end{bmatrix} x_t$$
$$= (p_{i1}D_1 + p_{i2}D_2) x_t$$
$$\equiv \bar{D}_i x_t$$
$$= \bar{D}_i (D_i x_{t-1} + F_i \varepsilon_t)$$

where *i* denotes the regime at time *t*, ie $s_t = i$. Now plugging the above expression back into the model gives:

$$x_{t} = A_{i}x_{t-1} + B_{i}\left(\bar{D}_{i}D_{i}x_{t-1} + \bar{D}_{i}F_{i}\varepsilon_{t}\right) + C_{i}\varepsilon_{t}$$

$$= \left(A_{i} + B_{i}\bar{D}_{i}D_{i}\right)x_{t-1} + \left(B_{i}\bar{D}_{i}F_{i} + C_{i}\right)\varepsilon_{t}$$
(4)

Given the assumed law of motion, $x_t = D_i x_{t-1} + F_i \varepsilon_t$, the undetermined coefficients must satisfy the following conditions:

$$D_i = A_i + B_i \bar{D}_i D_i \tag{5}$$

$$F_i = B_i \bar{D}_i F_i + C_i \tag{6}$$

for i = 1, ...N. The first set of equations are to be solved for the feedback part of the solution, D_i :

$$D_i = A_i + B_i D_i D_i$$

= $A_i + B_i (p_{i1}D_1 + p_{i2}D_2) D_i$

So, for i = 1:

$$D_{1} = A_{1} + B_{1} (p_{11}D_{1} + p_{12}D_{2}) D_{1}$$

= $A_{1} + B_{1}p_{11}D_{1}^{2} + B_{1}p_{12}D_{2}D_{1}$
$$0 = B_{1}p_{11}D_{1}^{2} + (B_{1}p_{12}D_{2} - I) D_{1} + A_{1}$$

Likewise for i = 2. This yields a pair of coupled matrix equations that need to be solved simultaneously:

$$0 = B_1 p_{11} D_1^2 + (B_1 p_{12} D_2 - I) D_1 + A_1$$
(7)

$$0 = B_2 p_{22} D_2^2 + (B_2 p_{21} D_1 - I) D_2 + A_2$$
(8)

These equations can be solved iteratively, if a solution exists⁽⁷⁾ using an appropriate solution method. Given a procedure for solving matrix quadratic equations, we can solve the linked equations sequentially. The following is a possible solution algorithm for the two-state case. It generalises easily for the multi-state model.

Algorithm 1 Rational solution with Markov switching (two-state case). For the model (1) assume a solution of the form (3).

1. Select initial values for $D^0 = (D_1^0, D_2^0)$.

⁽⁷⁾ There are few proofs about the existence of solutions to such problems. We consider this to be a useful avenue for future research, as, in our experience, solution methods can fail for interesting and plausible economic models.

$$D_1^{r+1} = g(B_1p_{11}, B_1p_{12}D_2^r - I, A_1)$$

$$D_2^{r+1} = g(B_2p_{22}, B_2p_{21}D_1^r - I, A_2)$$

where $g(\cdot)$ is a quadratic equation solver for (7) and (8). Similarly solve F. 3. Check convergence: if $|D^{r+1}| < \varepsilon$ or too many iterations stop; else repeat 2.

In the standard case the roots of the single quadratic equation can be checked and it can be established if there are determinate, indeterminate or no solutions. In our linked case this is no longer possible. If a solution exists and can be found by this procedure, we can check whether the solution is stable conditional on the other Riccati solution(s). As mentioned above, issues of existence have not been established in this class of models.

2.2 Arbitrary rules and commitment

Algorithm 1 can be used in finding the optimal coefficients of an arbitrary instrument rule (with or without fixed coefficients). The first step is to use Algorithm 1 to find the reduced law of motion corresponding to that rule. The next step is to compute the loss associated with the reduced form by solving a system of interrelated Lyapunov equations, as shown in Zampolli (2006), Section 2.3. Having built a function that maps the coefficients of the assumed policy rule into a loss, we can employ an appropriate numerical optimiser to find the optimal response coefficients. Such a policy would likely vary depending on the initial regime. A min-max approach could yield a rule that was best given any initial regime. Appendix B provides the details. Combined with the Lagrange method, Algorithm 1 (or its state-space version in Appendix A) can also be employed to find the optimal policy under commitment. In this paper we focus more on the time-consistent equilibrium for reasons that we have highlighted in the introduction.

In the next section we turn to the optimal control problem, which relies on the reduced-form solutions obtained here.

11

3 Optimal control

The rational solution algorithm presented above can be used as a basis for solving the optimal control problem with regime shifts and forward-looking expectations. There are different equilibrium concepts one can use to come up with a solution. Here the primary concern is to find a time-consistent solution. We proceed with a closed-loop (feedback) time-consistent approach similar to Oudiz and Sachs (1985). In Appendix A we follow their state-space approach. Here we develop solutions using the so-called semi-structural form, following Dennis (2001).

Write the model (which represents the constraint of the optimal control problem) as:

$$x_t = A(s_t)x_{t-1} + B(s_t)u_{t-1} + D(s_t)E_t [x_{t+1}|s_t] + C(s_t)\varepsilon_t$$
(9)

where $A(s_t)$, $B(s_t)$, $C(s_t)$ and $D(s_t)$ are random matrices depending on the same Markov chain s_t , $E_t [x_{t+1}|s_t]$ is the expectation conditional on the information set available at time *t* which also include s_t . s_t is observable.

It is convenient to begin with the assumption that a control law exists:

$$u_t = -F(s_t)x_t$$

which is conveniently re-formulated as a function of the states and shocks. To make sure the system parameters are always a function of the same regime s_t (rather than, eg, (s_t, s_{t-1})), and to get rid of the control (that is why we are assuming that a control rule exists), it is convenient to use the augmented model:

$$\begin{bmatrix} I & 0 \\ F(s_t) & I \end{bmatrix} \begin{bmatrix} x_t \\ u_t \end{bmatrix} = \begin{bmatrix} A(s_t) & B(s_t) \\ 0 & 0 \end{bmatrix} \begin{bmatrix} x_{t-1} \\ u_{t-1} \end{bmatrix} + \begin{bmatrix} D(s_t) & 0 \\ 0 & 0 \end{bmatrix} E_t \begin{bmatrix} x_{t+1} \\ u_{t+1} \end{bmatrix} |s_t] + \begin{bmatrix} C(s_t) \\ 0 \end{bmatrix} \varepsilon_t$$

or (after pre-multiplying with the inverse of the left-hand matrix):

$$z_{t} = A^{+}(s_{t})z_{t-1} + D^{+}(s_{t})E_{t}\left[z_{t+1}|s_{t}\right] + C^{+}(s_{t})\varepsilon_{t}$$
(10)

where the definitions are obvious. Now that the system is one without control variables (which are incorporated into z), we can then use the solution method developed in the previous section to

solve for the equilibrium law of motion for z, and hence for the expectations. Assume an equilibrium law of motion for z:

$$z_t = G_i z_{t-1} + H_i \varepsilon_t \tag{11}$$

where G_i and H_i are undetermined, and $s_t = i$ in an obvious notation. Following the steps above, one can find G_i and H_i by solving the following systems of inter-twined equations:

$$G_i = A_i^+ + D_i^+ \bar{G}_i G_i \tag{12}$$

$$H_{i} = D_{i}^{+} \bar{G}_{i} H_{i} + C_{i}^{+}$$
(13)

where i = 1, 2, ..., N and $\bar{G}_i = \sum_{j=1}^N p_{ij}G_j = \sum_{j=1}^N p[s_{t+1} = j|s_t = i]G_j$. (12) is a system of N coupled quadratic equations in $G = (G_1, ..., G_N)$. After solving for the feedback part, the feedforward part can be easily solved as: $H_i = (I - D_i^+ \bar{G}_i)^{-1} C_i^+$.

What have we established? Subject to some feedback rule F, we have computed the law of motion of the economy (**11**) which is now a backward-looking regime-switching VAR (where the regime is observable). Recalling the definition of z, we can rewrite the law of motion of the economy in such a way that the control actions are explicit:

$$x_t = G_{xx}(s_t)x_{t-1} + G_{xu}(s_t)u_{t-1} + H_x(s_t)\varepsilon_t$$
(14)

where G_{xx} , G_{xu} and H_x are matrices partitioned conformably. (14) can be used as an input into the optimal control problem with regime shifts, for which we have a solution algorithm. This takes G_{xx} , G_{xu} and the transition probability matrix P as input and returns an updated feedback rule $u_t = -F(s_t)x_t$. This is used to update the matrices A^+ , D^+ and C^+ and start a new iteration of the algorithm.

So far we have characterised but not solved the control problem. This is established in the next subsection, following Zampolli (2006).

3.1 The quadratic control problem with regime shifts

The policymaker's problem is to choose a decision rule for the control u_t to minimise the intertemporal loss function: ⁽⁸⁾

$$\sum_{t=0}^{\infty} \beta^t r(x_t, u_t)$$
(15)

where $\beta \in (0, 1]$ is the discount factor and r is a quadratic form:

$$r(x_t, u_t) = x'_t R x_t + u'_t Q u_t$$
(16)

with *R* a $n \times n$ positive definite matrix, *Q* a $m \times m$ positive semi-definite matrix. The optimisation is subject to x_0 , s_0 and the model of the reduced-form economy:

$$x_{t+1} = A(s_{t+1})x_t + B(s_{t+1})u_t + \varepsilon_{t+1} \qquad t \ge 0$$
(17)

x is the *n*-vector of state variables, *u* is the *m*-vector of control variables and ε is the *n*-vector of mean-zero shocks with variance-covariance matrix Σ_{ε} . The matrices *A* and *B* are stochastic and take on different values depending on the regime or state of the world $s_t \in \{1, ..., N\}$ which is observable at time *t*. s_t is assumed to have the probability transition matrix (2).

3.1.1 Solution

Solving the problem means finding a state-contingent decision rule, ie a rule which tells how to set the control u_t as a function of the current vector of reduced-form state variables, x_t , and the current regime s_t . Associated with each current state of the world is a Bellman equation. Therefore, solving the model requires jointly solving the following set of N inter-twined Bellman equations:

$$v(x_t, i) = \max_{u_t} \left\{ r(x_t, u_t) + \beta \sum_{j=1}^N p_{ij} E_t^{\varepsilon} \left[v(x_{t+1}, j) \right] \right\} \quad i = 1, ..., N$$
(18)

where $v(x_t, i)$ is the continuation value of the optimal dynamic programming problem at t written as a function of the state variables x_t as well as the state of the world at $t, s_t = i, E_t^{\varepsilon}$ is the expectation operator with respect to the martingale ε , conditioned on information available at t, such that $E_t^{\varepsilon} [\varepsilon_{t+1}] = 0$.

The policymaker has to find a sequence $\{u_t\}_{t=0}^{\infty}$ which maximises her current pay-off $r(\cdot)$ as well as the discounted sum of all future pay-offs. The latter is the expected continuation value of the dynamic programming problem and is obtained as the average of all possible continuation values

⁽⁸⁾ A good introduction to dynamic programming and the linear quadratic regulator problem can be found in Ljungqvist and Sargent (2000), Ch. 2-4. Kendrick (2002) provides a more comprehensive and advanced treatment.

at time t + 1 weighted by the transition probabilities (2). Given the infinite horizon of the problem, the continuation values (conditioned on a particular regime) have the same functional forms.

Given the linear-quadratic nature of the problem, let us further assume that:

$$v(x_t, i) = x'_t V_i x_t + d_i \quad i = 1, .., N$$
(19)

where V_i is a $n \times n$ symmetric positive-semidefinite matrix, and d_i is a scalar. Both are undetermined. To find them, we substitute (19) into the Bellman equations (18) (after using (16)) and compute the first-order conditions, which give the following set of decision rules:

$$u(x_t, i) = -F_i x_t \quad i = 1, .., N$$
(20)

where the set of F_i depend on the unknown matrices V_i , i = 1, ..., N. By substituting these decision rules back into the Bellman equations (18), and equating the terms in the quadratic forms, we find a set of interrelated Riccati equations, which can be solved for V_i , i = 1, ..., N by iterating jointly on them, that is:

$$[V_1 \dots V_N] = T ([V_1 \dots V_N])$$
⁽²¹⁾

This set of Riccati equations defines a contraction over V_1, \ldots, V_N , the fixed point of which, $T(\cdot)$, is the solution. After lengthy matrix algebra, the resulting system of Riccati equations can be written in compact form as:

$$V_{i} = R + \beta G \left[A'VA|_{s=i} \right]$$
$$-\beta^{2} G \left[A'VB|_{s=i} \right] \left(Q + \beta G \left[B'VB|_{s=i} \right] \right)^{-1} G \left[B'VA|_{s=i} \right]$$
(22)

where i = 1, ..., N, and $G(\cdot)$ is a conditional operator defined as follows:

$$G\left[X'VY|_{s=i}\right] = \sum_{j=1}^{N} X'_{j}\left(p_{ij}V_{j}\right)Y_{j}$$

where $X \equiv A, B$; $Y \equiv A, B$. Written in this form the Riccati equations contain 'averages' of different 'matrix composites' conditional on a given state *i*.

Having found the set of V_i which solves (22), the matrices F_i in the closed-loop decision rules (20) are given by:

$$F_{i} = (Q + \beta G \left[B'VB|_{s=i} \right])^{-1} \beta G \left[B'VA|_{s=i} \right] \quad i = 1, .., N$$
(23)

Solving for the constant terms in the Bellman equations (18) after substitution of (20) gives $(I_N - \beta P) d = \beta P \Gamma$. The vector of scalars $d = [d]_{i=1,...,N}$ in the value functions (19) is given by:

$$d = (I_N - \beta P)^{-1} \beta P \Gamma$$
(24)

where $\Gamma = [tr (V_i \Sigma_{\varepsilon})]_{i=1,...,N}$.⁽⁹⁾

The decision rules (20) depend on the uncertainty about which state of the world will prevail in the future, as reflected in the transition probabilities (2). Yet, the response coefficients (ie the entries in F_i) do not depend on the variance-covariance matrix Σ_{ε} of the zero-mean shock ε in (17). Thus, with respect to ε , *certainty equivalence* holds (the noise statistics, as is clear from (24), affect the objective function). Clearly, certainty equivalence does not hold with respect to the matrices of stochastic parameters.

It is interesting to note that the above solutions incorporate the standard linear regulator solutions as two special cases. First, by setting the transition matrix $P = I_N$ (ie *N*-dimensional identity matrix), one obtains the solution of *N* separate linear regulator problems, each corresponding to a different regime on the assumption that each regime will last forever (and no switching to other regimes occurs). This case could be useful as a benchmark to see how the uncertainty about moving from one regime to another impacts on the state-contingent rule. In other words, by setting $P = I_N$, we are computing a set of rules which will differ from ones computed with $P \neq I_N$, in that the latter will be affected by the chance of switching to another regime. Second, by choosing identical matrices (ie $A_i = A$, $B_i = B$), the solution obtained is trivially that of a standard linear regulator problem with a time-invariant law of transition.⁽¹⁰⁾

$$x_{t+1} = A(s_{t+1}) x_t + B(s_{t+1}) u_t + C(s_{t+1})\varepsilon_{t+1}$$

Assuming $E^{\varepsilon}(\varepsilon_t \varepsilon'_t) = I$, then the covariance matrix of the white-noise additive shocks would be $\Sigma(s_t) = C(s_t) C(s_t)'$ or, to simplify notation, $\Sigma_i = C_i C'_i$ (i = 1, ..., N). As we note elsewhere, the introduction of a state-contingent variance for the noise process does not affect the decision rules but does affect the value function. (10) In this case (23) reduces to:

$$F = \left(Q + \beta B' V B\right)^{-1} \beta B' V A$$

where V is the solution to the single Riccati equation:

$$V = R + \beta A'VA - \beta^2 A'VB \left(Q + \beta B'VB\right)^{-1} B'VA$$

and (24) is the constant:

$$d = \frac{\beta}{1-\beta} tr\left(V\Sigma_{\varepsilon}\right)$$

See, eg, Ljungqvist and Sargent (2000, pages 56-58).

⁽⁹⁾ The transition law (17) can be generalised to make the variance of the noise statistics vary across states of the world, ie:

3.2 Complete solution

For greater clarity, the algorithm is given in steps below. It consists of two main blocks: one solves the rational expectations model with regime shifts given a feedback rule, thereby putting it into backward-looking form; the other solves the optimal control problem given the backward-looking form. By iterating back and forth on these two distinct blocks the algorithm converges to a solution if one exists, perhaps with the use of some damping. The gist of the algorithm is thus to make expectation formation and optimisation consistent, through repeated iteration. It can be compared with the solutions given in Appendix A.

Algorithm 2 We want to compute the optimal control of the following economy:

$$x_{t} = A(s_{t}) x_{t-1} + B(s_{t}) u_{t-1} + D(s_{t}) E[x_{t+1}|I_{t}] + C(s_{t}) \varepsilon_{t}$$

The algorithm consists of the following steps:

1. Assume an initial control law:

$$u_t = -F\left(s_t\right)x_t$$

2. Form the augmented system (the goal here is to get rid of the control and make sure that the stochastic matrices depend only on s_t , not on (s_t, s_{t-1})):

$$\begin{bmatrix} I_{n_x} & 0_{n_x,n_u} \\ F(s_t) & I_{n_u} \end{bmatrix} \begin{bmatrix} x_t \\ u_t \end{bmatrix} = \begin{bmatrix} A(s_t) & B(s_t) \\ 0 & 0 \end{bmatrix} \begin{bmatrix} x_{t-1} \\ u_{t-1} \end{bmatrix} + \begin{bmatrix} D(s_t) & 0 \\ 0 & 0 \end{bmatrix} E \begin{bmatrix} x_{t+1} \\ u_{t+1} \end{bmatrix} + \begin{bmatrix} C(s_t) \\ 0 \end{bmatrix} \varepsilon_t$$

Pre-multiply by
$$\begin{bmatrix} I_{n_x} & 0_{n_x,n_u} \\ -F(s_t) & I_{n_u} \end{bmatrix}$$
 (the inverse of the left-hand matrix above) to get:
$$z_t = A^+(s_t) z_{t-1} + D^+(s_t) E[z_{t+1}|I_t] + C^+(s_t) \varepsilon_t$$

where $z_t = [x_t \ u_t]'$.

3. The augmented system can be solved by means of Algorithm 1, yielding the equilibrium law of motion:

$$z_t = G(s_t) z_{t-1} + H(s_t) \varepsilon_t$$

or:

$$\begin{bmatrix} x_t \\ u_t \end{bmatrix} = \begin{bmatrix} G_{xx}(s_t) & G_{xu}(s_t) \\ G_{ux}(s_t) & G_{uu}(s_t) \end{bmatrix} \begin{bmatrix} x_{t-1} \\ u_{t-1} \end{bmatrix} + \begin{bmatrix} H_x(s_t) \\ H_u(s_t) \end{bmatrix} \varepsilon_t$$

The bottom part gives the policy rule as a function of the past states and controls.

4. *The upper part is used as an input into the optimal control algorithm:*

$$x_{t} = G_{xx}(s_{t}) x_{t-1} + G_{xu}(s_{t}) u_{t-1} + H_{x}(s_{t}) \varepsilon_{t}$$

5. The mew control law is obtained by solving the optimal control problem:

$$u_t = -F(s_t) x_t$$

6. Having obtained this, the next step is to check for convergence:

$$\left\|F\left(s_{t}\right)-F\left(s_{t}\right)^{\left(0\right)}\right\|<\varepsilon$$

If there is convergence (or too many iterations) terminate, otherwise go to the next step.

7. Select the control law to use in the subsequent iteration:

$$F(s_t)^{(1)} = \gamma F(s_t) + (1 - \gamma) F(s_t)^{(0)}$$

where $\gamma \in (0, 1]$ is appropriately chosen. A combination is necessary to prevent the law of motion from moving too far away from the stable one, which ensures convergence.

We conclude this section with a number of remarks. First, this algorithm has unknown numerical properties, as with the Oudiz and Sachs (1985) method. This is a fixed-point algorithm, modified to allow for a relaxation parameter γ . This substantially improves convergence properties in some cases.

Second, it is possible that the algorithm could be made both faster and more stable by iterating on the first-order conditions rather than solving the optimal control problem as in Oudiz and Sachs (1985). We outline this in Appendix A. Our approach has the considerable expositional advantage that the two 'blocks' of the solution procedure are distinct. We have also found that sufficient damping has so far proved a reliable method for finding the fixed point. Indeed, it is not known if the Oudiz and Sachs (1985) procedure is at all reliable (and it can certainly be very slow) even without the modifications we propose. In practice both methods might be usefully implemented in case one fails.

Third, the algorithm solves for the time-consistent Nash-Stackelberg equilibrium. See Appendix A for a different Nash approach and Dennis (2001) for a similar one. The intrinsic difference is that the algorithm allows the policymaker to take into account the contemporaneous actions of agents in determining the optimal policy. In Appendix A, where we make a distinction between jump and predetermined variables, this can be modelled explicitly as part of the first-order conditions. Here, as all variables are modelled the same, the reactions of agents are treated no differently to any predetermined behaviour.

Fourth, the solution in Section 3.1 can be easily adapted to find the optimal policy under commitment following Backus and Driffill (1986). Appendix B provides the details.

Finally, an interesting extension to the algorithm of Section 1 is to introduce stochastic re-optimisation by the policymaker (as in Roberds (1987)): for example, if one can reformulate the problem in such a way that the Lagrange multiplier is reset to zero stochastically, then one could solve the problem using such algorithm.

4 Application

In our application we look at how optimal policy is affected if the structure of the economy might change in some specific way, and investigate probabilities that key parameters change. We outline our model here, and then the control and simulation experiments later.

4.1 A small open-economy model

We apply the methods discussed above to an open-economy model. Our model embeds those of Batini and Nelson (2000) and Leitemo and Söderström (2004) and enables us to discuss stochastic changes in parameters. The model is in the tradition of New Keynesian policy models. It consists of the following equations:

1. IS curve

The now-standard intertemporal IS curve is used:

$$y_{t} = \phi \left[(1 - \theta) E_{t} y_{t+1} + \theta y_{t-1} \right] - \sigma \left(R_{t} - E_{t} \pi_{t+1} \right) + \delta q_{t-1} + v_{t}$$

2. Phillips curve

A forward-looking Phillips curve with inertia:

$$\pi_t = \alpha \pi_{t-1} + (1-\alpha) E_t \pi_{t+1} + \phi_y y_{t-1} + \phi_q q_{t-1} - \phi_q q_{t-2} + u_t$$

3. Uncovered interest parity

Nominal exchange rate equation:

$$\bar{s}_t = \hat{E}_t s_{t+1} - R_t - k_t - z_t$$

4. Definition of q

Real exchange rate definition:

$$q_t - q_{t-1} = s_t - s_{t-1} - \pi_t$$

5. Expectations of *s*

$$\hat{E}_t \bar{s}_{t+1} = \psi E_t \bar{s}_{t+1} + (1 - \psi) s^a_{t+1,t}$$

where the operator E indicates rational expectations.

6. Adaptive expectations

$$s_{t+1,t}^{a} = \xi s_{t,t-1}^{a} + (1 - \xi) s_{t}$$

7. IS shock

$$v_t = \rho_v v_{t-1} + e_{vt}$$

8. Phillips curve shock

$$u_t = \rho_u u_{t-1} + e_{ut}$$

9. Risk premium/non-UIP factors

$$k_t = \rho_k k_{t-1} + e_{kt}$$

In addition there are a number of definitional equations we need for our model form, which are the definition of \bar{q} as well as q_{t-1} and q_{t-2} . We add two new variables R_{t-1} and R_{t-2} , necessary to add a smoothing target to the cost function, ie $(R_t - R_{t-1})^2$. We give further details in Appendix C.

4.2 Experiments

In this paper we conduct the following experiments. We assume that there is a structural break in some key parameters, eg α . We assume there is some probability *P* of a permanent shift up or down. We then plot selected response coefficients as a function of *P*.

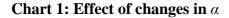
In the graphs we plot a mixture of experiments. First, we assume in a two-state model that there is a probability p that there will be a change in the coefficient, and a probability q that once it has changed regime it will switch back. The Markov matrix is given by:

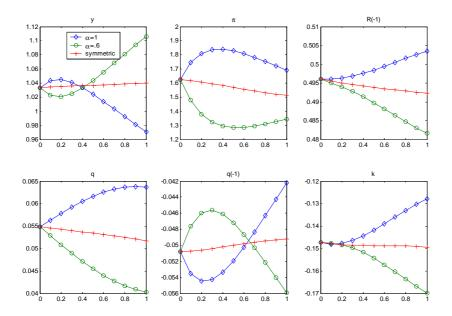
$$P = \begin{bmatrix} 1-p & p \\ q & 1-q \end{bmatrix}$$

In the first set of experiments we assume that q = 0, that is once a switch has occurred there is no switch back. On the same graphs we plot a three-state problem using the Markov matrix:

$$P = \begin{bmatrix} 1 - p & \frac{1}{2}p & \frac{1}{2}p \\ q & 1 - q & 0 \\ q & 0 & 1 - q \end{bmatrix}$$

where there is equal likelihood of two changes—which we choose to be up or down by the same amount—so we can get a handle on the certainty equivalence of the results. This is the red (usually central) line on the graphs.





We begin by assuming that all changes are expected to be permanent (q = 0). In Chart 1 we show the effect of a change in α from the central case of 0.8. An anticipated fall requires a more aggressive response to the output gap for example, but only past some critical point. In Chart 2 we show the same effect on σ . A similar pattern emerges, but with no marked switching effect on the real exchange rate and output coefficients. Chart 3 illustrates an almost perfect certainty equivalence result for changes to the exchange rate pass-through coefficient, as the red line is nearly horizontal.

However, if we consider changes to ϕ_y a different picture emerges (Chart 4). Here complicated trade-offs between coefficients occur. This seems particularly true of the coefficients on the real exchange rate and the inflation rate. In Chart 5 changes to φ have small and predictable effects.

As ϕ_y seems an important parameter we plot this for different assumptions about q. Chart 6 refers to the case q = 0.5, and Chart 7 refers to q = 0.25. The pattern of trade-offs in coefficients seems to be preserved.

Chart 2: Effect of changes in σ

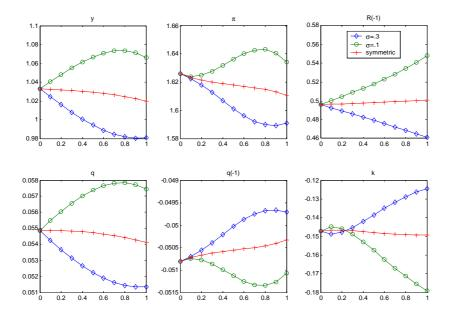


Chart 3: Effect of changes in ϕ_q

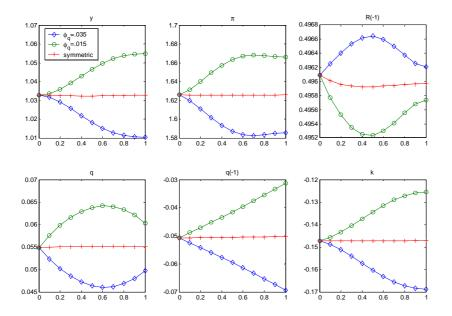


Chart 4: Effect of a change in ϕ_y

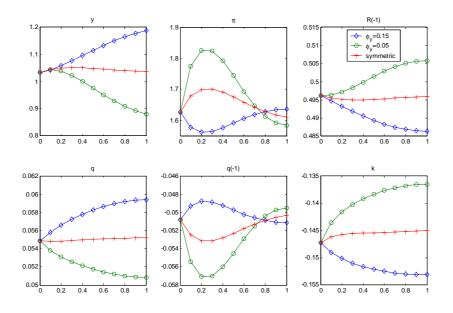
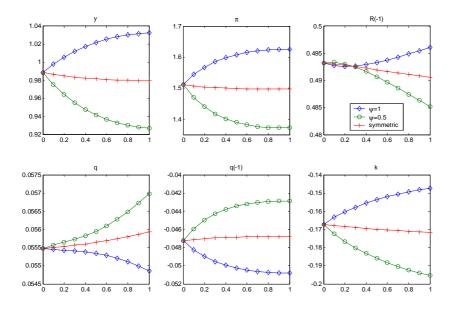


Chart 5: Effect of changes in φ



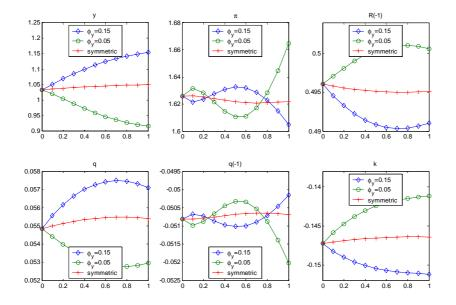
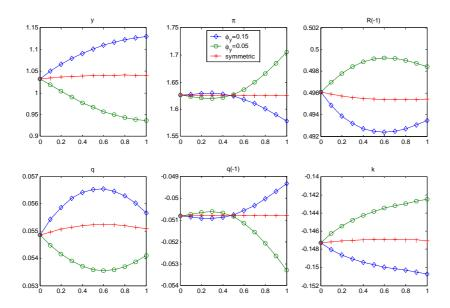


Chart 6: Effect of changes in $\phi_y, q=0.5$

Chart 7: Effect of changes in $\phi_y, q=0.2$



5 Simulating the model under asymmetric beliefs

So far we have developed methods to calculate optimal time-consistent policies where agents and policymakers correctly understand each other's behaviour. Each understands the model used and the probabilities assigned by each other to possible outcomes. If we focus on the probabilities, then our control algorithm can be characterised as solving a fixed-point problem. This can be succinctly described in the following way:

1. The policymaker (*cb*) computes an optimal policy *u* as a function of the probability *P* and the private sector's (*ps*) expectations E_{ps} , that is:

$$u_{cb} = u(P, E_{ps})$$

2. In turn, the private sector forms expectations E_{ps} as a function of the probability P and the optimal policy rule u_{cb} , that is:

$$E_{ps} = E\left(P, u_{cb}\right)$$

3. Hence, $u_{cb} = u(P, E_{ps}) = u(P, E(P, u_{cb}))$. The algorithm solves for the fixed point u_{cb} . It is assumed that *P* is the true probability governing the transition across regimes.

This illustrates rather nicely that the expectations of both sets of agents and the consequent solution to the fixed point are determined by the various agents' perceived values for P. However, all, some, or none of these beliefs may be accurate.

Most obviously, we can make a variety of assumptions about perceived values for P. In this section we explore the consequences of agents' use of different values of P when calculating optimal policies and forming expectations. These assumed values can apply to themselves or to others. There are two consequences of this. First, the optimal policies may need to be calculated differently depending on our assumptions, and second, they need to be simulated differently, where the true value of P determines the evolution of the economy.

5.1 A number of cases

Policy and expectations can be set under different assumptions than above. Assumptions regarding what each agent believes or knows about the world, the transition probabilities and the other

agent's decision problem. There are a number of cases that we consider, which are not exhaustive.

The first case we consider is one in which all agents share the same beliefs about the probability matrix P (as well as everything else) but such beliefs may be wrong. Let us indicate these beliefs with \hat{P} . The problem can now be characterised by the pair of decision rules:

$$u_{cb} = u(\hat{P}, E_{ps})$$
$$E_{ps} = E(\hat{P}, u_{cb})$$

The problem is solved as before with $u_{cb} = u(\hat{P}, E_{ps}) = u(\hat{P}, E(\hat{P}, u_{cb}))$, the difference being the probability matrix \hat{P} . Once u_{cb} and E_{ps} have been found, they can be substituted out from the true model, obtaining a reduced form. This reduced form is the same as obtained under \hat{P} . However, it needs to be simulated under the true (but unknown to agents) value of P. One can compare responses under \hat{P} and P to gauge the possible errors involved in selecting $\hat{P} \neq P$. If Pis genuinely unknown, one can compute the losses corresponding to the probability pairs (\hat{P}, P) , where \hat{P} are the probabilities assumed by agents and P are the true probabilities. The losses can inform the selection of \hat{P} as 'optimal' \hat{P} that minimises risk. For example, it can be selected using a min-max criterion or some other criterion. Operationally this requires that the policymaker is believed by all other agents in their assessment of the probability, so the policymaker seeks to modify expectations to its advantage, that of increased robustness. This can be seen as a way of manipulating agents that is akin to time inconsistency, but in effect as long as beliefs about the true probability never change agents are never fooled and there is no incentive to renege.

The second case is one in which the private sector correctly perceives P and perfectly knows the policy rule adopted by the policymaker. The policymaker, on the other hand, has beliefs \hat{P} , which in general differ from the true P, and also believes that the public shares those beliefs and hence forms expectations according to $E(\hat{P}, u_{cb})$, ie:

$$u_{cb} = u\left(\hat{P}, E\left(\hat{P}, u_{cb}\right)\right)$$

As the public correctly perceives *P* and the beliefs of the policymaker:

$$E_{ps} = E(P, u_{cb}) = E\left(P, u\left(\hat{P}, E\left(\hat{P}, u_{cb}\right)\right)\right)$$

To find the equilibrium solution, one needs to find the fixed point in $u_{cb} = u\left(\hat{P}, E\left(\hat{P}, u_{cb}\right)\right)$, which is done using the standard algorithm. Then u_{cb} is substituted out from the true model. Notice that when we solve the model with regime shifts we need to compute the expectations $E_{ps} = E(P, u_{cb})$ based on the true *P* as well as the policy u_{cb} computed in the previous step to generate the false expectation used by the policymaker.

A third possibility is one in which the policymaker and the private sector do not share the same beliefs but perfectly understand each other's beliefs and decisions. Namely:

$$u_{cb} = u\left(\hat{P}, E\left(\bar{P}, u_{cb}\right)\right)$$
$$E_{ps} = E\left(\bar{P}, u\left(\hat{P}, E_{ps}\right)\right)$$

where in general $\hat{P} \neq \bar{P}$. Both \hat{P} and \bar{P} may also be different from the true P. The standard algorithm is straightforwardly modified to allow computation of this case. If an equilibrium exists, we can designate it the 'known disagreement' equilibrium. A special case of this is a variation of case two illustrated above: the policymaker chooses policy $u_{cb} = u\left(\hat{P}, E_{ps}\right)$ knowing that the public has knowledge of the true probability matrix P, ie $E_{ps} = E(P, u_{cb})$.

A fourth case is one in which a disagreement is unknown to both players:

$$u_{cb} = u\left(\hat{P}, E\left(\hat{P}, u_{cb}\right)\right)$$
$$E_{ps} = E\left(\bar{P}, u\left(\bar{P}, E_{ps}\right)\right)$$

The standard algorithm can be run twice to solve for u_{cb} and for E_{ps} separately. Then, u_{cb} and E_{ps} need to be substituted out from the true model to find the reduced form associated with this case.

There are, of course, many other cases which can be considered. Each agent may form beliefs not only about the true model but also about the other agent's beliefs about the true model, beliefs about his own beliefs, beliefs about his own beliefs over other's beliefs, and so on *ad infinitum*.

This problem of infinite regress is not dealt with here. It is also clear that there could be considerable value to private information, as in Morris and Shin (2002). We do not further consider the strategic advantages that may accrue here.

5.2 Learning

When simulating the model under the previous cases we implicitly assume that agents do not learn through time. This is clearly not realistic but there are two ways of defending the approach. First, the simulations help us inform about the choice of *P*, and therefore we are actually learning from them. Second, we could extend the algorithm to allow for passive learning. In other words, agents update their probabilities using (for example) a Bayesian scheme in every period, but they make decisions assuming that these probabilities will not change in the future. This is in some ways realistic: not all agents are so rational as to anticipate the way they will learn in the future, ie know the law of motion of the probabilities. In this case of passive learning, Bayesian techniques can be used to update the probabilities period by period, and the above algorithm can be used to compute the policymaker's instrument choice as well as the private sector's expectations of future variables. A more sophisticated algorithm may record the evolution of the probabilities and estimate a law of motion for them. Thus the policymaker will need to solve a more sophisticated control problem in which he has to allow for future variation in the probabilities.

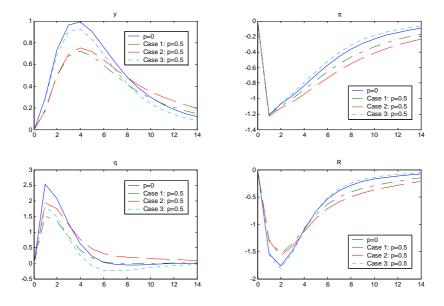
5.3 Simulation results

We plot a variety of responses in the following charts.

- Case 1: both agents incorporate uncertainty as well as each other's reactions.
- Case 2: only the central bank factors in uncertainty while the private sector does not and assumes Regime 1 persists forever.
- Case 3: the central bank has a certainty equivalent rule, which is understood by the public, but the public factors in the probability of a regime shift.

In each of the charts the blue line is the 'certainty equivalent' policy, so that p = 0.

Chart 8: α goes from 0.8 to 0.6 with p = 0.5



We concentrate on a break in α , as before possibly falling from 0.8 to 0.6. In Chart 8 we show a supply shock of unity and the assumption that p = 0.5. Here the responses of the output gap, inflation, the real exchange rate and interest rates are shown for each of the scenarios above. In Chart 9 we show the interest rate responses for this and other shocks. In Chart 10 we repeat the analysis for p = 0.25. It is clear that the perceptions of the various players can matter a great deal.

Now consider Chart 11. This simulation assumes a break in α , jumping down to 0.6 from 0.8. There is an initial negative inflationary shock and then the break in α occurs in period 3 (with probability 50% we would expect the breaks to concentrate mostly in period 2 and 3). You can see that not taking into account uncertainty produces a somewhat 'bumpier' economy. Note that when the break occurs, in all cases the policymaker can observe the break and switches to the same policy rule. However, because the system is at that point in a different state following the different policies, the responses follow different paths from that point onwards, though all converging in the long run towards equilibrium. In Chart 12 we reduce the probability to 0.25. What does this imply? Policy should be loosened less in response to a negative shock but should then return more gradually to neutral stance.

Chart 9: Interest rate responses

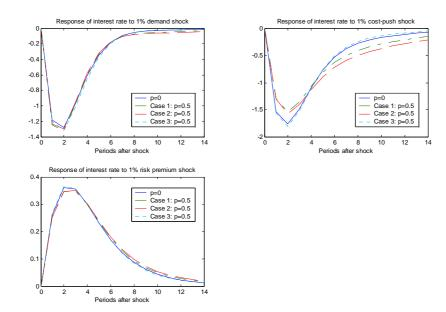


Chart 10: α goes from 0.8 to 0.6 with q = 0.25

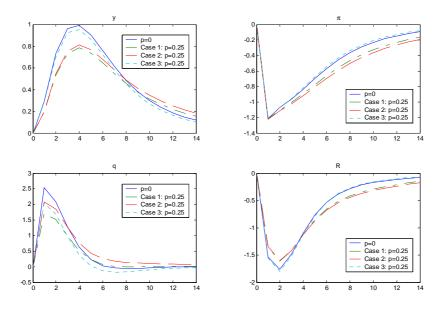


Chart 11: Negative inflation shock, break to α in period 3, p=0.5

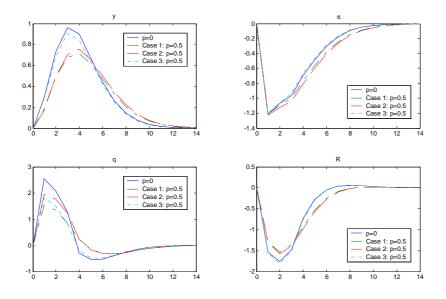
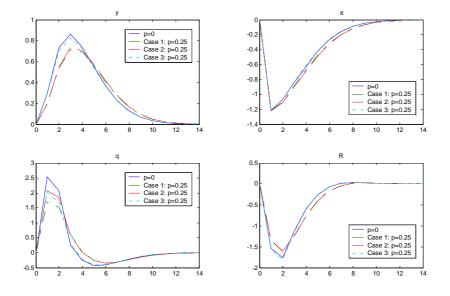


Chart 12: Negative inflation shock, break to α in period 3, p=0.25



6 Conclusions

In this paper we have investigated optimal time-consistent monetary policy when the model is subject to regime shifts driven by Markov processes. We have barely scratched the surface of the control and simulation experiments that can be carried out. In these first steps we find in general that policies are more cautious with this form of uncertainty. Recall that we are considering time-consistent policies. If the monetary authorities are unable to affect expectations at all, it may be that they would do almost nothing.

We have tried out a number of possible simulation scenarios. The sole source of uncertainty here is the Markov process and not the model. Agents know all the alternative models or parameterisations, and how likely they are to switch between them. It would be an interesting problem to extend this model to uncertainty about the Markov process, and to model learning over that, rather than behavioural parameters.

Appendix A: State-space solutions for the time-consistent policy

In this Appendix we detail an alternative method for the calculation of explicitly time consistent policies. In the next section we consider the rational expectations solution, perhaps conditional on a given policy rule. We then consider the dynamic programming solution as a generalisation of the Oudiz and Sachs (1985) procedure. As the problem is certainty equivalent with respect to the additive stochastic disturbances we only discuss the case without such disturbances.

A.1 A generalised rational expectations solution

Define a rational expectations model in state space as:

$$\begin{bmatrix} z_{t+1} \\ E \begin{bmatrix} x_{t+1} | I_t \end{bmatrix} = \begin{bmatrix} A_{11}^i & A_{12}^i \\ A_{21}^i & A_{22}^i \end{bmatrix} \begin{bmatrix} z_t \\ x_t \end{bmatrix}$$
(A-1)

We seek a solution of the form:

$$x_t = -N^i z_t \tag{A-2}$$

where we recognise that there may be a change in regime of some sort. For two possible regimes this means that $E[x_{t+1}|I_t] = -(p_{i1}N^1 + p_{i2}N^2)E[z_{t+1}|I_t]$ for a model in 'state *i*' or, more generally, for *l* possible regimes:

$$E\left[x_{t+1}|I_t\right] = -\left(\sum_{j=1}^l p_{ij}N^j\right)E\left[z_{t+1}|I_t\right]$$
(A-3)

for the i^{th} regime. Using this in the model (A-1) gives:

$$-\left(\sum_{j=1}^{l} p_{ij} N^{j}\right) \left(A_{11}^{i} z_{t} + A_{12}^{i} x_{t}\right) = A_{21}^{i} z_{t} + A_{22}^{i} x_{t}$$
(A-4)

implying:

$$-\left(\left(\sum_{j=1}^{l} p_{ij} N^{j}\right) A_{12}^{i} + A_{22}^{i}\right) x_{t}$$

= $\left(\left(\sum_{j=1}^{l} p_{ij} N^{j}\right) A_{11}^{i} + A_{21}^{i}\right) z_{t}$ (A-5)

$$x_t = -\left(\tilde{N}^i A_{12}^i + A_{22}^i\right)^{-1} \left(\tilde{N}^i A_{11}^i + A_{21}^i\right) z_t$$

= $-N^i z_t$

where $\tilde{N}^i = \sum_{j=1}^l p_{ij} N^j$. We can develop an iteration based on this as:

$$\begin{split} \tilde{N}_{k+1}^{1} &= \sum_{i=1}^{l} p_{1i} N_{k+1}^{i} \\ N_{k}^{1} &= \left(\tilde{N}_{k+1}^{1} A_{12}^{1} + A_{22}^{1} \right)^{-1} \left(\tilde{N}_{k+1}^{1} A_{11}^{1} + A_{21}^{1} \right) \\ \tilde{N}_{k+1}^{2} &= \sum_{i=1}^{l} p_{2i} N_{k+1}^{i} \\ N_{k}^{2} &= \left(\tilde{N}_{k+1}^{2} A_{12}^{2} + A_{22}^{2} \right)^{-1} \left(\tilde{N}_{k+1}^{2} A_{11}^{2} + A_{21}^{2} \right) \\ &\vdots \\ \tilde{N}_{k+1}^{l} &= \sum_{i=1}^{l} p_{li} N_{k+1}^{i} \\ N_{k}^{l} &= \left(\tilde{N}_{k+1}^{l} A_{12}^{l} + A_{22}^{l} \right)^{-1} \left(\tilde{N}_{k+1}^{l} A_{11}^{l} + A_{21}^{l} \right) \end{split}$$

which continues until convergence. Thus in equilibrium for the i^{th} regime we get:

$$-\left(\sum_{j=1}^{l} p_{ij} N^{j}\right) \left(A_{11}^{i} - A_{12}^{i} N^{i}\right) = \left(A_{21}^{i} - A_{22}^{i} N^{i}\right)$$
(A-6)

as the solution to the i^{th} linked Riccati-type equation.⁽¹¹⁾

A number of remarks should be made. First, in common with Oudiz and Sachs (1985) we assume that $\left(\tilde{N}_{k+1}^{i}A_{12}^{i}+A_{22}^{i}\right)$ is non-singular. This is almost always the case in our experience. Second, if the model is instead:

$$\begin{bmatrix} E_{11}^{i} & E_{12}^{i} \\ E_{21}^{i} & E_{22}^{i} \end{bmatrix} \begin{bmatrix} z_{t+1} \\ E \begin{bmatrix} x_{t+1} | I_t \end{bmatrix} \end{bmatrix} = \begin{bmatrix} A_{11}^{i} & A_{12}^{i} \\ A_{21}^{i} & A_{22}^{i} \end{bmatrix} \begin{bmatrix} z_t \\ x_t \end{bmatrix}$$
(A-7)

or:

⁽¹¹⁾ See Blake (2004) for a discussion of the types of Riccati equations used in rational expectations solutions.

we can develop an equivalent iteration assuming that E_{11}^i and A_{22}^i are non-singular. Indeed, the semi-structural form model can be written:

$$\begin{bmatrix} I & 0 \\ 0 & B^i \end{bmatrix} \begin{bmatrix} x_t \\ E \begin{bmatrix} x_{t+1} | I_t \end{bmatrix} = \begin{bmatrix} 0 & I \\ -A^i & I \end{bmatrix} \begin{bmatrix} x_{t-1} \\ x_t \end{bmatrix}$$
(A-8)

which conforms to those restrictions. Finally, if the regimes are all the same then the solution reduces down to:

$$-N(A_{11} - A_{12}N) = (A_{21} - A_{22}N)$$
(A-9)

which could be solved using the method of Blanchard and Kahn (1980) or iteratively as above.

A.2 Control

Let the control model in state space be:

$$\begin{bmatrix} z_{t+1} \\ E \begin{bmatrix} x_{t+1} | I_t \end{bmatrix} = \begin{bmatrix} A_{11}^i & A_{12}^i \\ A_{21}^i & A_{22}^i \end{bmatrix} \begin{bmatrix} z_t \\ x_t \end{bmatrix} + \begin{bmatrix} B_1^i \\ B_2^i \end{bmatrix} u_t$$
(A-10)

We can apply the solutions of the previous section to yield:

$$x_{t} = -\left(\tilde{N}^{i}A_{12}^{i} + A_{22}^{i}\right)^{-1}\left(\tilde{N}^{i}A_{11}^{i} + A_{21}^{i}\right)z_{t}$$

$$-\left(\tilde{N}^{i}A_{12}^{i} + A_{22}^{i}\right)^{-1}\left(\tilde{N}^{i}B_{1}^{i} + B_{2}^{i}\right)u_{t}$$

$$= -J^{i}z_{t} - K^{i}u_{t}$$
(A-11)

For a given feedback rule, say $u_t = -F^i z_t$, then:

$$x_t = -(J^i - K^i F^i) z_t$$

= $-N^i z_t$ (A-12)

Now consider the discounted quadratic objective function:

$$C_{t} = \frac{1}{2} \sum_{t=0}^{\infty} \beta^{t} \left(z_{t}' Q z_{t} + u_{t}' R u_{t} \right)$$
 (A-13)

More generally we would consider a cost function of the form:

$$C_t = s'_t \tilde{Q} s_t + 2u'_t \tilde{U} s_t + u'_t \tilde{R} u_t$$
(A-14)

where $s_t = \begin{bmatrix} z_t \\ x_t \end{bmatrix}$ and we assign costs to the jump variables and covariances. We use (A-13) to reduce the amount of algebra without changing the essential message. Algebra for the complete cost case is available on request. (A-13) is minimised subject to (A-10) and a time-consistency restriction. We next sketch a solution in the standard case and then for the Markov-switching case.

A.2.1 Standard time-consistent policies

The 'standard' Oudiz and Sachs (1985) dynamic programming solution is obtained from the following. Write the value function as:

$$V_t = \frac{1}{2} z'_t S_t z_t = \min_{u_t} \frac{1}{2} \left(z'_t Q z_t + u'_t R u_t \right) + \frac{\beta}{2} z'_{t+1} S_{t+1} z_{t+1}$$
(A-15)

Note that the first line of the model is:

$$z_{t+1} = A_{11}z_t + A_{12}x_t + B_1u_t$$
 (A-16)

which we substitute in as the constraint. We can obtain the following derivatives:

$$\frac{\partial V_t}{\partial u_t} = \tilde{R} u_t + \beta B_1' S_{t+1} Z_{t+1}$$
(A-17)

$$\frac{\partial V_t}{\partial x_t} = \beta A'_{12} S_{t+1} Z_{t+1}$$

$$\frac{\partial V_t}{\partial x_t}$$
(A-18)

$$\frac{\partial x_t}{\partial u_t} = -K \tag{A-19}$$

with the last obtained from (A-11), our time-consistency restriction. This reflects intraperiod leadership with respect to private agents, so can be seen as reflecting Stackelberg behaviour. Using (A-11) we can also write (A-16) as:

$$z_{t+1} = (A_{11} - A_{12}J)z_t + (B_1 - A_{12}K)u_t$$
(A-20)

We can use (A-17)–(A-19) and (A-20) to obtain the first-order condition:

$$\frac{\partial V_t}{\partial u_t} + \frac{\partial V_t}{\partial x_t} \frac{\partial x_t}{\partial u_t} = \left(R + \beta (B'_1 - K'A'_{12})S_{t+1}(B_1 - A_{12}K) \right) u_t
+ \beta (B'_1 - K'A'_{12})S_{t+1}(A_{11} - A_{12}J)z_t
= 0
\Rightarrow u_t = -\beta \left(R + \beta (B'_1 - K'A'_{12})S_{t+1}(B_1 - A_{12}K) \right)^{-1}
\times \left((B'_1 - K'A'_{12})S_{t+1}(A_{11} - A_{12}J) \right) z_t
= -F_S z_t$$
(A-21)

with the subscript emphasising the Stackelberg equilibrium. The value function can be written:

$$z'_{t}S_{t}z_{t} = z'_{t} \left(Q + F'_{S}RF_{S} + \beta(A'_{11} - J'A'_{12} - F'_{S}(B'_{1} - K'A'_{12}) \right)$$

× S_{t+1}(A₁₁ - A₁₂J - (B₁ - A₁₂K)F_S)) z_t

implying:

$$S_t = Q + F'_S R F_S + \beta (A'_{11} - N' A'_{12} - F'_S B'_1) S_{t+1} (A_{11} - A_{12} N - B_1 F_S)$$
(A-22)
where $N = J - K F_S$.

Note we could assume that $\partial x_t / \partial u_t = 0$, the Nash assumption, and instead obtain:

$$\frac{\partial V_t}{\partial u_t} = (R + \beta B_1' S_{t+1} (B_1 - A_{12} K)) u_t
+ \beta B_1' S_{t+1} (A_{11} - A_{12} J) z_t = 0$$

$$\Rightarrow u_t = -\beta (R + \beta B_1' S_{t+1} (B_1 - A_{12} K))^{-1}
\times (B_1' S_{t+1} (A_{11} - A_{12} J)) z_t
= -F_N z_t$$
(A-23)

with associated Riccati equation:

$$S_t = Q + F'_N R F_N + \beta (A'_{11} - N'A'_{12} - F'_N B'_1) S_{t+1} (A_{11} - A_{12}N - B_1 F_N)$$

with $N = J - K F_N$ now. This gives us a second time-consistent equilibrium to investigate.

A.2.2 Markov-switching models

We now turn to the case with random matrices. We modify the value function for the i^{th} regime to:

$$V_t^i = \min_{u_t} \frac{1}{2} \left(z_t' Q z_t + u_t' R u_t \right) + \beta E_t \hat{V}_{t+1}^i$$
 (A-24)

where we need to make some assumption about \hat{V}_{t+1}^{i} . In common with what went before we will weight the forward value function by the probability that it comes to pass. However, the assumed information set will determine the exact form.

In either case the required modification is very simple, and it is easy to see that one possibility is to replace the last term with the probability weighted values of the alternative future value functions to give:

$$\frac{1}{2}z'_{t}S^{i}_{t}z_{t} = \min_{u_{t}} \frac{1}{2} \left(z'_{t}Qz_{t} + u'_{t}Ru_{t} \right) + \frac{\beta}{2} z^{i\prime}_{t+1} \tilde{S}^{i}_{t+1} z^{i}_{t+1}$$
(A-25)

where:

$$z_{t+1}^{i} = (A_{11}^{i} - A_{12}^{i}J^{i})z_{t} + (B_{1}^{i} - A_{12}^{i}K^{i})u_{t}$$

and $\tilde{X}^i = \sum_{j=1}^l p_{ij} X^j$ for any *X*, the same as the weight scheme we had before for the expectations generating mechanism. In so doing we are assuming that the policymaker identifies the regime that she currently faces but is uncertain about any future one. If uncertainty extended to the current regime, then the optimisation problem would be:

$$\frac{1}{2}z'_{t}S^{i}_{t}z_{t} = \min_{u_{t}}\frac{1}{2}\left(z'_{t}Qz_{t} + u'_{t}Ru_{t}\right) + \frac{\beta}{2}\tilde{z}'_{t+1}\tilde{S}^{i}_{t+1}\tilde{z}_{t+1}$$
(A-26)

where:

$$\tilde{z}_{t+1} = (\tilde{A}_{11}^i - \tilde{A}_{12}^i \tilde{J}) z_t + (\tilde{B}_1^i - \tilde{A}_{12}^i \tilde{K}) u_t$$

as policymakers would only know the previous policy regime, i, and the transition probabilities from that regime and so must 'average' the models to give the anticipated state.

What do all other agents expect? The equilibrium policy is one where agents' expectations of the future policy is consistent with the assumed probabilities. Thus the value of (A-12) calculated to determine expectations is (in equilibrium) consistent with the policy actually followed, although we can modify this by having differing perceived probabilities across the policymaker and other

agents. In fact, it is only across probabilities that we allow agents to differ in what they expect. Note that when this happens there is no intrinsic time inconsistency, as we discuss above, but rather this may lead to an inferior (or possibly superior) outcome. One of the advantages to the semi-structural form of the main text is that this is much more easily seen due to the fixed-point nature of the solution.

Given expectations we need to determine that policy. In the first case the first-order condition yields the Stackelberg solution:

$$\frac{\partial V_{t}^{i}}{\partial u_{t}} + \frac{\partial V_{t}^{i}}{\partial x_{t}} \frac{\partial x_{t}}{\partial u_{t}} = \left(R + \beta (B_{1}^{i\prime} - K^{i\prime} A_{12}^{i\prime}) \tilde{S}_{t+1}^{i} (B_{1}^{i} - A_{12}^{i} K^{i}) \right) u_{t} \\ + \beta (B_{1}^{i\prime} - K^{i\prime} A_{12}^{i\prime}) \tilde{S}_{t+1}^{i} (A_{11}^{i} - A_{12}^{i} J^{i}) z_{t} = 0 \\ \Rightarrow u_{t} = -\beta \left(R + \beta (B_{1}^{i\prime} - K^{i\prime} A_{12}^{i\prime}) \tilde{S}_{t+1}^{i} (B_{1}^{i} - A_{12}^{i} K^{i}) \right)^{-1} \\ \times \left((B_{1}^{i\prime} - K^{i\prime} A_{12}^{i\prime}) \tilde{S}_{t+1}^{i} (A_{11}^{i} - A_{12}^{i} J^{i}) \right) z_{t} \\ = -F_{S}^{i} z_{t}$$

Substituting into the value function we have the following Ricatti-type equation for regime *i*:

$$S_t^i = Q + F_S^{i\prime} R F_S^i + \beta (A_{11}^{i\prime} - N^{i\prime} A_{12}^{i\prime} - F_S^{i\prime} B_1^{i\prime}) \tilde{S}_{t+1}^i (A_{11}^i - A_{12}^i N^i - B_1^i F_S^i)$$

where $N^i = J^i - K^i F_S^i$.

In the second case, we get the Stackelberg solution:

$$\begin{aligned} \frac{\partial V_{t}^{i}}{\partial u_{t}} + \frac{\partial V_{t}^{i}}{\partial x_{t}} \frac{\partial x_{t}}{\partial u_{t}} &= \left(R + \beta (\tilde{B}_{1}^{i\prime} - K^{i\prime} \tilde{A}_{12}^{i\prime}) \tilde{S}_{t+1}^{i} (\tilde{B}_{1}^{i} - \tilde{A}_{12}^{i} K^{i}) \right) u_{t} \\ &+ \beta (\tilde{B}_{1}^{i\prime} - K^{i\prime} \tilde{A}_{12}^{i\prime}) \tilde{S}_{t+1}^{i} (\tilde{A}_{11}^{i} - \tilde{A}_{12}^{i} J^{i}) z_{t} = 0 \\ \Rightarrow u_{t} &= -\beta \left(R + \beta (\tilde{B}_{1}^{i\prime} - K^{i\prime} \tilde{A}_{12}^{i\prime}) \tilde{S}_{t+1}^{i} (\tilde{B}_{1}^{i} - \tilde{A}_{12}^{i} K^{i}) \right)^{-1} \\ &\times \left((\tilde{B}_{1}^{i\prime} - K^{i\prime} \tilde{A}_{12}^{i\prime}) \tilde{S}_{t+1}^{i} (\tilde{A}_{11}^{i} - \tilde{A}_{12}^{i} J^{i}) \right) z_{t} \\ &= -F_{S}^{i} z_{t} \end{aligned}$$

with:

$$S_t^i = Q + F_S^{i\prime} R F_S^i + \beta (A_{11}^{i\prime} - N^{i\prime} A_{12}^{i\prime} - F_S^{i\prime} B_1^{i\prime}) \tilde{S}_{t+1}^i (A_{11}^i - A_{12}^i N^i - B_1^i F_S^i)$$

There is an open question as to which solution should be used. The Stackelberg case is almost always used (our semi-structural form admits no other). However, it implies a degree of leadership over the private sector, which we could interpret as commitment. This may be appropriate for some policymakers, but may be questionable for the monetary authority. It is an empirical question as to whether there is value to such commitments.

A.3 Iterative schemes

Consider the Stackelberg equilibrium with current-state information for every participant. A possible solution scheme is shown in Table A. We can develop Nash solutions by deleting the relevant part of the policy rules. The resulting modified algorithm is in Table B.

The 'no current information for the policymaker' solutions involve probability averaging the matrices A_{11} , A_{12} and B_1 in the recursions for *F* and *S*. The resulting algorithms are given in Tables C and D. Note that this involves different data sets for agents and policymakers, emphasised by the lack of the tilde over the system matrices in the equations determining *J* and *K*.

We need to note the termination rules that we should observe. In the tables we merely terminate when the period count reaches 0. We would normally terminate iteration before this if the matrices have converged to a steady state. In general, without the stochastic matrices, we would stop when $abs(max(N_{t+1} - N_t)) < \epsilon$ and $abs(max(S_{t+1} - S_t)) < \epsilon$ for some small ϵ . This does not work for the stochastic matrix case, as the future values are always probability weighted, so we need to store *N* and *S* between iterations separately.

Table A: FBS

$$\begin{split} S_{T}^{i} &= \bar{S}, N_{T}^{i} = \bar{N}, \text{ for } i = 1, ..., l. \\ \text{for } t &= T - 1, 0 \\ \text{ for } i &= 1, l \end{split}$$

$$\tilde{N}_{t+1}^{i} &= \sum_{j=1}^{l} p_{ij} N_{t+1}^{j} \\ \tilde{S}_{t+1}^{i} &= \sum_{j=1}^{l} p_{ij} S_{t+1}^{j} \\ J^{i} &= \left(\tilde{N}_{t+1}^{i} A_{12}^{i} + A_{22}^{i}\right)^{-1} \left(\tilde{N}_{t+1}^{i} A_{11}^{i} + A_{21}^{i}\right) \\ K^{i} &= \left(\tilde{N}_{t+1}^{i} A_{12}^{i} + A_{22}^{i}\right)^{-1} \left(\tilde{N}_{t+1}^{i} B_{1}^{i} + B_{2}^{i}\right) \\ F_{S}^{i} &= \beta \left(R + \beta (B_{1}^{i\prime} - K^{i\prime} A_{12}^{i\prime}) \tilde{S}_{t+1}^{i} (B_{1}^{i} - A_{12}^{i} K^{i})\right)^{-1} \\ &\times \left((B_{1}^{i\prime} - K^{i\prime} A_{12}^{i\prime}) \tilde{S}_{t+1}^{i} (A_{11}^{i} - A_{12}^{i} J^{i}) \right) \\ N_{t}^{i} &= J^{i} - K^{i} F_{S}^{i} \\ S_{t}^{i} &= Q + F_{S}^{i\prime} R F_{S}^{i} + \beta (A_{111}^{i\prime} - N_{t}^{i\prime} A_{12}^{i\prime} - F_{S}^{i\prime} B_{1}^{i\prime}) \\ &\times \tilde{S}_{t+1}^{i} (A_{11}^{i} - A_{12}^{i} N_{t}^{i} - B_{1}^{i} F_{S}^{i}) \\ \text{endfor} \end{split}$$

endfor

Table B: FBN

$$\begin{split} S_{T}^{i} &= \bar{S}, N_{T}^{i} = \bar{N}, \text{ for } i = 1, ..., l. \\ \text{for } t &= T - 1, 0 \\ \text{for } i &= 1, l \end{split}$$

$$\begin{split} \tilde{N}_{t+1}^{i} &= \sum_{j=1}^{l} p_{ij} N_{t+1}^{j} \\ \tilde{S}_{t+1}^{i} &= \sum_{j=1}^{l} p_{ij} S_{t+1}^{j} \\ J^{i} &= \left(\tilde{N}_{t+1}^{i} A_{12}^{i} + A_{22}^{i}\right)^{-1} \left(\tilde{N}_{t+1}^{i} A_{11}^{i} + A_{21}^{i}\right) \\ K^{i} &= \left(\tilde{N}_{t+1}^{i} A_{12}^{i} + A_{22}^{i}\right)^{-1} \left(\tilde{N}_{t+1}^{i} B_{1}^{i} + B_{2}^{i}\right) \\ F_{N}^{i} &= \beta \left(R + \beta B_{1}^{i'} \tilde{S}_{t+1}^{i} (B_{1}^{i} - A_{12}^{i} K^{i})\right)^{-1} B_{1}^{i'} \tilde{S}_{t+1}^{i} (A_{11}^{i} - A_{12}^{i} J^{i}) \\ N_{t}^{i} &= J^{i} - K^{i} F_{N}^{i} \\ S_{t}^{i} &= Q + F_{N}^{i'} R F_{N}^{i} + \beta (A_{11}^{i'} - N_{t}^{i'} A_{12}^{i'} - F_{N}^{i'} B_{1}^{i'}) \\ \times \tilde{S}_{t+1}^{i} (A_{11}^{i} - A_{12}^{i} N_{t}^{i} - B_{1}^{i} F_{N}^{i}) \end{split}$$

endfor endfor

Table C: FBS, policy information lag

$$\begin{split} S_{T}^{i} &= \bar{S}, N_{T}^{i} = \bar{N}, \tilde{A}_{11}^{i} = \sum_{j=1}^{l} p_{ij} A_{11}^{j}, \tilde{A}_{12}^{i} = \sum_{j=1}^{l} p_{ij} A_{12}^{j} \\ \text{and } \tilde{B}_{1}^{i} &= \sum_{j=1}^{l} p_{ij} B_{1}^{j} \text{ for } i = 1, ..., l. \\ \text{for } t &= T - 1, 0 \\ \text{for } i &= 1, l \end{split}$$
$$\tilde{N}_{t+1}^{i} &= \sum_{j=1}^{l} p_{ij} N_{t+1}^{j} \\ \tilde{S}_{t+1}^{i} &= \sum_{j=1}^{l} p_{ij} S_{t+1}^{j} \\ J^{i} &= \left(\tilde{N}_{t+1}^{i} A_{12}^{i} + A_{22}^{i} \right)^{-1} \left(\tilde{N}_{t+1}^{i} A_{11}^{i} + A_{21}^{i} \right) \\ K^{i} &= \left(\tilde{N}_{t+1}^{i} A_{12}^{i} + A_{22}^{i} \right)^{-1} \left(\tilde{N}_{t+1}^{i} B_{1}^{i} + B_{2}^{i} \right) \\ F_{S}^{i} &= \beta \left(R + \beta (\tilde{B}_{1}^{i\prime} - K^{i\prime} \tilde{A}_{12}^{i\prime}) \tilde{S}_{t+1}^{i} (\tilde{B}_{1}^{i} - \tilde{A}_{12}^{i} K^{i}) \right)^{-1} \\ &\times \left((\tilde{B}_{1}^{i\prime} - K^{i\prime} \tilde{A}_{12}^{i\prime}) \tilde{S}_{t+1}^{i} (\tilde{A}_{11}^{i} - \tilde{A}_{12}^{i} J^{i}) \right) \\ N_{t}^{i} &= J^{i} - K^{i} F_{S}^{i} \\ S_{t}^{i} &= Q + F_{S}^{i\prime} R F_{S}^{i} + \beta (\tilde{A}_{11}^{i\prime} - N_{t}^{i\prime} \tilde{A}_{12}^{i\prime} - F_{S}^{i\prime} \tilde{B}_{1}^{i\prime}) \\ &\times \tilde{S}_{t+1}^{i} (\tilde{A}_{11}^{i} - \tilde{A}_{12}^{i} N_{t}^{i} - \tilde{B}_{1}^{i} F_{S}^{i}) \end{aligned}$$

endfor endfor

Table D: FBN, policy information lag

$$\begin{split} S_{T}^{i} &= \bar{S}, N_{T}^{i} = \bar{N}, \tilde{A}_{11}^{i} = \sum_{j=1}^{l} p_{ij} A_{11}^{j}, \tilde{A}_{12}^{i} = \sum_{j=1}^{l} p_{ij} A_{12}^{j} \text{ and } \tilde{B}_{1}^{i} = \sum_{j=1}^{l} p_{ij} B_{1}^{j} \text{ for } i = 1, ..., l. \\ \text{for } t &= T - 1, 0 \\ \text{for } i &= 1, l \end{split}$$
$$\begin{split} \tilde{N}_{t+1}^{i} &= \sum_{j=1}^{l} p_{ij} N_{t+1}^{j} \\ \tilde{S}_{t+1}^{i} &= \sum_{j=1}^{l} p_{ij} S_{t+1}^{j} \\ J^{i} &= \left(\tilde{N}_{t+1}^{i} A_{12}^{i} + A_{22}^{i}\right)^{-1} \left(\tilde{N}_{t+1}^{i} A_{11}^{i} + A_{21}^{i}\right) \\ K^{i} &= \left(\tilde{N}_{t+1}^{i} A_{12}^{i} + A_{22}^{i}\right)^{-1} \left(\tilde{N}_{t+1}^{i} B_{1}^{i} + B_{2}^{i}\right) \\ F_{S}^{i} &= \beta \left(R + \beta \tilde{B}_{1}^{i'} \tilde{S}_{t+1}^{i} (\tilde{B}_{1}^{i} - \tilde{A}_{12}^{i} K^{i})\right)^{-1} \tilde{B}_{1}^{i'} \tilde{S}_{t+1}^{i} (\tilde{A}_{11}^{i} - \tilde{A}_{12}^{i} J^{i}) \\ N_{t}^{i} &= J^{i} - K^{i} F_{S}^{i} \\ S_{t}^{i} &= Q + F_{S}^{i'} RF_{S}^{i} + \beta (\tilde{A}_{11}^{i'} - N_{t}^{i'} \tilde{A}_{12}^{i'} - F_{S}^{i'} \tilde{B}_{1}^{i'}) \\ \times \tilde{S}_{t+1}^{i} (\tilde{A}_{11}^{i} - \tilde{A}_{12}^{i} N_{t}^{i} - \tilde{B}_{1}^{i} F_{S}^{i}) \end{split}$$

endfor endfor

Appendix B: Commitment

B.1 Commitment to an (arbitrary) optimised policy rule

Suppose the policymaker can commit to a policy rule of the form:

$$u_t = -F_i x_t \tag{B-1}$$

where $i = s_t$ indicates the regime at time t (i = 1, ..., N). This rule can encompass fixed-coefficient rules (ie $F_i = F, \forall i$), regime-switching rules or rules with escape clauses, for example. Zero restrictions can be imposed on F_i (i = 1, ..., N) such that the control responds only to a subset of the state variables.⁽¹²⁾

We want to find the coefficients F_i (i = 1, ..., N) which minimise the intertemporal quadratic loss:

$$\sum_{t=0}^{\infty} \beta^t \left(x_t' R x_t + u_t' Q u_t \right)$$

subject to any constraints on F_i . The first step consists in augmenting the rational expectations model (1) with the policy rule (B-1). The augmented model can be solved using Algorithm 1 in the main text, ⁽¹³⁾ thereby producing the equilibrium law of motion:

$$z_t = G_j z_{t-1} + H_j \varepsilon_t$$

or

$$\begin{pmatrix} x_t \\ u_t \end{pmatrix} = \begin{pmatrix} G_{xx,j} & G_{xu,j} \\ G_{ux,j} & G_{uu,j} \end{pmatrix} \begin{pmatrix} x_{t-1} \\ u_{t-1} \end{pmatrix} + \begin{pmatrix} H_{x,j} \\ H_{u,j} \end{pmatrix} \varepsilon_t$$

To evaluate the policy rule we can eg take the upper part of the above expression and substitute out

⁽¹²⁾ We could also consider rules in which the instrument responds to expectations of future variables. We will not deal explicitly with this latter case here, as it is straightforward. Different timing of uncertainty can also be considered but we do not deal with them here.

⁽¹³⁾ Alternatively, the state-space version of the same algorithm can be used, which can be found in Appendix A.

$$x_{t} = G_{xx,j}x_{t-1} + G_{xu,j}u_{t-1} + H_{x,j}\varepsilon_{t}$$
$$= (G_{xx,j}x_{t-1} - G_{xu,j}F_{i})x_{t-1} + H_{x,j}\varepsilon_{t}$$
$$\equiv D_{ij}x_{t-1} + H_{x,j}\varepsilon_{t}$$

Note that $i = s_t$ and $j = s_{t-1}$. The value of the loss:

$$v(x_t, i) = x'_t V_i x_t + d_i$$
(B-2)

(i = 1, 2, ..., N) can now be computed by solving a system of interrelated Lyapunov equations (eg Zampolli (2006), Section 2.3):

$$V_{i} = R + F'_{i}QF_{i} + \beta \sum_{j=1}^{N} p_{ij}D'_{ij}V_{j}D_{ij}$$

(*i* = 1, 2, ..., *N*), where *d_i* is the *i*th entry in *d* = (*I_N* - *βP*)⁻¹*βP*Γ, Γ = [tr (*V_i*Σ_ε)]_{*i*=1,...,N}.

Having built a function that maps the feedback coefficients of the policy rule into a loss value we can employ an appropriate numerical optimiser to find the optimal value of the coefficients. Note that the objective function to be minimised can be chosen (depending on the application being considered) to be either the loss function given a particular initial regime *i*, (**B-2**), or the unconditional loss function obtained by averaging across initial regimes $\sum_{i=1}^{N} \bar{p}_i v(x_t, i)$, where \bar{p}_i indicates the unconditional probability of being in regime *i*.

B.2 Optimal policy under commitment

We sketch the commitment solution following the analysis of Backus and Driffill (1986). It turns out that the solution under commitment is much simpler than under discretion. Let the control model in state space be:

$$\begin{bmatrix} z_{t+1} \\ E\left[x_{t+1}|I_t\right] \end{bmatrix} = \begin{bmatrix} A_{11}^i & A_{12}^i \\ A_{21}^i & A_{22}^i \end{bmatrix} \begin{bmatrix} z_t \\ x_t \end{bmatrix} + \begin{bmatrix} B_1^i \\ B_2^i \end{bmatrix} u_t$$
(B-3)

where *i* indicates the regime in which the economy is at time *t*, ie $i = s_t$. We make the assumption that such a regime is observable. Let $y_t = \begin{bmatrix} z_t \\ x_t \end{bmatrix}$. Backus and Driffill (1986) begin by ignoring the

rational expectations structure, and set up a dynamic programming solution. Write the value function as:

$$v_t = \frac{1}{2} y'_t V_t y_t = \min_{u_t} \frac{1}{2} \left(y'_t R y_t + u'_t Q u_t \right) + \frac{\beta}{2} y'_{t+1} V_{t+1} y_{t+1}$$
(B-4)

We obtain the following first-order conditions:

$$\frac{\partial v_t}{\partial u_t} = Qu_t + \beta B'_1 V_{t+1} y_{t+1} = 0$$

$$\frac{\partial v_t}{\partial y_t} = Ry_t + \beta A' V_{t+1} y_{t+1}$$
(B-5)
(B-6)

From (**B-5**) we find $u_t = -\beta (R + \beta B' V_{t+1}B)^{-1} B' A y_t = -F_{t+1} y_t$. For given policy rule F_{t+1} the value function can be written:

$$y'_{t}V_{t}y_{t} = y'_{t}\left(R + F'_{t+1}QF_{t+1} + \beta(A' - F'_{t+1}B')V_{t+1}(A - BF_{t+1})\right)y_{t}$$
(B-7)

implying in steady state:

$$V = R + F'QF + \beta(A' - F'B')V(A - BF)$$
 (B-8)

Backus and Driffill (1986) point out that given the form of the value function, and that x_0 is not predetermined, the optimal policy requires that:

$$\frac{\partial v_0}{\partial x_0} = V_{22}x_0 + V_{21}z_0 = 0 = \mu_0^x$$
(B-9)

so that it must be $x_0 = -V_{22}^{-1}V_{21}z_0$. In every subsequent period $V_{22}x_t + V_{21}z_t = \mu_t^x$ holds, with μ^x the shadow price of the constraint associated with the free variables. If we define a matrix $T = \begin{bmatrix} I & 0 \\ V_{21} & V_{22} \end{bmatrix}$, then we can implement the policy rule incorporating (**B-9**) as $u_t = -FT^{-1}\begin{bmatrix} z_t \\ \mu_t^x \end{bmatrix}$. It is easy to show that given *V* we can simulate the model under commitment using:

$$\begin{bmatrix} z_t \\ \mu_t^x \end{bmatrix} = T(A - BF)T^{-1} \begin{bmatrix} z_{t-1} \\ \mu_{t-1}^x \end{bmatrix}$$
(B-10)

We now turn to the case with random matrices. We modify the value function for the i^{th} regime to:

$$v_t^i = \min_{u_t} \frac{1}{2} \left(y_t' R y_t + u_t' Q u_t \right) + \beta E_t \hat{v}_{t+1}^i$$
(B-11)

where we make our usual assumptions about \hat{v}_{t+1}^i and weight the forward value function by the probability that it comes to pass. Although we have to keep track of the shadow prices to

implement the policy in the different regimes, all the information about the saddlepath system is captured in the matrix V^i for each regime. As with the discretionary case, the optimisation problem is (in steady state):

$$\frac{1}{2}y'_{t}V^{i}y_{t} = \min_{u_{t}}\frac{1}{2}\left(y'_{t}Ry_{t} + u'_{t}Qu_{t}\right) + \frac{\beta}{2}y'_{t+1}\hat{V}^{i}y_{t+1}$$
(B-12)

(i = 1, 2, ..., N), with $\hat{V}^i \equiv \sum_{j=1}^N p_{ij} V^j$ (we have the complete state instead of just the predetermined variables).⁽¹⁴⁾ For any given regime we now have $x_t = -(V_{22}^i)^{-1}V_{21}^i z_t$ and we simulate the model using:

$$\begin{bmatrix} z_t \\ \mu_t^x \end{bmatrix} = T^i (A^j - B^j F^j) (T^j)^{-1} \begin{bmatrix} z_{t-1} \\ \mu_{t-1}^x \end{bmatrix}$$
(B-13)

where T now depends on the regime, and in particular $i = s_t$ and $j = s_{t-1}$.⁽¹⁵⁾

Different timing of uncertainty can be handled. For example, if the stochastic matrices *A* and *B* in **(B-3)** depend on s_{t+1} instead of (observable) regime s_t , then one would need to solve the set of Bellman equations (**B-12**) with the second term on the right-hand side replaced by $\frac{\beta}{2} \sum_{j=1}^{N} p_{ij} \left(A^j y_t + B^j u_t\right)' V^j \left(A^j y_t + B^j u_t\right).$ The algorithm described in Section 3.1 can then be used. ⁽¹⁶⁾ We simulate the model using:

$$\begin{bmatrix} z_t \\ \mu_t^x \end{bmatrix} = T^i (A^i - B^i F^j) (T^j)^{-1} \begin{bmatrix} z_{t-1} \\ \mu_{t-1}^x \end{bmatrix}$$

where $i = s_t$ and $j = s_{t-1}$.

Other simple algorithms can be applied to find the commitment solution. For instance, the Lagrange method can be used to derive the first-order conditions of the optimisation problem. The resulting system can then be solved eg using the method of undetermined coefficients in Section 2 or in Appendix A.⁽¹⁷⁾

⁽¹⁴⁾ The algorithm for solving (**B-12**) is slightly different from the one presented in Section 3.1, as it is now only necessary to average across V^i .

⁽¹⁵⁾ Further details on the solution are available from the authors.

⁽¹⁶⁾ If A_{11} , A_{12} and B_1 are conditioned on regime s_{t+1} while A_{21} , A_{22} and B_2 are conditioned on regime s_t , the dynamic programming solution can be computed with a simple modification of the algorithm in Section 3.1. In the simulation we also need to take into account the different timing of uncertainty.

⁽¹⁷⁾ The details are not provided here but are available.

Appendix C: Model in semi-structural form

The model can be written:

 x_t

$$Hx_t = Ax_{t-1} + Bu_{t-1} + DE_t[x_{t+1}|I_t] + C\varepsilon_t$$

where the x, u and ε vectors are defined as:

	\mathcal{M}_{l}				
1	\mathcal{Y}_t				
2	π_t				
3	\overline{S}_t				
4	q_t		u_t		\mathcal{E}_t
5	$\hat{E}_t \bar{s}_{t+1}$ or $\hat{E}_t s_{t+1}$	1	D	1	2
6	$s^a_{t+1,t}$	1	R_t	1	e_{vt}
7	v_t			2	e_{ut}
8	u_t				e_{kt}
9	k_t			4	e_{zt}
10	$ar{q}_t$				
11	\bar{q}_{t-1}				
12	q_{t-1}				
13	q_{t-2}				
14	R_{t-1}				
15	R_{t-2}				
16	С				
17	\mathcal{Z}_t				
18	b_t				
19	S _t				

The parameters, similar to Batini and Nelson (2000) and Leitemo and Söderström (2004), were set as $\phi = 0.9$, $\theta = 0.7$, $\sigma = 0.2$, $\delta = 0.05$, $\alpha = 0.8$, $\phi_y = 0.1$, $\phi_q = 0.025$, $\psi = 1$ (full rationality unless stated otherwise; in examining learning we set the updating parameter to $\xi = 0.1$), $\rho_v = 0$, $\rho_u = 0$ and $\rho_k = 0.753$ consistent with a small open economy. The shock variances were set as

$$\sigma_v = 1\%$$
, $\sigma_u = 0.5\%$, and $\sigma_k = 0.92\%$.

Finally, the policymaker's preferences were set (in the main case) to be $\beta = 1$, $\lambda_y = 1$, $\lambda_{\pi} = 2$ and $\lambda_{\Delta R} = 0.1$.

C.1 Loss function

Period function:

$$x_t'Rx_t + u_t'Qu_t + 2x_t'Wu_t$$

$$R = \begin{bmatrix} \lambda_{y} & 0 & 0 & \cdots & 0 \\ 0 & \lambda_{\pi} & 0 & \cdots & 0 \\ 0 & 0 & 0 & \cdots & 0 \\ \vdots & \vdots & \vdots & \ddots & \vdots \\ 0 & 0 & 0 & \cdots & 0 \end{bmatrix},$$
$$Q = [\lambda_{\Delta R}],$$
$$W = \begin{bmatrix} 0 \\ \vdots \\ 0 \\ -\lambda_{\Delta R} \\ 0 \end{bmatrix}$$

This implies that $2x'_t W u_t = 2 (-R_{t-1}\lambda_{\Delta R}) R_t = -2\lambda_{\Delta R}R_t R_{t-1}$.

References

Aoki, M (1967), Optimization of stochastic systems, New York: Academic Press.

Backus, D and Driffill, J (1986), 'The consistency of optimal policy in stochastic rational expectations models', *CEPR Discussion Paper no. 124*.

Başar, T and Olsder, G J (1999), *Dynamic noncooperative game theory*, Second edition, Vol. 23 of *Classics in applied mathematics*, Philadelphia: SIAM.

Batini, **N** and **Nelson**, **E** (2000), 'When the bubble bursts: monetary policy rules and foreign exchange market behavior', available at http://research.stlouisfed.org/econ/nelson/bubble.pdf.

Blair,W and Sworder, D (1975), 'Continuous-time regulation of a class of econometric models', *IEEE Transactions on Systems Man and Cybernetics*, Vol. 5.

Blake, A P (2004), 'Analytic derivative in linear rational expectations models', *Computational Economics*, Vol. 24, No. 1, pages 77–96.

Blanchard, O and Kahn, C (1980), 'The solution of linear difference models under rational expectations', *Econometrica*, Vol. 48, pages 1,305–311.

Costa, O L V, Fragoso, M D and Marques, R P (2005), *Discrete-time markov jump linear* systems, Springer, London.

Dennis, R (2001), 'Optimal policy in rational-expectations models: new solution algorithms', Federal Reserve Bank of San Francisco, *Working Papers in Applied Economic Theory No. 2001-09*.

Dennis, R and Söderström, U (2002), 'How important is precommitment for monetary policy?', Sveriges Riksbank, *Working paper*.

do Val, J B R and Başar, T (**1999**), 'Receding horizon control of jump linear systems and a macroeconomic policy problem', *Journal of Economic Dynamics and Control*, Vol. 23, pages 1,099-131.

Fershtman, C (1989), 'Fixed rules and decision rules: time consistency and subgame perfection', *Economics Letters*, Vol. 30, No. 3, pages 191–94.

Hamilton, J D (1994), Time series analysis, Princeton University Press.

Kendrick, D A (2002), Stochastic control for economic models, Second edition.

Kozicki, S (2004), 'How do data revisions affect the evaluation and conduct of monetary policy?', *Federal Reserve Bank of Kansas City Economic Review*, Vol. 89, No. 1, pages 5–38.

Leitemo, K and Söderström, U (2004), 'Simple monetary policy rules and exchange rate uncertainty', *Journal of International Money and Finance*, Vol. 24, No. 3, pages 481–507.

Ljungqvist, L and Sargent, T J (2000), Recursive macroeconomic theory, The MIT Press.

Marcet, A and Marimon, R (1998), 'Recursive contracts', Universitat Pompeu Fabre, Barcelona, *Working Paper*.

Morris, S and Shin, H S (2002), 'Social value of public information', *American Economic Review*, Vol. 92, pages 1,521–34.

Oudiz, G and Sachs, J (1985), 'International policy coordination in dynamic macroeconomic models', in Buiter, W H and Marston, R C (eds), *International economic policy coordination*, Cambridge University Press.

Planas, C and Rossi, A (2004), 'Can inflation data improve the real-time reliability of output gap estimates?', *Journal of Applied Econometrics*, Vol. 19, No. 1, pages 121–33.

Roberds, W (1987), 'Models of policy under stochastic replanning', *International Economic Review*, Vol. 28, No. 3, pages 731–55.

Rodriguez, A, Gonzalez-Garcia, J R and Gonzalez, F (2005), 'Uncertainty about the persistence of periods with large price shocks and the optimal reaction of the monetary authority', Banco de Mexico, unpublished.

Svensson, L E O and Williams, N (2005), 'Monetary policy with model uncertainty: distribution forecast targeting', manuscript, Princeton University.

Swanson, E T (2004), 'Signal extraction and non-certainty-equivalence in optimal monetary policy rules', *Macroeconomic Dynamics*, Vol. 8, No. 1, pages 27–50.

Zampolli, F (2006), 'Optimal monetary policy in a regime-switching economy: the response to abrupt shifts in exchange rate dynamics', *Bank of England Working Paper no.* 297.